

ANNUAL FINANCIAL REPORT 2020/21

Table of Contents

1.0	Preface	2
	1.1 Message from the Director of Resources	2
	1.2 Narrative Statement	5
2.0	Independent Auditor's Report to the Members of North Tyneside Council	23
3.0	Statements to the Accounts	29
	3.1 Statement of Responsibilities for the Statement of Accounts	29
	3.2 Comprehensive Income and Expenditure Statement for the year ended 31 March 2021	30
	3.3 Movement in Reserves Statement for the year ended 31 March 2021	32
	3.4 Balance Sheet as at 31 March 2021	34
	3.5 Cash Flow Statement for year ended 31 March 2021	36
4.0	Index to the Notes to the Financial Statements	37
	4.1 Explanatory Notes to the Core Financial Statements	39
5.0	Supplementary Financial Statements and Explanatory Notes	191
	5.1 Housing Revenue Account – Income & Expenditure Statement for year ended 31 March 2021	191
	5.2 Movement on the Housing Revenue Account Statement	192
	5.3 Explanatory Notes to the Housing Revenue Account	193
	5.4 Collection Fund Statement for year ended 31 March 2021	200
	5.5 Explanatory Notes to the Collection Fund	202
6.0	Glossary of Terms	206

1.0 Preface

1.1 Message from the Director of Resources

My role as the Director of Resources and Section 151 Officer for North Tyneside Council is to ensure that the Authority's financial affairs are properly administered, and its financial position remains stable and robust. This is essential to ensure that the Authority is able to provide quality services to all the residents of North Tyneside and to continue to take forward the development and regeneration of the Borough. Given the events of 2020/21, this role is even more vital and has been significantly more challenging.

The effects of the COVID-19 pandemic have been felt to varying degrees by every household, every business, every school, every public sector, and charitable organisation across the Borough. Many of North Tyneside's residents have suffered the devastating effects of illness, others have lost income or their livelihoods. Charities have lost the opportunity to raise funds and are therefore unable to continue their work to support those most in need of support in our society.

During 2020/21, the Authority has risen to the challenge and taken forward its leadership role and supported the Borough. The Authority has spent the majority of the year either under national lockdown or Tier 3 restrictions. The Authority had distributed almost £55.0m in grant funding to businesses throughout the Borough by 31 March 2021, of which over £27.0m related to Business Rates relief. The Authority awarded £1.6m of hardship relief to Council Tax Reduction recipients, managed almost £20.0m of other COVID specific grants as well as over £21.0m of general un-ringfenced grants.

The Authority has worked successfully with the voluntary sector and provided help and support to those vulnerable residents who had to shield. It introduced a wide range of initiatives to keep citizens safe as well as coordinating the testing and vaccination programmes across the Borough.

The Statement of Accounts give an overview of the Council's finances for 2020/21, a financial year that we have seen has been unprecedented. The authority continued to provide business as usual activities as well as COVID specific actions the financial aspects of which are reflected in the accounts However, despite all the disruption, I am pleased to report that we have maintained our financial position, which demonstrates once again the excellent standard of financial management and stewardship of the Authority's resources and will help to safeguard the authority against the continuing effects of the COVID-19 pandemic.

The Authority aims to prepare the Statement of Accounts to the highest standards and in accordance with the guidance for local authorities in the UK. The Statement of Accounts provides information so that members of the public, including electors and residents of North Tyneside, Council Members, partners, stakeholders, and other interested parties can have:

- A full and understandable explanation of the overarching financial position of the Authority and the outturn for 2020/21;
- Confidence that the public money with which the Authority has been entrusted has been used and accounted for in an appropriate manner; and
- Assurance that the financial position of the Authority is sound and secure.

The deadline for the preparation of the 2019/20 Accounts was extended due to the pandemic and it has again been revised for 2020/21. Recognising the multi-year impact of COVID, the deadline for the 2021/22 financial year has also been changed. The Ministry of Housing, Communities and Local Government (MHCLG) introduced the Accounts and Audit (Amendment) Regulations 2021, which changed the statutory audit deadlines for all local authorities. Therefore, the draft 2020/21 Accounts for Authorities like North Tyneside, must be issued by 31 July 2021 and the publication deadline for audited accounts has moved from 31 July to 30 September 2021.

The requirement for the public inspection period to include the first 10 working days of June has also been removed. Instead, the Authority must commence the public inspection period for its Statement of Accounts on or before the first working day of August 2021.

The Accounts have been submitted to the External Auditor on 5 July 2021 in accordance with internal timelines, and significantly ahead of the revised statutory deadline. The Authority will continue to follow best practice principles and submit the draft accounts to the Audit Committee to allow Members the opportunity to review them before they are asked to formally approve the Statement of Accounts. The review of the accounts is planned for the Audit Committee on 28 July 2021.

The Finance Team have risen to many challenges over the last 12 months, and I am proud to say that despite the impact of COVID the Team continues to provide a financial management service for the Authority giving financial advice and support on all major projects and initiatives in which the Authority is engaged. In addition to the preparation of the Statement of Accounts, a key task is financial

planning. Alongside budget preparation, performance management and reporting, the ability to look strategically beyond the current budget period is essential to supporting the Authority's financial resilience and long-term financial sustainability. Given the current uncertainty arising from the COVID-19 pandemic and the short-term nature of Government funding, it is more important than ever that the Authority has a thorough understanding of its financial outlook and are planning effectively for the future.

The Authority produces, on an annual basis, a Medium-Term Financial Strategy (MTFS) which helps to bring together all known factors affecting the Authority's financial position and its financial sustainability. The MTFS is as wide ranging as possible and includes estimates of future income and expenditure, anticipated pressures, and new developments. It allows the Finance Team to balance the financial implications of the Authority's Corporate Plan, service objectives and policies with the constraints in resources. This in turn forms the basis for decision making and the production of the revenue budget.

Work to revise the MTFS took place through most of 2020/21. The updated MTFS, along with the balanced 2021/22 budget were presented for approval at the Full Council meeting on 18 February 2021. The report advised Members of the key financial challenges and issues which will be faced by the Authority over the forecast period and set out the Mayor and Cabinets budget proposals for 2021/22 together with updated budget gap estimates for the period 2022/23 to 2024/25. Forecasting over the Medium-Term was significantly challenging for the Authority due to the current and ongoing impact of COVID. The Authority has produced a 4-year MTFP and this will be reviewed to include all known financial estimates. It is anticipated that

the Authority will once again be able to provide estimates over the next 4 years leading to 2025/26. This will have to include:

- how COVID will influence spending and income patterns in the future; and
- the impact of the anticipated Comprehensive Spending Review and the potentially significant changes to the Local Government funding regime, including Adult Social Care funding and the Business Rates system.

The Finance Team has worked to accelerated final accounts deadlines for many years, consistently delivering the Authority's Statement of Accounts to a high standard, as acknowledged by our External Auditor in previous years. This is only possible because of the hard work and dedication of the Finance staff. This year has been especially challenging, colleagues have worked from home for the majority of the year as a result of the continuing restrictions imposed by Central Government in response to the levels of COVID-19 experienced within North Tyneside.

The following Narrative Report is an important part of the accounts and provides information about North Tyneside, including the key issues affecting the Authority and its accounts. It also provides a summary of the financial position at 31 March 2021.

Janice Gillespie Director of Resources Date: 10 February 2022

1.2 Narrative Statement

Introduction

The purpose of the Annual Financial Report is to give members of the public, electors, those subject to locally levied taxes and charges, elected members, employees and other interested parties clear information about the Authority's finances. This will allow readers to:

- Understand the financial position of the Authority and the outturn position for 2020/21; and
- Have confidence in the Authority's stewardship of public money and that it has been used and accounted for in an appropriate manner.

This Statement of Accounts details the Authority's financial position for the financial year 1 April 2020 to 31 March 2021. It has been prepared in accordance with the 'Code of Practice on Local Authority Accounting in the United Kingdom' (the Code). The Code of Practice constitutes "proper accounting practice" under the terms of the Accounts and Audit Regulations 2015, the Local Government and Housing Act 1989 and, for audit, the Local Audit and Accountability Act 2014.

Governance

The Authority has approved and adopted a code of corporate governance, which is consistent with the principles of the CIPFA/SOLACE Delivering Good Governance in Local Government Framework. Further information is available in the Annual Governance Statement which will be reviewed by the

Audit Committee on 22 September 2021. The Statement explains how the Authority has complied with the Code and meets the requirements of the Accounts and Audit Regulations 2015.

The purpose of this Annual Financial Report is to provide a summary of the financial position of the Authority as at 31 March 2021 together with details of the non-financial performance of the Authority during 2020/21. The report enables readers to focus on the key elements of the Statement of Accounts. The report contains the following sections:

- About North Tyneside;
- Key Facts about North Tyneside Governance;
- Financial Performance of the Authority 2020/21;
- Non-Financial Performance of the Authority 2020/21;
- Significant Issues for 2021/22 and beyond; and
- Explanation of the key Financial Statements.


About North Tyneside

- North Tyneside Council is one of five local authorities in the Tyne and Wear conurbation and is closely connected to Northumberland placing the borough at the heart of a wider strategic area encompassing over 1.47 million people.
- The borough covers an area of approximately 6,026 square miles (2,326.5 square km) and 208,871 residents. The geographical position of North Tyneside means that it has a common boundary with Northumberland County Council and Newcastle City Council, and whilst the River Tyne presents a barrier, with South Tyneside Council.

- North Tyneside has a proud industrial heritage and was traditionally as for many parts of the North East, a centre of heavy industry with, for example, the Swan Hunter shipyard in Wallsend, and the export of coal. Today most of the heavy industry has ceased, but the borough has seen, through a strong approach to regeneration, a diverse economy develop comprising of traditional manufacturing and engineering industries as well as a mix of exciting new sectors including digital, health and life sciences and renewable energy. As an example, North Tyneside is home to two significant business parks with Cobalt Business Park being the UK's largest commercial office park.
- Regeneration both in terms of employment opportunities and physical redevelopment is recognised as being very important to the future of the borough. Significant investment continues to be made borough-wide to regenerate our town centres, transport infrastructure, community facilities, our coastline and build more affordable housing. Delivery of great housing, cultural and heritage are ongoing priorities of the current administration. There are 5,315 enterprises that operate within the borough, which has grown every year since 2011. This has been supported by the Council's award winning Business Factory which helps start-up businesses in the borough. Small and Medium Sized Enterprises with high growth potential are supported by the Business Factory's Aspire Programme.
- The COVID-19 pandemic has had a significant impact on the economy in North Tyneside, as with other authority areas across the UK. Unemployment rates have risen,

- with 24- year olds being disproportionately affected. Unemployment benefits for the working age population almost doubled to 6.3% in March 2021, compared to 3.8% in March 2020.
- There has also been a 90% increase in Universal Credit claimants and as of April 2021 there are 19,401 claimants in North Tyneside compared to 8,182 in September 2019. The number of those claiming Universal Credit increased sharply in April 2020 and has continued to rise gradually, with 12,100 employees in the borough being furloughed (up to February 2021). It is the borough's more deprived wards, such as Riverside, Chirton, Howdon and Wallsend that have experienced higher levels of unemployment benefits over the past 12 months.
- North Tyneside is one of the least deprived areas in the North East and deprivation has reduced compared to the rest of England, however some areas continue to experience persistently relatively high levels of deprivation. Just over 20% of these areas in North Tyneside are ranked as being in the most deprived 20% in England. These areas of deprivation are associated poorer health outcomes, lower participation, and attainment in education post 16 years old.
- The most recent annual residents survey from 2019 showed that overall, 4 in 5 residents believe North Tyneside to be a good place to live. Tynemouth has also been named as one of the best places to live in Britain. The reasons are linked to the quality of the local schools, the environment, low levels of crime and employment opportunities. The same residents survey showed that around half of residents are happy with the way the council runs things and feel the council acts on residents' concerns.

Positive Factors - Thriving in North Tyneside



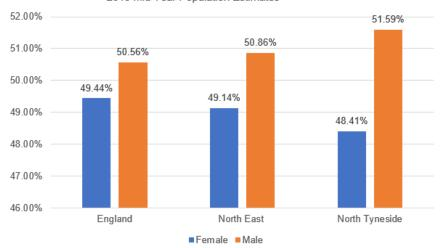
Population

North Tyneside's population currently stands at 207,913 residents, of which;

Working Age Groups	Female	Male	Total Population
0-15 (children)	18,161	19,432	37,593
16-64 (working age population)	65,749	62,468	128,217
64+ (Retired)	23,354	18,749	42,103
Total	107,264	100,649	207,913

The following graph shows population estimates as at June 2020 for North Tyneside, the North East and England by gender:

Population split by gender and area Source: Office for National Statistics 2019 Mid Year Population Estimates




Source: Office for National Statistics

Key Facts about North Tyneside Governance

North Tyneside Council is a multifunctional and complex organisation. Its policies are directed by the political leadership and implemented by the Senior Leadership Team (SLT) and officers of the Council.

Political structure in 2020/21

North Tyneside has 20 wards, and the Authority consists of 60 Councillors and an Elected Mayor. Following the local election in May 2019 the political make-up of the Authority was:



The Mayor has responsibility for the appointment of the Cabinet, allocations of portfolios and the delegation of Executive function. Cabinet Members are held to account by a system of scrutiny which is set out in the Constitution. Scrutiny of executive decisions for 2020/21, including the setting of the 2020/21 budget has been undertaken by either the Overview and Scrutiny Committee or the Budget Study Group.

Management Structure

Leading the implementation of the Council Plan Priorities is the organisational structure of the Council headed by the SLT, led by the Chief Executive, Paul Hanson.

During 2020/21 the Senior Leadership team comprised the Chief Executive, Director of Public Health and 7 Directors of Service. The Director of Resources attends SLT not only as a senior officer of the Authority but in her role as the Authority's Chief Finance Officer (the officer responsible under statute for the administration of the Authority's financial affairs).

The SLT works together to achieve the most effective services possible for the borough. It also ensures that North Tyneside plays a full part in national, regional and sub-regional activities.

Financial Performance of the Authority 2020/21

The Authority incurs both revenue and capital expenditure each year. Revenue expenditure is usually used to purchase goods and services that are consumed within one year; these are financed from Council Tax, Government Grants, and Non-Domestic Rates under the rates retention scheme and other income such as fees and charges. Capital expenditure is money spent on assets which have a useful life in excess of one year; these are financed by capital receipts, borrowing, and grants and contributions. The Authority has well established and robust financial management procedures in place to monitor budgets and mitigate any forecast over spending. Revenue and capital budget monitoring information is reported to Cabinet throughout the year.

Revenue Expenditure

The budget for 2020/21 was approved by full Council at its meeting of 20 February 2020. The net General Fund revenue budget was set at £161.361m including Efficiency Programme savings of £3.622m (£0.805m new to 2020/21 and £2.817m of prior year savings requiring a permanent solution in 2020/21). The following table summarises the financial position of the Authority as at 31 March 2021. Accounting adjustments relate mainly to capital accounting entries which are adjusted to enable a clearer understanding of each service's final position.

<u>Table 1 – Financial Position of Authority for year ended 31 March 2021</u>

•		-	
Se	P\ 1		•
.71	ıv	H.	

Chief Executive Office
Commissioning & Asset Management
Corporate Strategy
Environment, Housing & Leisure
Health, Education, Care & Safeguarding
Law & Governance
Regeneration & Economic Development
Resources
Central Items

Support Services
Transfers to/(from) specific reserves
Total Net Expenditure

Sub Total Services

Budget	Final Outturn	Variance	Accounting Adjustments	Adjusted Variance
£000s	£000s	£000s	£000s	£000s
(78)	(215)	(137)	0	137
7,623	7,102	(521)	1,916	2,437
738	434	(304)	0	304
43,439	42,651	(788)	2,002	2,790
71,604	78,320	6,716	70	(6,646)
133	303	170	0	(170)
1,437	5,270	3,833	(2,255)	(6,088)
3,046	2,955	(91)	(227)	(136)
13,406	40,228	26,822	(1,506)	(28,328)
141,348	177,048	35,700	0	(35,700)
20,013	20,013	0	0	0
0	(35,700)	(35,700)	0	35,700
161,361	161,361	0	0	0

Funded By:

Council Tax Receipts

Business Rates

Revenue Support Grant

Transfer from Collection Fund

Total Funding

Increase to Balances

Balances brought forward

Balances carried forward

Budget	Final	Variance
	Outturn	
£000s	£000s	£000s
(100,886)	(100,886)	0
(48,460)	(48,460)	0
(11,379)	(11,379)	0
(636)	(636)	0
(161,361)	(161,361)	0
0	(3,555)	(3,555)
(7,165)	(7,165)	0
(7,165)	(10,720)	(3,555)

The increase in balances above relates to school balances of £3.555m.

The final outturn figures shown in the above table include capital and other internal accounting adjustments. The adjusted variance column is explained in more detail within the Outturn Report which was taken to <u>Cabinet on 15 July 2021</u>.

Housing Revenue Account (HRA)

The overall position on the HRA improved marginally between January and March, with a £0.090m improvement in in-year balances reducing the overspend position to £0.213m over budget.

After taking into account the improved position on brought forward balances of £0.211m, the overall position on the HRA to be carried forward was £0.002m over budget. All areas of the budget were affected to a greater or lesser extent by the pandemic.

Rent and Service charge income projections overall were better than budget by £0.233m during the year. The majority of this is due to additional rental income £0.221m.

Management costs were £0.901m under budget, and this again was a significant improvement from January forecasts. There were a wide number of reasons as to why this occurred. Full details of the HRA position are set out in the Outturn Report which was taken to Cabinet on 15 July 2021.

Capital Expenditure

The initial 2020/21 Investment Plan Budget was £67.307m (£40.445m General Fund and £26.862m Housing). Further variations to the Plan and reprogramming were agreed by Cabinet during the year as part of the Financial Monitoring process to give an approved Plan at the year-end of £61.370m (£39.053m General Fund and £22.317m Housing). The table below summarises these changes.

Investment Plan approved by Council 3 Feb 2020
Reprogramming from 2019/20
Reprogramming to 2021/22 and future years
Other variations (net)
Revised Investment Plan

£000s
67.307
6.751
(19.642)
6.954
61.370
011010

Actual capital expenditure in 2020/21 totalled £53.830m (£59.080m in 2019/20), comprising General Fund expenditure of £33.468m and £20.362m on Housing schemes.

Not all of the expenditure relates to the creation or improvement of fixed assets for the Authority. £13.078m relates to spend on other items, including £1.508m for share capital, £1.125m on loans, £1.141m spent on Disabled Facilities Grants, £2.906m on Trust schools, £2.295m Homes and Communities Agency joint venture agreement and £2.725m Nexus (Tanners Bank).

The following table compares the actual capital expenditure with the revised budget for the year.

Revised	Actual	Variation
Capital	Capital	from budget
Budget	Expenditure	over/(under)
2020/21	2020/21	
£000s	£000s	£000s
39.053	33.468	(5.585)
22.317	20.362	(1.955)
61.370	53.830	(7.540)

General Fund Housing **Total**

Main projects completed during 2020/21

Centre for Innovation (CFI) phase 2 completed at the former Swan Hunter site Northern Promenade phase 2 Highways improvement works Various works to housing stock ICT refresh Improvement works to the schools estate

Projects Underway

Refurbishment works at the Centre for Innovation **Investment in North Tyneside Trading** Company - delivering homes Operational Depot Accommodation review Building new HRA affordable homes Streetlighting LED retrofit phase 2

Borrowing Facilities

Section 3 of the Local Government Act 2003 requires the Authority to determine its own affordable borrowing requirement necessary to fund capital expenditure. The key objectives of the Prudential Code are to ensure that capital investment plans are affordable, prudent, and sustainable and that treasury management decisions are taken in accordance with good professional practice.

The Authority set its Authorised Limit for external debt for 2020/21 at £1,230.000m (£1,250.000m 2019/20) and its Operational Boundary for external debt at £670.000m (£680.000m 2019/20). All transactions were carried out within the Authorised Limit boundaries during 2020/21. As shown in the Balance Sheet, the total liabilities for borrowing, finance lease balances (including Private Finance Initiative (PFI)) and other liabilities are £528.206m (£581.308m 2019/20).

Main points from Financial Statements

Comprehensive Income & Expenditure Statement

The Cost of Services line in the Comprehensive Income & Expenditure Statement represents the net expenditure incurred by the Authority in the direct provision of Services (page 30). The net expenditure of £144.917m (£139.464m 2019/20) is an increase of £5.453m on the previous year. The variations relate in the main to capital accounting adjustments particularly within the Housing Revenue Account and pension accounting adjustments.

In terms of income, Taxation and Non-specific Grant Income, there has been an increase in income of £34.119m from £184.640m in 2019/20 to £218.759m in 2020/21. This mainly relates to capital grants and contributions and funding from central government for COVID-19 costs.

The Group position shows North Tyneside Trading Company net expenditure of (£0.090m) compared to (£1.361m) in 2019/20 (page 31). In the main the variation of (£1.271m) relates to dividend recognition and an increase in running costs.

Balance Sheet

The Balance Sheet is set out on pages 34 to 35. Overall, the Authority has net assets of £94.187m which is a decrease of £34.746m from the 2019/20 figure of £128.933m. The following paragraphs provide additional detail in relation to this decrease.

Current Liabilities are (£97.966m) in 2020/21 compared to (£128.616m) in 2019/20. The decrease of £30.650m relates to a reduction in short term borrowing of (£44.351m) which reflects the reduction in the level of temporary debt held by the Authority (moved to long term debt) and a reduction in PWLB loans. In addition, creditors have increased by £10.372m

Long Term Liabilities have increased by £80.675m to (£1.078.541m) in 2020/21. In the main this is due to an increase in the Pension Liability of £92.430m together with a decrease in long term borrowing of £5.000m and finance leases of £4.548m.

Overall Useable Reserves have seen an increase of £53.673m and stand at (£155.323m), (Note 31 provides more details on these reserves), and Unuseable Reserves have decreased by (£88.419m) (Note 33 provides more details on these reserves).

Non-Financial Performance of the Authority

The Our North Tyneside Plan (Council Plan) continues to set out the overall vision and policy context for the Authority.

The COVID-19 Pandemic has had a significant impact on residents and the economy, particularly during periods of lockdown and local restrictions. The Our North Tyneside Plan

priorities formed the basis of the Framework for COVID-19 Recovery in North Tyneside.

The number of residents claiming unemployment benefits increased in 2020/21, largely attributable to the pandemic. In May 2021, 5.9% residents aged 16-64 claimed unemployment benefits, an increase compared to 3.6%. Figures are in line with national and regional percentages.

At the end of April 2021, there were 9,000 employments on furlough, mostly in the accommodation and food services and wholesale and retail. This is an improvement following lockdown easing, compared to 26,600 employments on furlough in June 2020.

The number of residents claiming universal credit doubled, from 10,290 in January 2020 to 19,310 in May 2021. Some of the increase is due to the widening of eligibility, but there was a sharp increase in the number of claimants during the start of the first lockdown in March/April 2020.

In March 2020, the Authority set up a Local Support Hub to support residents identified by the NHS and general practitioners as clinically extremely vulnerable and a high risk of serious complications from Covid-19. There were 10,000 residents initially, which has since increased to 14,700. The Local Support Hub, in partnership with VODA has provided regular support with shopping, prescriptions and welfare calls to 2,000 clinical extremely vulnerable residents advised to stay at home.

The Prevent and Protect Team provided enhanced support to care homes, as a high risk setting as part of the council's Outbreak Control Management Plan, including embedding of IPC measures (hands and respiratory hygiene, use of PPE), risk assessments and quality assurance. Regular testing for staff and residents was carried out. Mutual aid and workforce capacity was supported and the restriction of care home staff moving between care homes was implemented.

In June 2020, Cabinet agreed the priorities and initiatives funded by the Poverty Intervention Fund to support key groups impacted by poverty; children, older people, and families with children. Initiatives include-

- Poverty proofing the school day
- Benefits take-up campaign and support
- School appropriate clothing
- Holiday food

72% of pupils reach a Good Level of Development at Foundation Stage, which is in line with the North East.

In North Tyneside, 8 in 10 young people attend a school that is ranked as Good or Outstanding.

In March 2020, Ofsted judged Children's Social Care as Outstanding overall.

Since the introduction of the Homeless Reduction Act in 2018, there has been a significant improvement in the number of residents becoming homeless, as the act placed a greater focus on prevention and triage work in order to prevent an individual becoming homeless. During 2020/21 4% of people who

presented as homeless were accepted as priority homeless due to the preventative work being carried out. During the pandemic all rough sleepers have been placed in emergency accommodation throughout and during the winter months a Severe Weather Emergency Protocol (SWEP) was initiated.

Feedback from our Residents' Survey shows around 8 in 10 residents are satisfied with where they live. A key driver in local satisfaction is value for money, the local environment and feeling safe during the day.

North Tyneside is one of the safest areas of the country to live, work and visit with comparatively low levels of crime. For the majority of residents Environmental Crime and Anti-Social Behaviour is not an issue, however the perception of feeling safe after dark is lower in some areas of the borough. The Authority continues to work in partnership with key services represented on the Safer North Tyneside Partnership, which is vital to our commitment to address community and public safety, crime and disorder and environmental crime issues. In October 2020, Cabinet agreed the new Environmental Crime and Anti-Social Behaviour Policy, which provides a consistent approach and framework to tackle ASB and environmental crime. The policy ensures that any enforcement action is clear, concise, proportionate, consistent and targeted to ensure a responsive, effective and value-added service.

At the end of 2020/21 the Authority's carbon footprint had decreased by 49% since the baseline year of 2010/11. In July 2019 Council declared a Climate Emergency, setting a target to reduce the carbon footprint of the Authority and the Borough by 50% by 2023 and to become carbon neutral by 2050.

More and better homes have been delivered across North Tyneside. We have already built 1,650 new affordable homes and at the start of 2021 Cabinet committed to increasing the affordable homes target to 5,000 homes. A quarter of residents are very satisfied with the choice of housing now available to them.

All the council housing stock continues to meet the Decent Homes Standard and 99% of homes are occupied, including the North Tyneside Living Schemes.

Under the Authority's 15 year regeneration plan "Ambition for North Tyneside" plan some highlights include:-

- Completion of the sale of the former Swan Hunter site, bring it back into beneficial economic use.
- Successful opening of the Centre for Innovation, attracting businesses and a range of companies related to offshore/energy sectors
- the restoration of Grade 2 listed Georgian terrace on Northumberland Square
- North Shields Master Plan agreed by Cabinet in August 2020 to improve the appearance of the town centre, highway network, public transport and public realm to enhance visitor experience.
- Major flood alleviation project delivered by the council and Environment Agency at Killingworth Lake.
- Improvement works delivered on the Northern Promenade to renovate the Rendevous Café, public toilets, and car park. Resurfacing work is underway on the Northern Promenade.

- Completed work on a new vision for Segedunum with Tyne and Wear Archives and Museums, which is now being developed into a 15 year Master Plan and investment programme.
- replacing derelict and eyesore sites along the coastline with attractive high-quality family housing

Three beaches in North Tyneside are among a group of only 42 beaches in the country to win both a Blue Flag and Seaside Award. Half of the Blue Flag awards given to North East beaches were presented in respect of North Tyneside beaches. Six of the warden managed parks in North Tyneside have retained their Green Flag Awards.

This vision and policy context reflects the priorities of the Elected Mayor and Cabinet and the work of the North Tyneside Strategic Partnership, which includes all of the organisations and sectors who work together with the Authority to deliver an improved future for the borough and its residents. Reducing the inequalities between our most deprived and most affluent areas continues to be an area of focus for the Authority and partners.

The Plan continues to provide the context for all financial decisions and the operational delivery of services both at borough level but also increasingly as we work alongside other local authorities across the region, statutory partners and with business through the North East Local Enterprise Partnership.

The Our North Tyneside plan is focused on ensuring that the Authority works better for residents.

The plan has three key themes – Our People, Our Places and Our Economy.

Our People will:

- Be listened to
- Be ready for work and life
- Be ready for school
- Be cared for, protected and supported
- Be healthy and well
- Be more independent, volunteer and do more for themselves and their communities

Our Places will:

- Offer a good choice of quality housing
- Benefit from the completion of North Tyneside Living schemes
- Provide a clean, green, healthy, attractive and safe environment
- Continue to regenerate Wallsend and Whitley Bay and begin new schemes in Forest Hall and Killingworth
- Have effective transport and physical infrastructure
- Be a thriving place of choice for visitors
- Be great places to live

Our Economy will:

- Grow by supporting new businesses and building on our strengths
- Continue to support investment in our business parks, units and town centres
- Be business friendly, ensuring the right skills and conditions are in place to support investment

Following the Mayoral election in May 2021, work is underway to refresh the current Our North Tyneside Council Plan to reflect the policy priorities of the incoming administration and the context of the impact of the COVID-19 pandemic has had on the borough. As per the Council's Budget and Policy Framework set out in the Council Constitution, the Council Plan requires final approval by full Council, following internal and external engagement on initial proposals, as well as consideration by Overview, Scrutiny and Policy Development Committee.

The Council Plan future vision is of a North Tyneside in the following five themes:

- thriving
- family-friendly
- caring
- secure
- green

Significant issues relating to 2021/22 and beyond

The end of the financial year 2019/20 saw the beginning of the COVID-19 Pandemic, and the impact has continued throughout 2020/21. Cabinet and all Members have been kept up to date in terms of the response and approach to recovery that the Authority has implemented throughout the various stages of the pandemic and what that meant for essential services being maintained for the most vulnerable residents of the Borough.

The Authority has been required to provide a sustained and varied response to the pandemic, with all services impacted in one way or another. There have been periods when restrictions meant a range of services had to be suspended or limited, such as the leisure and culture offer and as a result there has been a significant financial impact on the Authority arising from additional costs and lost income in 2020/21. There has been sustained support to the Social Care Sector for both Adults and Children's and this is expected to continue into 2021/22. The Authority has been responsible for acting as an agent for a number of grants to support the businesses in the Borough and again this has continued into 2021/22.

There have been a range of financial interventions introduced by the Government. The Authority received its share of the Government's Local Support Grant of £16.370m, £0.733m of this was allocated to additional costs and income lost in March 2020, meaning £15.636m was available to support council services in 2020/21. Of this, £13.466m was allocated to support revenue activities and a further £0.485m was allocated to capital. The remaining £1.685m has been carried forward to support the identified on-going impact of COVID-19 into 2021/22.

Local authorities were also compensated for losses incurred against their sales, fees and charges budgets. North Tyneside Council received £5.757m from this grant to support services and this was fully allocated.

As mentioned previously the Authority has received grants to support the businesses in the Borough. During 2020/21 £66.072m was received and £54.731m was paid across to businesses. The remaining balance will be paid out during the early stages of 2021/22.

Additional funding of £11.811m was received to support our residents, including direct financial support for our most vulnerable but also to support the Authority to put in place measures to keep residents safe whilst they continued to enjoy our coastline, town centres and the many attractions throughout the Borough, when restrictions allowed. Of this funding £4.616m was spent during 2020/21, with £7.195m carried forward to 2021/22. Of the funding carried forward £5.302m of it related to Contain Outbreak Management and the Authority has a range of proposals to spend this funding to help contain outbreaks as the Borough continues to see an easing of restrictions.

The Government provided £5.471m to help support the Care Home market and all of the £5.471m was allocated in 2020/21. The Authority also received £2.264m to support its schools and £2.031m was allocated with the remaining £0.233m anticipated to be allocated in early 2021/22.

There were further indirect impacts of the COVID-19 pandemic which included the delay in the 2020 Spending Review, which was scheduled to be completed by July 2020. Additionally, the Fair Funding and Business Rates Retention (BRR) schemes

review, scheduled for implementation in April 2021, will now not go ahead until April 2022 at the earliest. This led to further significant risk and challenges remain to the Authority's ability to update the four-year Medium-Term Financial Plan.

The authority has been working with the Care Home Sector throughout the period of the pandemic to agree fee rates for residential care. Some providers are not in agreement with our decision and despite continued dialogue have chosen to submit a Judicial Review request of the Authorities approach. The expectation is for this to be concluded over the course of the next 6 months.

It has been highlighted previously by the Chief Finance Officer that the Authority has a relatively low level of reserves. Uncertainty with regard to the levels of funding for Local Government Finance beyond 2020/21, alongside the long-term implications of how the Borough and indeed the country will recover from the impacts of COVID-19 is of concern. The financial sustainability of the Authority remains a significant concern, particularly when taken in the context of funding reductions the Authority has managed since 2011/12.

The Strategic Reserve (£14.504m) represents 4.09% of the General Fund 2021/22 gross Budget and 11.46% of the 2021/22 net Budget, with the General Fund balances (£7.000m) added, these represent 6.06% of the 2021/22 gross Budget and 16.99% of the 2021/22 net General Fund Budget. There is no prescribed level of reserves advice by finance bodies with the level being considered in light of risks the Authority faces not just in the current year but looking ahead.

The other general fund earmarked reserves total £65.487m, which is an increase of £33.130m from the 2019/20 position of £32.357m. Of this increase £19.298m relates to COVID-19 grants with specific conditions that have been imposed in spending those grants, and some of which the Authority acts as an agent for the government on. These COVID-19 balances are projected to be spent over the early part of 2021/22.

When setting the 2021/22 Budget reference was made to the impact of reliefs given to business for NNDR and residents for Council Tax on the collection fund which flows through into future years. Grant funding received in 2020/21 in respect of this relief of £15.153m is planned to be used during 2021/22 to mitigate the collection fund deficit and the impact on overall resources.

The net movement in HRA reserves and balances is a decrease of £2.179m. The HRA reserves have increased by £0.623m to £19.725m in 2020/21 and the HRA balances have decreased by £2.802m to a total of £5.001m. Within the HRA reserve total, £12.390m relates to PFI reserves.

School Balances show an increase of £3.556m this is a significant improvement of £10.476m against the planned deficit balance position of £6.755m. As at 31 March 2021, the DSG account is showing a net deficit balance of £7.932m, mainly caused by the increased pressures in High Needs. This compares to a deficit balance of £3.262m in 2019/20. Whilst the Authority does have some plans to recover this deficit position, there remains uncertainty as to how this is to be resolved, adding further risk for the Authority in the short to medium term.

In these unpresented times the importance of robust financial management across the Authority remains paramount. A range

of tighter spending controls have been put in place to ensure no non-essential spend is incurred during 2021/22 and to ensure any COVID-19 related expenditure is appropriately considered and approved in advance of being incurred.

Annual Governance Statement

The Annual Governance Statement sets out very clearly those significant areas of risk that the Authority continues to take action to monitor and control. The Senior Leadership Team and Cabinet take regular review and challenge of risks identified, verifying assumptions and controls with regard to those risks, ensuring that clear links are then made through to the review and refresh of the Financial Strategy.

Explanation of the Key Financial Statements

The Accounts and Audit Regulations 2015 require the Authority to produce a Statement of Accounts for each financial year. These statements contain a number of different elements which are explained below:

Core Financial Statements

The Comprehensive Income & Expenditure Statement (CIES) shows the cost of providing services in the year in accordance with International Financial Reporting Standards (IFRS), rather than the amount funded from Council Tax and other Government Grants. The amount funded from Council Tax and Government Grants differs from this by a series of adjustments made in accordance with regulations. These adjustments are made in

the Movement in Reserves Statement. The CIES is shown on page 30. The group position is presented separately on page 31.

The Movement in Reserves Statement (MIRS) shows the movement from the start of the year to the end on the different reserves held by the Authority and the wider group, analysed into 'useable reserves' (i.e., those that can be applied to fund expenditure or reduce local taxation) and other 'unuseable reserves'.

The Statement shows how the movements in year of the Authority's reserves are broken down between gains and losses incurred in accordance with generally accepted accounting practices and the statutory adjustments required to return to the amounts chargeable to council tax (or rents) for the year. The net increase/decrease line show the statutory General Fund Balance and Housing Revenue Account Balance movements in the year following those adjustments. The MIRS is shown on page 32 and includes the group position.

The Balance Sheet shows the value as at the Balance Sheet date of the assets and liabilities recognised by the Authority and the group. The net assets of the Authority are matched by the reserves held by the Authority. Reserves are reported in two categories. The first category of reserves are useable reserves, i.e., those reserves that the Authority may use to provide services, subject to the need to maintain a prudent level of reserves and any statutory limitations on their use (for example the Capital Receipts Reserve may only be used to fund capital expenditure or repay debt).

The second category of reserves is those that the Authority is not able to use to provide services. This category of reserves includes reserves that hold unrealised gains and losses (for

example the Revaluation Reserve), where amounts would only become available to provide services if the assets are sold; and reserves that hold timing differences shown in the Movement in Reserves Statement line 'Adjustments between accounting basis and funding basis under regulations'. The Balance Sheet is shown on pages 34 to 35.

The Cash Flow Statement shows the changes in cash and cash equivalents of the Authority during the reporting period. The Statement shows how the Authority generates and uses cash and cash equivalents by classifying cash flows as operating, investing and financing activities. The amount of net cash flows arising from operating activities is a key indicator of the extent to which the operations of the Authority are funded by way of taxation and grant income or from the recipients of services provided by the Authority.

Investing activities represent the extent to which cash outflows have been made for resources which are intended to contribute to the Authority's future service delivery. Cash flows arising from financing activities are useful in predicting claims on future cash flows by providers of capital (i.e., borrowing) to the Authority. The Cash Flow for the Authority and Group is shown on page 36.

Notes to the Accounts

The notes aim to assist in the understanding of the Statement of the Accounts. They are fundamentally important in the presentation of a true and fair view. They provide information on the basis of the preparation of the financial statements and disclose information not presented directly in the key financial statements which is relevant to the understanding of the information contained elsewhere within the Statement of Accounts. Where group transactions are significant, these are disclosed separately.

Housing Revenue Accounts (HRA)

The Housing Revenue Account (HRA) Income & Expenditure Statement shows the economic cost in the year of providing housing services in accordance with generally accepted accounting practices, rather than the amount to be funded from rents and government grants. Authorities charge rents to cover expenditure in accordance with regulations; this may be different from the accounting cost. The increase or decrease in the year, on the basis of which rents are raised, is shown in the Movement on the HRA Statement. The HRA is shown on page 191.

Collection Fund

The Collection Fund is a statement that reflects the statutory obligation for billing authorities to maintain a separate Collection Fund. The statement shows the transactions of the billing authority in relation to the collection from taxpayers and distribution to local authorities and the Government of Council Tax and Non-Domestic Rates. The Collection Fund is shown on page 200.

If you would like further information about these accounts, please contact Janice Gillespie, Director of Resources, North Tyneside Council, Quadrant, The Silverlink North, Cobalt Business Park, North Tyneside, NE27 0BY

Janice Gillespie
Director of Resources
Date: 10 February 2022

2.0 Independent Auditor's Report to the Members of North Tyneside Council

INDEPENDENT AUDITOR'S REPORT TO THE MEMBERS OF NORTH TYNESIDE COUNCIL

Opinion

We have audited the financial statements of North Tyneside Council for the year ended 31 March 2021 under the Local Audit and Accountability Act 2014. The financial statements comprise the:

- Council and Group Comprehensive Income and Expenditure Statement
- Movement in Reserves Statement Authority and Group
- · Council and Group Balance Sheet,
- Council and Group Cash Flow Statement
- the related notes 1 to 45,
- Housing Revenue Account Income and Expenditure Statement, the Movement on the Housing Revenue Account Statement and the related notes 47 to 58,
- Collection Fund Statement and the related notes 59 to 64.

The financial reporting framework that has been applied in their preparation is applicable law and the CIPFA/LASAAC Code of Practice on Local Authority Accounting in the United Kingdom 2020/21.

In our opinion the financial statements:

- give a true and fair view of the financial position of North Tyneside Council and Group as at 31 March 2021 and of its expenditure and income for the year then ended; and
- have been prepared properly in accordance with the CIPFA/LASAAC Code of Practice on Local Authority Accounting in the United Kingdom 2020/21.

Basis for opinion

We conducted our audit in accordance with International Standards on Auditing (UK) (ISAs (UK)) and applicable law. Our responsibilities under those standards are further described in the Auditor's responsibilities for the audit of the financial statements section of our report below. We are independent of the Group in accordance with the ethical requirements that are relevant to our audit of the financial statements in the UK, including the FRC's Ethical Standard and the Comptroller and Auditor General's (C&AG) AGN01, and we have fulfilled our other ethical responsibilities in accordance with these requirements.

We believe that the audit evidence we have obtained is sufficient and appropriate to provide a basis for our opinion.

Conclusions relating to going concern

In auditing the financial statements, we have concluded that the Director of Resources' use of the going concern basis of accounting in the preparation of the financial statements is appropriate.

Based on the work we have performed, we have not identified any material uncertainties relating to events or conditions that, individually or collectively, may cast significant doubt on the authority's ability to continue as a going concern for a period of up to 31 March 2023 from when the financial statements are authorised for issue.

Our responsibilities and the responsibilities of the Director of Resources with respect to going concern are described in the relevant sections of this report. However, because not all future events or conditions can be predicted, this statement is not a guarantee as to the authority's ability to continue as a going concern.

Other information

The other information comprises the information included in the Annual Financial Report 2020/21, other than the financial statements and our auditor's report thereon. The Director of Resources is responsible for the other information contained within the Annual Financial Report 2020/21.

Our opinion on the financial statements does not cover the other information and, except to the extent otherwise explicitly stated in this report, we do not express any form of assurance conclusion thereon.

Our responsibility is to read the other information and, in doing so, consider whether the other information is materially inconsistent with the financial statements, or our knowledge obtained in the course of the audit or otherwise appears to be materially misstated. If we identify such material inconsistencies or apparent material misstatements, we are required to determine whether there is a material misstatement in the financial statements themselves. If, based on the work we have performed, we conclude that there is a material misstatement of the other information, we are required to report that fact.

We have nothing to report in this regard.

Matters on which we report by exception

We report to you if:

- in our opinion the Annual Governance Statement is misleading or inconsistent with other information forthcoming from the audit or our knowledge of the Council:
- we issue a report in the public interest under section 24 of the Local Audit and Accountability Act 2014;
- we make written recommendations to the audited body under Section 24 of the Local Audit and Accountability Act 2014;

- we make an application to the court for a declaration that an item of account is contrary to law under Section 28 of the Local Audit and Accountability Act 2014;
- we issue an advisory notice under Section 29 of the Local Audit and Accountability Act 2014;
- we make an application for judicial review under Section 31 of the Local Audit and Accountability Act 2014;
- We are not satisfied that the Authority has made proper arrangements for securing economy, efficiency and effectiveness in its use of resources for the year ended 31 March 2021.

We have nothing to report in these respects

Responsibility of the Director of Resources

As explained more fully in the Statement of Responsibilities for the Statement of Accounts set out on page 29, the Director of Resources is responsible for the preparation of the Statement of Accounts, which includes the financial statements, in accordance with proper practices as set out in the CIPFA/LASAAC Code of Practice on Local Authority Accounting in the United Kingdom 2020/21, and for being satisfied that they give a true and fair view and for such internal control as the directors determine is necessary to enable the preparation of financial statements that are free from material misstatement, whether due to fraud or error.

In preparing the financial statements, the Director of Resources is responsible for assessing the Authority's ability to continue as a going concern, disclosing, as applicable, matters related to going concern and using the going concern basis of accounting unless the Authority either intends to cease operations, or have no realistic alternative but to do so.

The Authority is responsible for putting in place proper arrangements to secure economy, efficiency and effectiveness in its use of resources, to ensure proper stewardship and governance, and to review regularly the adequacy and effectiveness of these arrangements.

Auditor's responsibilities for the audit of the financial statements

Our objectives are to obtain reasonable assurance about whether the financial statements as a whole are free from material misstatement, whether due to fraud or error, and to issue an auditor's report that includes our opinion. Reasonable assurance is a high level of assurance, but is not a guarantee that an audit conducted in accordance with ISAs (UK) will always detect a material misstatement when it exists. Misstatements can arise from fraud or error and are considered material if, individually or in the aggregate, they could reasonably be expected to influence the economic decisions of users taken on the basis of these financial statements.

Irregularities, including fraud, are instances of non-compliance with laws and regulations. We design procedures in line with our responsibilities, outlined above, to detect irregularities, including fraud. The risk of not detecting a material misstatement due to fraud is higher than the risk of not detecting one resulting from error, as fraud may involve deliberate concealment by, for example, forgery or intentional misrepresentations, or through collusion. The extent to which our procedures are capable of detecting irregularities, including fraud is detailed below. However, the primary responsibility for the prevention and detection of fraud rests with both those charged with governance of the entity and management.

- We obtained an understanding of the legal and regulatory frameworks that are applicable to the Authority and determined that the most significant are:
 - Local Government Act 1972,
 - School Standards and Framework Act 1998.
 - Local Government and Housing Act 1989 (England and Wales),
 - Local Government Finance Act 1988 (as amended by the Local Government Finance Act 1992),
 - o Education Act 2002 and school Standards and Framework Act 1998 (England),
 - Local Government Act 2003.
 - o The Local Authorities (Capital Finance and Accounting) (England) Regulations 2003 as amended in 2018 and 2020,
 - National Health Service Act 2006,
 - o The Local Audit and Accountability Act 2014, and
 - The Accounts and Audit Regulations 2015.

In addition, the Authority has to comply with laws and regulations in the areas of anti-bribery and corruption, data protection, employment Legislation, tax Legislation, general power of competence, procurement and health & safety.

- We understood how North Tyneside Council is complying with those frameworks by understanding the incentive, opportunities and motives for non-compliance, including inquiring of management, internal audit and those charged with governance and obtaining and reading documentation relating to the procedures in place to identify, evaluate and comply with laws and regulations, and whether they are aware of instances of non-compliance. We corroborated this through our reading of the Authority's committee minutes, through enquiry of employees to confirm Authority policies, and through the inspection of employee handbooks and other information. Based on this understanding we designed our audit procedures to identify non-compliance with such laws and regulations. Our procedures had a focus on compliance with the accounting framework through obtaining sufficient audit evidence in line with the level of risk identified and with relevant legislation.
- We assessed the susceptibility of the Council's financial statements to material misstatement, including how fraud might occur by understanding the potential incentives and pressures for management to manipulate the financial statements, and performed procedures to understand the areas in which this would most likely arise. Based on our risk assessment procedures, we identified inappropriate recognition of grants with

terms and conditions attached, inappropriate capitalisation of revenue expenditure, omission of expenditure from the financial statements and management override of controls to be our fraud risks.

- To address our fraud risk around the inappropriate recognition of grants with terms and conditions, we tested a sample of grant income with terms and conditions to check that where management judgements were made relating to the recognition of the income, all terms and conditions were satisfied.
- To address our fraud risk of inappropriate capitalisation of revenue expenditure we tested a sample of capital expenditure incurred to ensure that it was correctly classified as capital in nature and should not instead have been recognised as revenue.
- To address our fraud risk of omission of expenditure from the financial statements, we reviewed a sample of transactions recorded in the ledger and payments made from the bank account post year-end and confirmed that the associated expenditure was recorded in the correct period.
- To address our fraud risk of management override of controls, we tested specific journal entries identified by applying risk criteria to the entire
 population of journals. For each journal selected, we tested specific transactions back to source documentation to confirm that the journals were
 authorised and accounted for appropriately. We also considered estimates for evidence of management bias and considered the business
 rationale for significant transactions identified in the course of the audit.

A further description of our responsibilities for the audit of the financial statements is located on the Financial Reporting Council's website at https://www.frc.org.uk/auditorsresponsibilities. This description forms part of our auditor's report.

Scope of the review of arrangements for securing economy, efficiency and effectiveness in the use of resources

We have undertaken our review in accordance with the Code of Audit Practice, having regard to the guidance on the specified reporting criteria issued by the Comptroller and Auditor General (C&AG) in April 2021, as to whether North Tyneside Council had proper arrangements for financial sustainability, governance and improving economy, efficiency and effectiveness. The Comptroller and Auditor General determined these criteria as those necessary for us to consider under the Code of Audit Practice in satisfying ourselves whether North Tyneside Council put in place proper arrangements for securing economy, efficiency and effectiveness in its use of resources for the year ended 31 March 2021.

We planned our work in accordance with the Code of Audit Practice. Based on our risk assessment, we undertook such work as we considered necessary to form a view on whether, in all significant respects, North Tyneside Council had put in place proper arrangements to secure economy, efficiency and effectiveness in its use of resources.

We are required under Section 20(1)(c) of the Local Audit and Accountability Act 2014 to satisfy ourselves that the Authority has made proper arrangements for securing economy, efficiency and effectiveness in its use of resources.

We are not required to consider, nor have we considered, whether all aspects of the Authority's arrangements for securing economy, efficiency and effectiveness in its use of resources are operating effectively.

Certificate

Delay in certification of completion of the audit

We cannot formally conclude the audit and issue an audit certificate until we have completed the work necessary to issue our assurance statement in respect of the Authority's Whole of Government Accounts consolidation pack. We are satisfied that this work does not have a material effect on the financial statements or our work on value for money arrangements. We will report the outcome of our work on the Authority's arrangements in our commentary on those arrangements within the Auditor's Annual Report. Our audit completion certificate will set out any matters which we are required to report by exception. Until we have completed these procedures, we are unable to certify that we have completed the audit of the accounts in accordance with the requirements of the Local Audit and Accountability Act 2014 and the Code of Audit Practice issued by the National Audit Office.

Use of our report

This report is made solely to the members of North Tyneside Council, as a body, in accordance with Part 5 of the Local Audit and Accountability Act 2014 and for no other purpose, as set out in paragraph 43 of the Statement of Responsibilities of Auditors and Audited Bodies published by Public Sector Audit Appointments Limited. To the fullest extent permitted by law, we do not accept or assume responsibility to anyone other than North Tyneside Council and the Authority's members as a body, for our audit work, for this report, or for the opinions we have formed.

Stephen Reid (Key Audit Partner) Ernst & Young LLP (Local Auditor) Edinburgh Date:

3.0 Statements to the Accounts

3.1 Statement of Responsibilities for the Statement of Accounts

The Authority's and the Group's Responsibilities

The Authority and the Group are required:

- i. To make arrangements for the proper administration of its financial affairs and to secure that one of its officers has the responsibility for the administration of those affairs. In this Authority, the officer is the Director of Resources;
- ii. To manage its affairs to secure economic, efficient and effective use of resources and safeguard its assets; and
- iii. To approve the Statement of Accounts.

The Director of Resources Responsibilities

The Director of Resources is responsible for the preparation of the Authority's and the Group's Statement of Accounts in accordance with proper practice as set out in the 2020/21 CIPFA/Local Authority (Scotland) Accounts Advisory Committee (LASAAC) Code of Practice on Local Authority Accounting in the United Kingdom ('The Code').

In preparing this Statement of Accounts the Director of Resources has:

- i. Selected suitable accounting policies and then applied them consistently;
- ii. Made judgements and estimates that were reasonable and prudent; and
- iii. Complied with the Code of Practice on Local Authority Accounting.

The Director of Resources has also:

- i. Kept proper accounting records which were up to date; and
- ii. Taken reasonable steps for the prevention and detection of fraud and other irregularities.

I certify that the Statement of Accounts for the year ended 31 March 2021, required by the Accounts and Audit Regulations 2015 are set out in the following pages and that they give a true and fair view of the financial position of the Authority including the Group and its income and expenditure for the year ended 31 March 2021.

Signed:

Janice Gillespie, Director of Resources

Date: 10 February 2022

3.2 Comprehensive Income and Expenditure Statement for the year ended 31 March 2021

This Statement shows the accounting cost in year of providing services in accordance with generally accepted accounting practices, rather than the amount to be funded from taxation. Councils raise taxation to cover expenditure in accordance with regulations, this may be different from the accounting cost. The taxation position is shown in the Movement in Reserves Statement.

Council position:

196,499	2019/20					2020/21		
113 (263) (150) (150) (168,158) (28,341 (150) (27) (27) (173)	Gross	Gross	Net		Gross	Gross	Net	
113	-		-		-			
196,499 (168,158)	£000s	£000s	£000s		£000s	£000s	£000s	
1,532 (584) 948 Corporate Strategy 2,276 (1,293) 983 73,765 (30,446) 43,319 Environment, Housing & Leisure 78,506 (32,327) 46,175 171,599 (99,947) 71,652 Health, Education, Care & Safeguarding 178,967 (103,622) 75,345 51,407 (69,385) (1,7978) Housing Revenue Account 43,462 (70,298) (26,336 2,813 (959) 1,854 Regeneration & Economic Development 6,066 (757) 5,305 65,616 (63,229) 2,387 Resources 64,295 (60,610) 3,682 23,409 (15,077) 8,332 Central Costs (including Support Services) 76,769 (51,467) 25,302 589,083 (449,619) 139,464 Other Operating Expenditure (Note 10) 12,022 0 12,022 Other Operating Expenditure (Note 10) 12,022 0 12,022 0 12,022 0 12,022 0 12,022 0 12,022 0 12,022 0 <	113	(263)	(150)	Chief Executive Office	124	(297)	(173)	
73,765 (30,446) 43,319 Environment, Housing & Leisure 78,506 (32,327) 46,175 171,599 (99,947) 71,652 Health, Education, Care & Safeguarding 178,967 (103,622) 75,345 51,407 (69,385) (17,978) Housing Revenue Account 43,462 (70,298) (26,836 2,330 (1,571) 759 Law & Governance 1,601 (862) 73,96 65,616 (63,229) 2,387 Resources 64,295 (60,610) 3,685 23,409 (15,077) 8,332 Central Costs (including Support Services) 76,769 (51,467) 25,302 589,083 (449,619) 139,464 Cost of Services 645,289 (500,372) 144,917 12,021 0 12,021 Other Operating Expenditure (Note 10) 12,022 0 12,022 34,755 (1,940) 32,815 Financing and Investment Income and Expenditure (Note 12) 0 (218,759) (218,759) 635,859 (636,199) (340) (5,589) (43,640	196,499	(168,158)	28,341	Commissioning & Asset Management	193,223	(178,839)	14,384	
171,599	1,532	(584)	948	Corporate Strategy	2,276	(1,293)	983	
51,407 (69,385) (17,978)	73,765	(30,446)	43,319		78,506	(32,327)	46,179	
2,330 (1,571) 759 Law & Governance 1,601 (862) 739 2,813 (959) 1,854 Regeneration & Economic Development 6,066 (757) 5,308 65,616 (63,229) 2,387 Resources 64,295 (60,610) 3,688 23,409 (15,077) 8,332 Central Costs (including Support Services) 76,769 (51,467) 25,302 589,083 (449,619) 139,464 Cost of Services 645,289 (500,372) 144,917 12,021 0 12,021 Other Operating Expenditure (Note 10) 12,022 0 12,022 34,755 (1,940) 32,815 Financing and Investment Income and Expenditure (Note 11) 33,357 (586) 32,771 0 (184,640) (184,640) (184,640) (Surplus)/Deficit on Provision of Services 690,668 (719,717) (29,049) (5,589) (43,640) 3,614 (Surplus)/Deficit on Financial Instruments measured at fair value through OCI&E (Note 33h) (Surplus)/Deficit on Financial Instruments measured at fair value through OCI&E (Note 33h) (558		(99,947)	71,652	Health, Education, Care & Safeguarding	178,967	(103,622)	75,345	
2,813 (959) 1,854 Regeneration & Economic Development 6,066 (757) 5,308 65,616 (63,229) 2,387 Resources 64,295 (60,610) 3,685 23,409 (15,077) 8,332 Central Costs (including Support Services) 76,769 (51,467) 25,302 589,083 (449,619) 139,464 Other Operating Expenditure (Note 10) 12,022 0 12,022 0 12,022 0 12,022 0 12,022 0 12,022 0 12,022 0 12,022 0 (5,86) 32,771 33,357 (586) 32,771 33,357 (586) 32,771 33,357 (586) 32,771 33,357 (586) 32,771 33,357 (586) 32,771 33,357 (586) 32,771 33,357 (586) 32,771 33,357 (586) 32,771 33,357 (586) 32,771 33,357 (586) 32,771 33,357 (586) 32,771 33,357 (586) 32,771 33,614 33,614 33,614 33,614 33,614 33,614 33,614 33,614	51,407	(69,385)	(17,978)		43,462	(70,298)	(26,836)	
65,616 (63,229) 2,387 Resources 64,295 (60,610) 3,685 23,409 (15,077) 8,332 Central Costs (including Support Services) 76,769 (51,467) 25,302 589,083 (449,619) 139,464 Cost of Services 645,289 (500,372) 144,917 12,021 0 12,021 Other Operating Expenditure (Note 10) 12,022 0 12,022 34,755 (1,940) 32,815 Financing and Investment Income and Expenditure (Note 11) 33,357 (586) 32,771 0 (184,640) (184,640) Taxation and Non-Specific Grant Income (Note 12) 0 (218,759) (218,759) 635,859 (636,199) (340) (Surplus)/Deficit on Provision of Services 690,668 (719,717) (29,049) (5,589) (43,640) 3,614 (Surplus)/Deficit on Financial Instruments measured at fair value through OCI&E (Note 33h) (558) 0 ther Comprehensive Income and Expenditure (OCI&E) 63,795						, ,	739	
23,409 (15,077) 8,332 Central Costs (including Support Services) 76,769 (51,467) 25,302 589,083 (449,619) 139,464 Cost of Services 645,289 (500,372) 144,917 12,021 0 12,021 Other Operating Expenditure (Note 10) 12,022 0 12,022 34,755 (1,940) 32,815 Financing and Investment Income and Expenditure (Note 11) 33,357 (586) 32,771 0 (184,640) (184,640) Taxation and Non-Specific Grant Income (Note 12) 0 (218,759) (218,759) 635,859 (636,199) (340) (5,589) Surplus on Revaluation of Non-Current Assets (Note 33a) (1,887) (43,640) 3,614 (5,589) (Surplus)/Deficit on Financial Instruments measured at fair value through OCI&E (Note 33h) (558) (45,615) Other Comprehensive Income and Expenditure (OCI&E) 63,795		•		Regeneration & Economic Development		, ,	5,309	
589,083 (449,619) 139,464 Cost of Services 645,289 (500,372) 144,917 12,021 0 12,021 Other Operating Expenditure (Note 10) 12,022 0 12,022		, , ,	•		•	(60,610)	3,685	
12,021 0 12,021 34,755 (1,940) 32,815 (184,640) (184,640) (184,640) (184,640) (340) (5,589) (43,640) (43,640) (45,615) (45,615) (45,615) (0 12,021 0 12,022	23,409	(15,077)	8,332	, , , , , , , , , , , , , , , , , , , ,	76,769	(51,467)	25,302	
34,755 (1,940) 32,815 Financing and Investment Income and Expenditure (Note 11) 33,357 (586) 32,771 0 (184,640) (184,640) Taxation and Non-Specific Grant Income (Note 12) 0 (218,759) (218,759) (218,759) 635,859 (636,199) (340) (Surplus)/Deficit on Provision of Services 690,668 (719,717) (29,049) 5,589 (43,640) Remeasurement of the net defined benefit liability (Note 33d) 66,240 (Surplus)/Deficit on Financial Instruments measured at fair value through OCI&E (Note 33h) (558) (45,615) Other Comprehensive Income and Expenditure (OCI&E) 63,795	589,083	(449,619)	139,464	Cost of Services	645,289	(500,372)	144,917	
0 (184,640) (184,640) Taxation and Non-Specific Grant Income (Note 12) 0 (218,759) (218,759) 635,859 (636,199) (340) (Surplus)/Deficit on Provision of Services 690,668 (719,717) (29,049) (5,589) (43,640) Surplus on Revaluation of Non-Current Assets (Note 33a) Remeasurement of the net defined benefit liability (Note 33d) 66,240 (3,614) (45,615) (Surplus)/Deficit on Financial Instruments measured at fair value through OCI&E (Note 33h) (558) (45,615) Other Comprehensive Income and Expenditure (OCI&E) 63,795	12,021	0	12,021	Other Operating Expenditure (Note 10)	12,022	0	12,022	
635,859(636,199)(340)(Surplus)/Deficit on Provision of Services690,668(719,717)(29,049)(5,589) (43,640) 3,614 (45,615)Surplus on Revaluation of Non-Current Assets (Note 33a) Remeasurement of the net defined benefit liability (Note 33d) (Surplus)/Deficit on Financial Instruments measured at fair value through OCI&E (Note 33h)(558) (558) (53,795)	34,755	(1,940)	32,815	Financing and Investment Income and Expenditure (Note 11)	33,357	(586)	32,771	
(5,589) (43,640) 3,614 (45,615) Surplus on Revaluation of Non-Current Assets (Note 33a) (1,887) (66,240) (1,887) (1,8	0	(184,640)	(184,640)	Taxation and Non-Specific Grant Income (Note 12)	0	(218,759)	(218,759)	
(43,640) Remeasurement of the net defined benefit liability (Note 33d) 3,614 (Surplus)/Deficit on Financial Instruments measured at fair value through OCI&E (Note 33h) (45,615) Other Comprehensive Income and Expenditure (OCI&E) 66,240 (558)	635,859	(636,199)	(340)	(Surplus)/Deficit on Provision of Services	690,668	(719,717)	(29,049)	
(43,640) Remeasurement of the net defined benefit liability (Note 33d) 3,614 (Surplus)/Deficit on Financial Instruments measured at fair value through OCI&E (Note 33h) (45,615) Other Comprehensive Income and Expenditure (OCI&E) 66,240 (558)			(5,589)	Surplus on Revaluation of Non-Current Assets (Note 33a)			(1,887)	
3,614 (Surplus)/Deficit on Financial Instruments measured at fair value through OCI&E (Note 33h) (45,615) Other Comprehensive Income and Expenditure (OCI&E) (558)				·			66,240	
				, , ,				
(45,955) Total Comprehensive Income and Expenditure 34,746	(45,61		(45,615)					
			(45,955)	Total Comprehensive Income and Expenditure			34,746	

Comprehensive Income and Expenditure Statement for the year ended 31 March 2021

Group position:

2019/20							
Gross Exp £000s	Gross Inc £000s	Net Exp £000s		Gross Exp £000s	Gross Inc £000s	Net Exp £000s	
113	(263)	(150)	Chief Executive Office	124	(297)	(173)	
196,499	(168,158)	28,341	Commissioning & Asset Management	193,223	(178,839)	14,384	
1,532	(584)	948	Corporate Strategy	2,276	(1,293)	983	
73,765	(30,446)	43,319	Environment, Housing & Leisure	78,506	(32,327)	46,179	
171,599	(99,947)	71,652	Health, Education, Care & Safeguarding	178,967	(103,622)	75,345	
51,407	(69,385)	(17,978)	Housing Revenue Account	43,462	(70,298)	(26,836)	
2,330	(1,520)	810	Law & Governance	1,601	(810)	791	
2,813	(959)	1,854	Regeneration & Economic Development	6,066	(757)	5,309	
65,616	(63,182)	2,434	Resources	64,295	(60,563)	3,732	
23,409	(14,674)	8,735	Central Costs (including Support Services)	76,769	(51,064)	25,705	
895	(2,256)	(1,361)	North Tyneside Trading Company (NTTC)	2,208	(2,298)	(90)	
589,978	(451,374)	138,604	Cost of Services	647,497	(502,168)	145,329	
12,021	0	12,021	Other Operating Expenditure (Note 10)	12,022	0	12,022	
34,755	(1,440)	33,315	Financing and Investment Income and Expenditure (Note 11)	33,357	(586)	32,771	
0	(184,640)	(184,640)	Taxation and Non-Specific Grant Income (Note 12)	0	(218,759)	(218,759)	
636,754	(637,454)	(700)	(Surplus)/Deficit on Provision of Services	692,876	(721,513)	(28,637)	
		(5,589)	Surplus on Revaluation of Non-Current Assets (Note 33a)			(1,887)	
	(43,640)		Remeasurement of the net defined benefit liability (Note 33d)				
	3,614		, , , , , , , , , , , , , , , , , , ,				
· · · · · · · · · · · · · · · · · · ·		(45,615)					
		(46,315)	Total Comprehensive Income and Expenditure			63,795 35,158	

3.3 Movement in Reserves Statement for the year ended 31 March 2021 – Authority and Group

This Statement shows the movement from the start of the year to the end on the different reserves held by the Authority and the Group, analysed into 'useable reserves' (i.e. those that can be applied to fund expenditure or reduce local taxation) and other 'unuseable reserves'. The Statement shows how the movements in year of the Authority's reserves are broken down between gains and losses incurred in accordance with generally accepted accounting practices and the statutory adjustments required to return to the amounts chargeable to council tax (or rents) for the year. The net increase/decrease line shows the statutory General Fund Balance and Housing Revenue Account Balance movements in the year following those adjustments.

	General	Housing	Capital	Major	Capital	Total	Useable	Total	Council	Total
	Fund	Revenue	Receipts	Repairs	Grants	Council	Reserves	Group	Unuseable	Group
	Balances	Account	Reserve	Reserve	Unapplied	Useable	of NTCC	Useable	Reserves	Reserves
		Balances				Reserves		Reserves	Note 33	
	£000s	£000s	£000s	£000s	£000s	£000s	£000s	£000s	£000s	£000s
Balance at 31 March 2020	(55,011)	(26,906)	(10,085)	(3,832)	(5,816)	(101,650)	(553)	(102,203)	(27,283)	(129,486)
Movement in Reserves during										
2020/21										
Total Comprehensive Income &	(16,545)	(12,504)	0	0	0	(29,049)	412	(28,637)	63,795	35,158
Expenditure	(10,010)	(12,001)		· ·	· ·	(20,010)		(20,001)	33,733	00,100
Exponditaro										
Adjustments between	(19,155)	14,683	(766)	(5,270)	(14,116)	(24,624)	0	(24,624)	24,624	0
accounting basis & funding	(13,133)	14,000	(700)	(3,270)	(14,110)	(24,024)	o	(24,024)	24,024	O
•										
basis under regulations (Note 3)										
D //I): 0000/04	(05.700)	0.470	(700)	(5.070)	(4.4.4.40)	(50,070)	440	(50.004)	00.440	05.450
Decrease/(Increase) in 2020/21	(35,700)	2,179	(766)	(5,270)	(14,116)	(53,673)	412	(53,261)	88,419	35,158
Balance at 31 March 2021	(90,711)	(24,727)	(10,851)	(9,102)	(19,932)	(155,323)	(141)	(155,464)	61,136	(94,328)

Statements to the Accounts

	General	Housing	Capital	Major	Capital	Total	Useable	Total	Council	Total
	Fund	Revenue	Receipts	Repairs	Grants	Council	Reserves	Group	Unuseable	Group
	Balances	Account	Reserve	Reserve	Unapplied	Useable	of NTCC	Useable	Reserves	Reserves
		Balances				Reserves		Reserves	Note 33	
	£000s	£000s	£000s	£000s	£000s	£000s	£000s	£000s	£000s	£000s
Balance 31 March 2019	(57,008)	(27,154)	(8,351)	(2,231)	(6,969)	(101,713)	(193)	(101,906)	18,735	(83,171)
Movement in Reserves during 2019/20										
Total Comprehensive Income & Expenditure	2,558	(2,898)	0	0	0	(340)	(360)	(700)	(45,615)	(46,315)
Adjustments between accounting basis & funding basis under regulations (Note 3)	(561)	3,146	(1,734)	(1,601)	1,153	403	0	403	(403)	0
Decrease/(Increase) in 2019/20	1,997	248	(1,734)	(1,601)	1,153	63	(360)	(297)	(46,018)	(46,315)
Balance at 31 March 2020	(55,011)	(26,906)	(10,085)	(3,832)	(5,816)	(101,650)	(553)	(102,203)	(27,283)	(129,486)

3.4 Balance Sheet as at 31 March 2021

The Balance Sheet shows the value as at the Balance Sheet date of the assets and liabilities recognised by the Authority and the Group. The net assets of the Authority are matched by the reserves held by the Authority. Reserves are reported in two categories. The first category of reserves are useable reserves, i.e. those reserves that the Authority may use to provide services, subject to the need to maintain a prudent level of reserves and any statutory limitations on their use (for example the Capital Receipts Reserve may only be used to fund capital expenditure or repay debt).

The second category of reserves is those that the Authority is not able to use to provide services. This category of reserves includes reserves that hold unrealised gains and losses (for example the Revaluation Reserve), where amounts would only become available to provide services if the assets are sold; and reserves that hold timing differences shown in the Movement in Reserves Statement line 'Adjustments between accounting basis and funding basis under regulations'.

Group 31 March 2020 £000s	Council 31 March 2020 £000s	Notes	Group 31 March 2021 £000s	Council 31 March 2021 £000s
1,115,533	1,110,085	Property, Plant & Equipment 19	1,119,772	1,112,884
2,300	2,300	Heritage Assets	2,307	2,307
1,448	1,448	Investment Property	1,288	1,288
4,200	4,200	Intangible Assets	3,703	3,703
7,272	14,840	Long Term Investments 23 & 38	7,830	16,905
1,026	5,025	Long Term Debtors	3,745	8,870
1,131,779	1,137,898	Long Term Assets	1,138,645	1,145,957
100	100	Short Term Investments	17,836	17 026
		Assets Held for Sale 20	1,270	17,836
3,571	3,571		•	1,270
8,117	1,205		8,349	1,188
75,371	75,792	Short Term Debtors 24	80,781	80,717
37,303	36,849	Cash & Cash Equivalents 25	24,523	23,726
124,462	117,517	Current Assets	132,759	124,737
(67,448)	(67,448)	Short Term Borrowing 26	(23,097)	(23,097)
(50,900)	(50,629)	Short Term Creditors 27	(61,570)	(61,001)
(4,265)	(4,265)	Finance Lease & PFI Creditors 18	(4,590)	(4,590)
(6,080)	(6,080)	Provisions 28	(9,089)	(9,089)
(194)	(194)	Other Short-Term Liabilities	(189)	(189)
(128,887)	(128,616)	Current Liabilities	(98,535)	(97,966)

Group 31 March 2020 £000s	Council 31 March 2020 £000s	Balance Sheet as at 31 March 2021	Notes	Group 31 March 2021 £000s	Council 31 March 2021 £000s
(109,624)	(109,624)	Finance Lease & PFI Creditors	18	(105,076)	(105,076)
(4,015)	(4,015)	Provisions	28	(3,816)	(3,816)
(402,443)	(402,443)	Long Term Borrowing	29	(397,443)	(397,443)
(2,276)	(2,274)	Other Long-Term Liabilities	25	(2,179)	(2,179)
(2,046)	(2,046)	Other Long-Term Creditors	30	(2,003)	(2,003)
(465,490)	(465,490)	Pension Liability	9	(557,920)	(557,920)
(11,974)	(11,974)	Capital Grants Receipts in Advance	13	(10,104)	(10,104)
(997,868)	(997,866)	Long Term Liabilities	10	(1,078,541)	(1,078,541)
(337,000)	(337,000)	Long Term Liabilities		(1,070,341)	(1,070,341)
129,486	128,933	Net Assets		94,328	94,187
		Financed By:			
(101,650)	(101,650)	Useable Reserves	31	(155,323)	(155,323)
(553)	0	Useable Reserves of Group Entity	31	(141)	0
(27,283)	(27,283)	Unuseable Reserves	33	61,136	61,136
(129,486)	(128,933)	Total Reserves		(94,328)	(94,187)

I certify that the Statement of Accounts for the year ended 31 March 2021, required by the Accounts and Audit Regulations 2015 are set out in pages 30 to 36 and that they give a true and fair view of the financial position of the Authority including the Group and its income and expenditure for the year ended 31 March 2021.

Signed:

Janice Gillespie Director of Resources Date: 10 February 2022

3.5 Cash Flow Statement for year ended 31 March 2021

The Cash Flow Statement shows the changes in cash and cash equivalents of the Authority and the Group during the reporting period. The Statement shows how the Authority generates and uses cash and cash equivalents by classifying cash flows as operating, investing and financing activities. The amount of net cash flows arising from operating activities is a key indicator of the extent to which the operations of the Authority are funded by way of taxation and grant income or from the recipients of services provided by the Authority. Investing activities represent the extent to which cash outflows have been made for resources which are intended to contribute to the Authority's future service delivery. Cash flows arising from financing activities are useful in predicting claims on future cash flows by providers of capital (i.e. borrowing) to the Authority.

Group 2019/20	Council 2019/20		Notes	Group 2020/21	Council 2020/21
£000s	£000s			£000s	£000s
700	340	Net surplus/(deficit) on the provision of services		28,637	29,049
68,243	70,145	Adjustments to net surplus/(deficit) on the provision of services for non-cash movements	39	80,976	80,037
(34,951) 33,992	(34,951) 35,534	Adjustments for items included in the net surplus/(deficit) on the provision of services that are investing and financing activities Net cash flows from operating activities	39	(39,486) 70,127	(39,486) 69,600
(20,483)	(22,083)	Net Cash flow from Investing Activities	40	(25,906)	(25,703)
13,557 27,066	13,557 27,008	Net Cash flow from Financing Activities Net increase/(decrease) in cash and cash equivalents	41	(57,001) (12,780)	(57,020) (13,123)
10,237 37,303	9,841 36,849	Cash and cash equivalents at the beginning of the reporting period Cash and cash equivalents at the end of the reporting period	25	37,303 24,523	36,849 23,726

4.0 Index to the Notes to the Financial Statements

The values within the financial statements are disclosed with roundings which are appropriate to their individual presentation. Consequently, the tables in the Statement of Accounts may contain rounding differences.

Note	Title	Page	Not	e Title	Page
1	Accounting Policies	39	16	Related Party Transactions	100
2	Accounting Standards that have been issued	58	17	Audit Costs	101
	but not yet adopted		18	Long Term Contracts – Service Concessions	102
3	Adjustments between Accounting Basis and	59	19	Property, Plant and Equipment	105
	Funding Basis under Regulations		20	Assets Held for Sale	112
4	Expenditure & Funding Analysis and	65	21	Summary of Capital Expenditure and Sources	113
	Segmental Income			of Finance	
5	Nature of Expenses	74	22	Capital Commitments	114
6	Critical Judgements in Applying Accounting	76	23	Long Term Investments	115
	Policies		24	Short Term Debtors	119
7	Assumptions Made About the Future and	77	25	Cash and Cash Equivalents	119
	Other Major Sources of Estimation		26	Short Term Borrowing	120
	Uncertainty		27	Short Term Creditors	120
8	Leasing	79	28	Provisions	121
9	Pension Schemes	80	29	Long Term Borrowing	122
10	Other Operating Expenditure	91	30	Long Term Creditors	123
11	Financing and Investment Income and	91	31	Useable Reserves	123
	Expenditure		32	Reserves & Balances	125
12	Taxation and Non-Specific Grant Income	91	33	Unuseable Reserves	131
13	Grants and Contributions Income	92	34	Contingent Liabilities	138
14	Officers' Remuneration	95	35	School Balances	139
15	Members' Allowances and Expenses	99	36	Deployment of Dedicated Schools Grant	140

Notes to the Accounts

37	National Health Services Act 2006 Pooled	141	52	Housing Capital Expenditure and Financing	196
	Funds and similar arrangements		53	Depreciation for Housing Revenue Account	197
38	Financial Instruments	143		Assets	
39	Notes to the Cash Flow – Operating Activities	152	54	Pension Costs	198
40	Notes to the Cash Flow – Investing Activities	153	55	Capital Charges	198
41	Notes to the Cash Flow – Financing Activities	153	56	Revenue Expenditure Funded from Capital	198
42	Inventories	154		under Statute	
43	Basis of Preparation Note	154	57	Interest	199
44	Prior Period Adjustments	156	58	Capital Charges (Item 8 Debit and Credit)	199
45	Events after the Balance Sheet Date	157		Notes to the Collection Fund	
46	Annual Governance Statement	157	59	Council Tax	202
	Notes to the Housing Revenue Account		60	Business Rates	204
47	Housing Stock	193	61	Precepts, Demands and Shares	204
48	Balance Sheet Valuation	194	62	Distribution of Collection Fund Surplus	205
49	Vacant Possession	194	63	Charges to the Collection Fund	205
50	Rent Arrears and Bad Debt Allowance	195	64	Collection Fund Surplus	205
51	Major Repairs Reserve	196			

Notes to the Accounts

4.1 Explanatory Notes to the Core Financial Statements

1 Accounting Policies

General Principles

Accounting Policies explain the basis for the recognition, measurement and disclosure of transactions and other events in the accounts. They are the principles, bases, conventions, rules and practices applied by the Authority that specify how the effects of transactions and other events are to be reflected in the financial statements through recognising, selecting measurement bases for and presenting assets, liabilities, gains, losses and changes in reserves. The Accounting Policies cover material transactions within the Statement of Accounts.

The Statement of Accounts summarises the Authority's transactions for the 2020/21 financial year and its position at the year-end of 31 March 2021. The Authority is required to prepare an annual Statement of Accounts in accordance with proper accounting practices by the Accounts and Audit Regulations 2015.

These practices primarily comprise the Code of Practice on Local Authority Accounting in the United Kingdom 2020/21 (the Code), supported by International Financial Reporting Standards (IFRS) and statutory guidance issued under section 7 of the 2015 Regulations.

The accounting convention adopted in the Statement of Accounts is principally historical cost, modified by the revaluation of certain categories of non-current assets and financial instruments.

Prior Period Adjustments, Changes in Accounting Policies, Estimates and Errors

Prior period adjustments may arise as a result of a change in accounting policies or to correct a material error. Changes in accounting estimates are accounted for prospectively, i.e., in the current and future years affected by the change and do not give rise to a prior period adjustment.

Changes in accounting policies are only made when required by proper accounting practices or the change provides more reliable or relevant information about the effect of transactions, other events and conditions on the Authority's financial position or financial performance. Where a change is made, it is applied retrospectively (unless stated otherwise) by adjusting opening balances and comparative amounts for the prior period as if the new policy had always been applied.

Material errors discovered in prior period figures are corrected retrospectively by amending opening balances and comparative amounts for the prior period. Generally, the majority of prior period items arise from corrections and adjustments that are the natural result of estimates inherent in the accounting process. Such adjustments constitute normal transactions in the year in which they are identified and are accounted for accordingly.

Accruals of Income and Expenditure (Authority & Group)

Activity is accounted for in the year that it takes place, not simply when cash payments are made or received. In particular:

- Revenue from contracts with service recipients, whether for services or the provision of goods, is recognised when (or as) the goods or services are transferred to the service recipient in accordance with the performance obligations in the contract;
- Supplies are recorded as expenditure when they are consumed – where there is a gap between the date supplies are received and their consumption, they are carried as inventories on the Balance Sheet;
- Expenses in relation to services received (including services provided by employees) are recorded as expenditure when the services are received rather than when payments are made:
- Interest receivable on investments and payable on borrowings is accounted for respectively as income and expenditure on the basis of the effective interest rate for the relevant financial instrument rather than the cash flows fixed or determined by the contract unless the difference is immaterial:
- Where revenue and expenditure have been recognised but cash has not been received or paid, a debtor or creditor for the relevant amount is recorded in the Balance Sheet.
 Where debts may not be settled, the balance of debtors is

- written down and a charge made to revenue for the income that might not be collected; and
- The Authority has an accrual de minimis level of £1,000

Overheads and Support Services

The costs of overheads and support services are shown within the Central Costs line on the Comprehensive Income and Expenditure Statement in accordance with the Authority's arrangements for accountability and financial performance.

Government Grants and Contributions

Whether paid on account, by instalments or in arrears, government grants and third-party contributions and donations are recognised as due to the Authority when there is reasonable assurance that:

- The Authority will comply with the conditions attached to the payments; and
- The grants or contributions will be received.

Amounts recognised as due to the Authority are not credited to the Comprehensive Income and Expenditure Statement until there is reasonable assurance that the conditions attached to the grant or contribution will be satisfied. Conditions are stipulations that specify that the future economic benefits or service potential embodied in the asset acquired using the grant or contribution are required to be consumed by the recipient as specified, or future economic benefits or service potential must be returned to the transferor.

Monies advanced as grants and contributions for which conditions have not been satisfied or for which there is not reasonable assurance that they will be satisfied are carried in the Balance Sheet as creditors (revenue grants) or capital grants receipts in advance (capital grants). When conditions are satisfied or reasonable assurance is achieved, the grant or contribution is credited to the relevant service line (attributable revenue grants and contributions) or Taxation and Non-Specific Grant Income (non-ring-fenced revenue grants and all capital grants) in the Comprehensive Income and Expenditure Statement.

Where capital grants are credited to the Comprehensive Income and Expenditure Statement, they are reversed out of the General Fund Balance in the Movement in Reserves Statement. Where the grant has yet to be used to finance capital expenditure, it is posted to the Capital Grants Unapplied Account. Where it has been applied, it is posted to the Capital Adjustment Account. Amounts in the Capital Grants Unapplied Account are transferred to the Capital Adjustment Account once they have been applied to fund capital expenditure.

Community Infrastructure Levy

The Authority has elected to charge a community infrastructure levy (CIL). The levy is charged on new builds (chargeable developments for the authority) with appropriate planning consent. The Authority charges for and collects the levy, which is a planning charge. The income from the levy will be used to fund a number of infrastructure projects (secondary education, health facilities, green spaces, community facilities and walking and cycling connections) to support the development of the area.

The CIL is received without outstanding conditions; it is therefore recognised at the commencement date of the chargeable development in the Comprehensive Income and Expenditure Statement in accordance with the accounting policy for government grants and contributions set out above. CIL charges will be largely used to fund capital expenditure. However, a proportion of the charges may be used to fund revenue expenditure.

Charges to Revenue for Non-Current Assets

Services, support services and trading accounts are debited with the following amounts to record the cost of holding noncurrent assets during the year:

- Depreciation attributable to the assets used by the relevant service:
- Revaluation and impairment losses on assets used by the service where there are no accumulated gains in the Revaluation Reserve against which the losses can be written off; and
- Amortisation of intangible assets attributable to the service.

The Authority is not required to raise Council Tax to fund depreciation, revaluation and impairment losses or amortisations to General Fund assets. However, it is required to make an annual contribution from revenue towards the reduction in its overall borrowing requirement equal to an amount calculated on a prudent basis determined by the Authority in accordance with statutory guidance, the Minimum Revenue Provision (MRP). Depreciation, revaluation and impairment losses and amortisations are therefore replaced by

MRP in the General Fund Balance, by way of an adjusting transaction with the Capital Adjustment Account in the Movement in Reserves Statement for the difference between the two. The Minimum Revenue Provision policy is approved annually by Council as part of the budget setting process. Under the Item 8 debit and credit determination from April 2017 depreciation for Housing Revenue Accounts assets is calculated in accordance with proper accounting practice and charged to the Housing Revenue Account. Impairment and revaluation adjustments are reversed out of the Housing Revenue Account and will not impact on housing rents.

Depreciation for NTTC is a charge against revenue and cannot be reversed. The charge records the cost of holding the noncurrent asset during the year.

Leases

Leases are classified as finance leases where the terms of the lease transfer substantially all the risks and rewards incidental to ownership of the property, plant or equipment from the lessor to the lessee. All other leases are classified as operating leases.

Where a lease covers both land and buildings, the land and buildings elements are considered separately for classification.

Arrangements that do not have the legal status of a lease but convey a right to use an asset in return for payment are accounted for under this policy where fulfilment of the arrangement is dependent on the use of specific assets.

The Authority as Lessee

Operating Leases

Rentals paid under operating leases are charged to the Comprehensive Income and Expenditure Statement as an expense of the services benefitting from use of the leased property, plant or equipment. Charges are made on a straight-line basis over the life of the lease; even if this does not match the pattern of payments (e.g., there is a rent-free period at the commencement of the lease).

The Authority as Lessor

Operating Leases

Where the Authority grants an operating lease over a property or an item of plant or equipment, the asset is retained in the Balance Sheet. Rental income is credited to the relevant service (Other Operating Expenditure) line in the Comprehensive Income and Expenditure Statement. Rental income is recognised on a straight-line basis over the life of the lease; even if this does not match the pattern of payments (e.g., there is a rent-free period at the commencement of the lease).

Employee Benefits

Benefits Payable during Employment

Short-term employee benefits are those due to be settled within 12 months of the year-end. They include such benefits as wages and salaries, paid annual leave and paid sick leave, bonuses and non-monetary benefits for current employees and are recognised as an expense for services in the year in which employees render service to the Authority. An accrual is made for the cost of holiday entitlements (or any form of leave e.g. time off in lieu, flexi balances) earned by employees but not

taken before the year-end which employees can carry forward into the next financial year.

The accrual is charged to the Surplus or Deficit on the Provision of Services, but then reversed out through the Movement in Reserves Statement so that holiday benefits are charged to revenue in the financial year in which the holiday absence occurs.

Termination Benefits

Termination benefits are amounts payable as a result of a decision by the Authority to terminate an officer's employment before the normal retirement date, or an officer's decision to accept voluntary redundancy and are charged on an accruals basis to the appropriate service or where applicable, to the Central costs line in the Comprehensive Income and Expenditure Statement at the earlier of when the Authority can no longer withdraw the offer of those benefits or when the Authority recognises the costs for a restructuring.

Where termination benefits involve the enhancement of pensions, statutory provisions require the General Fund Balance to be charged with the amount payable by the Authority to the pension fund or pensioner in the year, not the amount calculated according to the relevant accounting standards. In the Movement in Reserves Statement, appropriations are required to and from the Pensions Reserve to remove the notional debits and credits for pension enhancement termination benefits and replace them with debits for the cash paid to the pension fund and pensioners and any such amounts payable but unpaid at the year-end.

<u>Post-Employment Benefits (Retirement Benefits)</u> Employees of the Authority are primarily members of two separate pension schemes:

- The Teachers' Pension Scheme, administered by Capita Teachers' Pensions on behalf of the Department for Education (DfE); and
- The Local Government Pensions Scheme (Tyne and Wear Pension Fund), administered by South Tyneside Council.

Both schemes provide defined benefits to members (retirement lump sums and pensions), earned as employees of the Authority/Schools.

However, the arrangements for the teachers' scheme mean that liabilities for these benefits cannot ordinarily be identified specifically to the Authority. The scheme is therefore accounted for as if it were a defined contribution scheme and no liability for future payments of benefits is recognised in the Balance Sheet. The Commissioning & Asset Management line in the Comprehensive Income and Expenditure Statement is charged with the employer's contributions payable to Teachers' Pensions in the year.

The Local Government Pensions Scheme is accounted for as a defined benefits scheme:

 The liabilities of the Tyne and Wear Pension Fund attributable to the Authority are included in the Balance Sheet on an actuarial basis using the projected unit method – i.e. an assessment of the future payments that will be made in relation to retirement benefits earned to date by employees, based on assumptions about mortality

- rates, employee turnover rates, etc, and projections of projected earnings for current employees; and
- Liabilities are discounted to their value at current prices, using a discount rate based on the indicative rate of return on high quality corporate bonds.

The assets of the Tyne and Wear Pension Fund attributable to the Authority are included in the Balance Sheet at their fair value:

- Quoted securities current bid price;
- Unquoted securities professional estimate;
- Unitised securities current bid price; and
- Property market value.

The change in the net pension's liability is analysed into the following components:

Service cost

- Current service cost the increase in liabilities as a result of years of service earned this year – allocated in the Comprehensive Income and Expenditure Statement to the services for which the employees worked;
- Past service cost the increase in liabilities as a result of a scheme amendment or curtailment whose effect relates to years of service earned in earlier years – debited to the Surplus or Deficit on the Provision of Services in the Comprehensive Income and Expenditure Statement; and

• Net Interest on the net defined benefit liability (asset) i.e. net interest expense for the Authority – the change during the period in the net defined benefit liability (asset) that arises from the passage of time charged to the Financing and Investment Income and Expenditure line of the Comprehensive Income and Expenditure Statement - this is calculated by applying the discount rate used to measure the defined benefit obligation at the beginning of the period to the defined benefit liability (asset) at the beginning of the period – taking into account any changes in the net defined benefit liability (asset) during the period as a result of contribution and benefit payments.

Remeasurements comprising

- The return on plan assets excluding amounts included in net interest on the net defined benefit liability (asset) – charged to the Pensions Reserve as Other Comprehensive Income and Expenditure;
- Actuarial gains and losses changes in the net pensions liability that arise because events have not coincided with assumptions made at the last actuarial valuation or because the actuaries have updated their assumptions – charged to the Pensions Reserve as Other Comprehensive Income and Expenditure; and
- Contributions paid to the Tyne and Wear Pension Fund –
 cash paid as employer's contributions to the pension fund
 in settlement of liabilities; not accounted for as an
 expense.

In relation to retirement benefits, statutory provisions require the General Fund Balance to be charged with the amount payable by the Authority to the pension fund or directly to pensioners in the year, not the amount calculated according to the relevant accounting standards. In the Movement in Reserves Statement, this means that there are appropriations to and from the Pensions Reserve to remove the notional debits and credits for retirement benefits and replace them with debits for the cash paid to the pension fund and pensioners and any such amounts payable but unpaid at the year-end. The negative balance that arises on the Pensions Reserve thereby measures the beneficial impact to the General Fund of being required to account for retirement benefits on the basis of cash flows rather than as benefits are earned by employees.

The notes to the Core Financial Statements provide further details on contributions made.

Discretionary Benefits

The Authority also has restricted powers to make discretionary awards of retirement benefits in the event of early retirements. Any liabilities estimated to arise as a result of an award to any member of staff (including teachers) are accrued in the year of the decision to make the award and accounted for using the same policies as are applied to the Local Government Pension Scheme.

Revenue Expenditure Funded from Capital under Statute (REFCUS)

Expenditure incurred during the year that may be capitalised under statutory provisions but does not result in the creation of a non-current asset has been charged as expenditure to

the relevant service in the Comprehensive Income and Expenditure Statement in the year. Where the Authority has determined to meet the cost of this expenditure from existing capital resources or by borrowing, a transfer in the Movement in Reserves Statement from the General Fund Balance to the Capital Adjustment Account then reverses out the amounts charged so there is no impact on the level of Council Tax.

Property, Plant and Equipment

Assets that have physical substance and are held for use in the production or supply of goods or services, for rental to others, or for administrative purposes and that are expected to be used during more than one financial year are classified as Property, Plant and Equipment.

The freehold and leasehold properties which comprise the Council's portfolio are valued by Capita acting as the Authority's internal Chartered Surveyors.

Recognition

Expenditure on the acquisition, creation or enhancement of Property, Plant and Equipment is capitalised on an accruals basis, provided that it is probable that the future economic benefits or service potential associated with the item will flow to the Authority and the cost of the item can be measured reliably. Expenditure that maintains but does not add to an asset's potential to deliver future economic benefits or service potential (i.e. repairs and maintenance) is charged as an expense when it is incurred.

Measurement

Assets are initially measured at cost, comprising:

- The purchase price; and
- Any costs attributable to bringing the asset to the location and condition necessary for it to be capable of operating in the manner intended by management.

The Authority does not capitalise borrowing costs incurred whilst assets are under construction. The cost of assets acquired other than by purchase is deemed to be its fair value unless the acquisition does not have commercial substance (i.e. it will not lead to a variation in the cash flows of the Authority). In the latter case, where an asset is acquired via an exchange, the cost of the acquisition is the carrying amount of the asset given up by the Authority.

Donated assets are measured initially at fair value. The difference between fair value and any consideration paid is credited to the Taxation and Non-specific Grant Income line of the Comprehensive Income and Expenditure Statement unless the donation has been made conditionally. Until conditions are satisfied, the gain is held in the Donated Assets Account. Where gains are credited to the Comprehensive Income and Expenditure Statement, they are reversed out of the General Fund Balance to the Capital Adjustment Account in the Movement in Reserves Statement.

Assets are then carried in the Balance Sheet using the following measurement bases:

- Infrastructure and community assets
 – depreciated historical cost;
- Dwellings current value, determined using the basis of existing use value for social housing (EUV-SH);
- Council offices current value, determined as the amount that would be paid for the asset in its existing use (existing use value – EUV);
- School buildings current value, but because of their specialist nature, are measured at depreciated replacement cost which is used as an estimate of current value;
- Surplus assets the current value measurement base is fair value, estimated at highest and best use from a market participant's perspective; and,
- All other assets current value, determined as the amount that would be paid for the asset in its existing use (existing use value – EUV).

Where there is no market-based evidence of current value because of the specialist nature of an asset, depreciated replacement cost (DRC) is used as an estimate of current value.

Where non-property assets that have short useful lives or low values (or both), depreciated historical cost basis is used as a proxy for fair value.

Assets under the course of construction are recorded at cost during the construction period. Once the asset becomes operational a valuation is undertaken as relevant to the asset's type.

Assets included in the Balance Sheet at current value are revalued sufficiently regularly to ensure that their carrying amount is not materially different from their current value at the year-end, but as a minimum every five years. Increases in valuations are matched by credits to the Revaluation Reserve to recognise unrealised gains. However, where the increase reverses a revaluation decrease on the same asset that was previously charged to the Surplus or Deficit on Provision of Services, all or part of the revaluation gain is credited to the Surplus or Deficit on Provision of Services up to the amount of the previously recognised loss, net of depreciation that would have been charged had the loss not been recognised.

Where decreases in value are identified, they are accounted for as follows:

- Where there is a balance of revaluation gains for the asset in the Revaluation Reserve, the carrying amount of the asset is written down against that balance (up to the amount of the accumulated gains); or
- Where there is no balance in the Revaluation Reserve or an insufficient balance, the carrying amount of the asset is written down against the relevant service line(s) in the Comprehensive Income and Expenditure Statement.

The Revaluation Reserve contains revaluation gains recognised since 1 April 2007 only, the date of its formal

implementation. Gains arising before that date have been consolidated into the Capital Adjustment Account.

De-Minimis Levels

The Authority has set a de-minimis level for the recognition of capital assets of £0.010m for land, buildings and infrastructure and £0.006m for equipment.

Assets below the de-minimis level are charged to the revenue account i.e. the asset is not included in the balance sheet unless it is part of an overall project costing more than the deminimis level.

The Authority may capitalise particular items of expenditure that are below its de-minimis limit (e.g. because the terms of a grant require it to be applied to capital expenditure), as this brings the Authority back in line with proper practices for the particular item. The treatment of items below the limit in this way has no material impact on the accounts.

Impairment

Assets are assessed at each year-end as to whether there is any indication that an asset may be impaired. Where indications exist and any possible differences are estimated to be material, the recoverable amount of the asset is estimated and, where this is less than the carrying amount of the asset, an impairment loss is recognised for the shortfall.

Where impairment losses are identified, they are accounted for in the following ways:

- Where there is a balance of revaluation gains for the asset in the Revaluation Reserve, the carrying amount of the asset is written down against that balance (up to the amount of the accumulated gains); or
- Where there is no balance in the Revaluation Reserve or an insufficient balance, the carrying amount of the asset is written down against the relevant service line(s) in the Comprehensive Income and Expenditure Statement.

Where an impairment loss is reversed subsequently, the reversal is credited to the relevant service line(s) in the Comprehensive Income and Expenditure Statement, up to the amount of the original loss, adjusted for depreciation that would have been charged if the loss had not been recognised.

Depreciation

Depreciation is provided for on all Property, Plant and Equipment assets by the systematic allocation of their depreciable amounts over their useful lives. An exception is made for assets without a determinable finite useful life (i.e. freehold land, Heritage Assets and certain Community Assets) and assets that are not yet available for use (i.e. assets under construction).

Deprecation is calculated on the following bases:

 Council Dwellings and other buildings – straight-line allocation over the useful life of the property as estimated by the valuer (generally 30-60 years);

- Vehicles, plant, furniture and equipment straight-line allocation over the useful life of the asset (generally 3-10 years); and
- Infrastructure straight-line allocation over the useful life of the asset (generally 10-120 years).

Where an item of Property, Plant and Equipment asset has major components whose cost is significant in relation to the total cost of the item, the components are depreciated separately. For buildings valued over £0.500m consideration will be given as to whether there is any significant part which requires a separate component, such as the roof or any specialist item of plant or equipment.

The land element will continue to be considered as a separate asset with its own valuation which, except in very unusual circumstances, will not be subject to depreciation.

Revaluation gains are also depreciated, with an amount equal to the difference between current value depreciation charged on assets and the depreciation that would have been chargeable based on their historical cost being transferred each year from the Revaluation Reserve to the Capital Adjustment Account.

Disposals and Non-Current Assets Held for Sale

When it becomes probable that the carrying amount of an asset will be recovered principally through a sale transaction rather than through its continuing use, it is reclassified as an Asset Held for Sale. The asset is revalued immediately before reclassification and then carried at the lower of this amount and fair value less costs to sell. Where there is a

subsequent decrease to fair value less costs to sell, the loss is posted to the Other Operating Expenditure line in the Comprehensive Income and Expenditure Statement. Gains in fair value are recognised only up to the amount of any previously recognised losses in the Surplus or Deficit on Provision of Services. Depreciation is not charged on Assets Held for Sale.

If assets no longer meet the criteria to be classified as Assets Held for Sale, they are reclassified back to non-current assets and valued at the lower of their carrying amount before they were classified as held for sale; adjusted for depreciation, amortisation or revaluations that would have been recognised had they not been classified as Assets Held for Sale, and their recoverable amount at the date of the decision not to sell.

Assets that are to be abandoned or scrapped are not reclassified as Assets Held for Sale.

When an asset is disposed of or decommissioned, the carrying amount of the asset in the Balance Sheet (whether Property, Plant and Equipment or Assets Held for Sale) is written off to the Other Operating Expenditure line in the Comprehensive Income and Expenditure Statement as part of the gain or loss on disposal. Receipts from disposals (if any) are credited to the same line in the Comprehensive Income and Expenditure Statement also as part of the gain or loss on disposal (i.e. netted off against the carrying value of the asset at the time of disposal). Any revaluation gains accumulated for the asset in the Revaluation Reserve are transferred to the Capital Adjustment Account.

Amounts received for a disposal in excess of £0.010m are categorised as capital receipts. A proportion of receipts

relating to housing disposals (75% for dwellings, 50% for land and other assets, net of statutory deductions and allowances) is payable to the Government. The balance of receipts is required to be credited to the Capital Receipts Reserve and can then only be used for new capital investment or set aside to reduce the Authority's underlying need to borrow (the Capital Financing Requirement). Receipts are appropriated to the Reserve from the General Fund Balance in the Movement in Reserves Statement. Capital Receipts may also be used under the Flexible Use of Capital Receipts which allows local authorities to fund revenue expenditure incurred to generate ongoing savings.

The written-off value of disposals is not a charge against Council Tax, as the cost of fixed assets is fully provided for under separate arrangements for capital financing. Amounts are appropriated to the Capital Adjustment Account from the General Fund Balance in the Movement in Reserves Statement.

Heritage Assets

Heritage Assets are those assets that are intended to be preserved in trust for future generations because of their cultural, environmental or historical associations.

Recognition and Measurement

Assets have been valued at cost or insurance valuation if this information is readily available. Where neither is obtainable at a cost commensurate with the benefits of doing so the assets are not recognised on the Balance Sheet.

Impairment

The carrying amounts of heritage assets are reviewed where there is evidence of impairment. Any impairment is recognised and measured in accordance with the Authority's general policy on impairment.

Disposals

Disposal proceeds are disclosed separately and accounted for in accordance with the statutory accounting requirements relating to capital receipts.

The Authority's museums are included and accounted for as operational assets within Property, Plant and Equipment.

Investment Property

Investment Properties are those that are used solely to earn rentals and/or for capital appreciation. The definition is not met if the property is used in any way to facilitate the delivery of services or production of goods or is held for sale.

Investment Properties are measured initially at cost and subsequently at fair value, based on the price that would be received from the sale of the property in an orderly transaction between market participants at the measurement date. Properties are not depreciated but are revalued annually according to market conditions at the year-end. Gains and losses on revaluation are posted to the Financing and Investment Income and Expenditure line in the Comprehensive Income and Expenditure Statement.

The same treatment is applied to gains and losses on disposal. Rentals received in relation to Investment Properties are credited to the Financing and Investment Income line and result in a gain for the General Fund Balance. However, revaluation and disposal gains and losses are not permitted by statutory arrangements to have an impact on the General Fund Balance. The gains and losses are therefore reversed out of the General Fund Balance in the Movement in Reserves Statement and posted to the Capital Adjustment Account and (for any sale proceeds greater than £0.010m) the Capital Receipts Reserve.

Intangible Assets

Expenditure on non-monetary assets that do not have physical substance but are controlled by the Authority as a result of past events (e.g. software licences) is capitalised when it is expected that future economic benefits or service potential will flow from the intangible asset to the Authority.

Internally generated assets are capitalised where it is demonstrable that the project is technically feasible and is intended to be completed (with adequate resources being available) and the Authority will be able to generate future economic benefits or deliver service potential by being able to sell or use the asset. Expenditure is capitalised where it can be measured reliably as attributable to the asset and is restricted to that incurred during the development phase (research expenditure cannot be capitalised).

Intangible assets are measured initially at cost. Amounts are only revalued where the fair value of the assets held by the Authority can be determined by reference to an active market.

In practice, no intangible asset held by the Authority meets this criterion, and they are therefore carried at amortised cost. The depreciable amount of an intangible asset is amortised over its useful life to the relevant services in the Comprehensive Income and Expenditure Statement. An asset is tested for impairment whenever there is an indication that the asset might be impaired – any losses recognised are posted to the relevant services in the Comprehensive Income and Expenditure Statement. Any gain or loss arising on the disposal or abandonment of an intangible asset is posted to the Other Operating Expenditure line in the Comprehensive Income and Expenditure Statement.

Where expenditure on intangible assets qualifies as capital expenditure for statutory purposes, amortisation, impairment losses and disposal gains and losses are not permitted to have an impact on the General Fund Balance. The gains and losses are therefore reversed out of the General Fund Balance in the Movement in Reserves Statement and posted to the Capital Adjustment Account and (for any sale proceeds greater than £0.010m) the Capital Receipts Reserve.

Interests in Companies and Other Entities

The Authority has a material interest in the North Tyneside Trading Company Limited and its subsidiary companies. As a result of this, the financial statements of the group will be consolidated with the Authority's accounts and group accounts will be prepared for 2020/21.

The Authority does not have any other material interests in companies and other entities that have the nature of subsidiaries, associates and jointly controlled entities that require consolidation within the group accounts and so these

are recorded as financial assets at cost, less any provision for losses.

Cash and Cash Equivalents

Cash is represented by cash in hand and deposits with financial institutions repayable without penalty on notice of not more than 24 hours. Cash equivalents are investments that mature in three months or less from the date of acquisition and that are readily convertible to known amounts of cash with insignificant risk of change in value.

In the Cash Flow Statement, cash and cash equivalents are shown net of bank overdrafts that are repayable on demand and form an integral part of the Authority's cash management.

Private Finance Initiative (PFI) and Similar Contracts

PFI and similar contracts are agreements to receive services, where the responsibility for making available the property, plant and equipment needed to provide the services passes to the PFI contractor. As the Authority is deemed to control the services that are provided under its PFI schemes, and as ownership of the property, plant and equipment will normally pass to the Authority at the end of the contracts, the Authority carries the assets used under the contracts on its Balance Sheet as part of Property, Plant and Equipment (See Note 19).

The original recognition of these assets at fair value (based on the cost to purchase the property, plant and equipment) was balanced by the recognition of a liability for amounts due to the scheme operator to pay for the capital investment. Non-current assets recognised on the Balance Sheet are revalued and depreciated in the same way as property, plant and equipment owned by the Authority.

The amounts payable to the PFI operators each year are analysed into five elements:

- Fair value of the services received during the year debited to the relevant service in the Comprehensive Income and Expenditure Statement;
- Finance cost an interest charge on the outstanding Balance Sheet liability, debited to the Financing and Investment Income and Expenditure line in the Comprehensive Income and Expenditure Statement;
- Contingent rent increases in the amount to be paid for the property arising during the contract, debited to the Financing and Investment Income and Expenditure line in the Comprehensive Income and Expenditure Statement;
- Payment towards liability applied to write down the Balance Sheet liability towards the PFI operator (the profile of write-downs is calculated using the same principles as for a finance lease); and
- Lifecycle replacement costs proportion of the amount's payable is posted to the Balance Sheet as a prepayment and then recognised as additions to Property, Plant and Equipment or revenue expenditure in the relevant service line of the Comprehensive Income and Expenditure Statement when the relevant works are eventually carried out.

Financial Instruments

Financial Liabilities

Financial liabilities are recognised on the Balance Sheet when the Authority becomes a party to the contractual provisions of a financial instrument and are initially measured at fair value and are carried at their amortised cost. Annual charges to the Financing and Investment Income and Expenditure line in the Comprehensive Income and Expenditure Statement for interest payable are based on the carrying amount of the liability, multiplied by the effective rate of interest for the instrument. The effective interest rate is the rate that exactly discounts estimated future cash payments over the life of the instrument to the amount at which it was originally recognised.

For most of the borrowings that the Authority has, this means that the amount presented in the Balance Sheet is the outstanding principal repayable (plus accrued interest); and interest charged to the CIES is the amount payable for the year according to the loan agreement.

Where premiums and discounts have been charged to the CIES, regulations allow the impact on the General Fund Balance to be spread over future years. The Authority has a policy of spreading the gain or loss over the term that was remaining on the loan against which the premium was payable or discount receivable (maximum 10 years) when it was repaid. The reconciliation of amounts charged to the CIES to the net charge required against the General Fund Balance is managed by a transfer to or from the Financial Instruments Adjustment Account in the Movement in Reserves Statement.

Financial Assets

Financial assets are classified based on a classification and measurement approach that reflects the business model for holding the financial assets and their cashflow characteristics. There are three main classes of financial assets measured at:

- amortised cost
- fair value through profit or loss (FVPL), and
- fair value through other comprehensive income (FVOCI)

The Authority's business model is to hold investments to collect contractual cash flows. Financial assets are therefore classified as amortised cost, except for those whose contractual payments are not solely payment of principal and interest (i.e. where the cash flows do not take the form of a basic debt instrument).

Financial Assets Measured at Amortised Cost

Financial assets measured at amortised cost are recognised on the Balance Sheet when the Authority becomes a party to the contractual provisions of a financial instrument and are initially measured at fair value. They are subsequently measured at their amortised cost. Annual credits to the Financing and Investment Income and Expenditure line in the Comprehensive Income and Expenditure Statement (CIES) for interest receivable are based on the carrying amount of the asset multiplied by the effective rate of interest for the instrument. For most of the financial assets held by the Authority, this means that the amount presented in the Balance Sheet is the outstanding principal receivable (plus accrued interest) and interest credited to the CIES is the amount receivable for the year in the loan agreement.

Any gains and losses that arise on the derecognition of an asset are credited or debited to the Financing and Investment Income and Expenditure line in the CIES.

Expected Credit Loss Model

The Authority recognises expected credit losses on all of its financial assets held at amortised cost or where relevant FVOCI, either on a 12-month or lifetime basis. The expected credit loss model also applies to lease receivables and contract assets. Only lifetime losses are recognised for trade receivables (debtors) held by the Authority.

Impairment losses are calculated to reflect the expectation that the future cash flows might not take place because the borrower could default on their obligations. Credit risk plays a crucial part in assessing losses. Where risk has increased significantly since an instrument was initially recognised, losses are assessed on a lifetime basis. Where risk has not increased significantly or remains low, losses are assessed on the basis of 12 month expected losses.

<u>Financial Assets Measured at Fair Value through Profit of Loss</u> (FVPL)

Financial assets that are measured at FVPL are recognised on the Balance Sheet when the Authority becomes a party to the contractual provisions of a financial instrument and are initially measured and carried at fair value. Fair value gains and losses are recognised as they arrive in the Surplus or Deficit on the Provision of Services.

The fair value measurements of the financial assets are based on the following techniques:

- instruments with quoted market prices the market price
- other instruments with fixed and determinable payments discounted cash flow analysis.

The inputs to the measurement techniques are categorised in accordance with the following three levels:

- Level 1 inputs quoted prices (unadjusted) in active markets for identical assets that the Authority can access at the measurement date.
- Level 2 inputs inputs other than quoted prices included within Level 1 that are observable for the asset, either directly or indirectly.
- Level 3 inputs unobservable inputs for the asset.

Any gains and losses that arise on the derecognition of the asset are credited or debited to the Financing and Investment Income and Expenditure line in the Comprehensive Income and Expenditure Statement.

The Authority has designated its investments in equity instruments to FVOCI for shares held in Newcastle International Airport Limited and North Tyneside Trading Company. This designation once made is irrevocable. The treatment of equity instruments measured at FVOCI is in line with that described in the accounting policy for FVPL.

<u>Financial Assets Measured at Fair Value through Other</u> <u>Comprehensive Income (FVOCI)</u>

Financial assets that are measured at FVOCI are recognised on the balance sheet when the authority becomes a party to the contractual provisions of a financial instrument and are initially measured and carried at fair value. Fair value gains and losses are recognised as they arise in other comprehensive income.

Provisions and Contingent Liabilities

Provisions

Provisions are made where an event has taken place that gives the Authority a legal or constructive obligation that probably requires settlement by a transfer of economic benefits or service potential, and a reliable estimate can be made of the amount of the obligation. For instance, the Authority may be involved in a court case that could eventually result in the making of a settlement or the payment of compensation.

Provisions are charged as an expense to the appropriate service line in the Comprehensive Income and Expenditure Statement in the year that the Authority becomes aware of the obligation and are measured at the best estimate at the Balance Sheet date of the expenditure required to settle the obligation, taking into account relevant risks and uncertainties. When payments are eventually made, they are charged to the provision carried in the Balance Sheet. Estimated settlements are reviewed at the end of each financial year – where it becomes less than probable that a transfer of economic benefits will now be required (or a lower settlement than anticipated is made), the provision is reversed and credited back to the relevant service.

Where some or all of the payment required to settle a provision is expected to be recovered from another party (e.g.

from an insurance claim), this is only recognised as income for the relevant service if it is virtually certain that reimbursement will be received if the Authority settles the obligation.

Contingent Liabilities

A contingent liability arises where an event has taken place that gives the Authority a possible obligation whose existence will only be confirmed by the occurrence or otherwise of uncertain future events not wholly within the control of the Authority. Contingent liabilities also arise in circumstances where a provision would otherwise be made but either it is not probable that an outflow of resources will be required, or the amount of the obligation cannot be measured reliably. Contingent liabilities are not recognised in the Balance Sheet but disclosed in a note to the accounts.

Reserves

The Authority sets aside specific amounts as reserves for future policy purposes or to cover contingencies. The nature of the Authority's main reserves and balances are shown in Note 32 to the Core Financial Statements. Reserves are created by appropriating amounts out of the General Fund Balance in the Movement in Reserves Statement.

When expenditure to be financed from a reserve is incurred, it is charged to the appropriate service within the Surplus or Deficit on the Provision of Services in the Comprehensive Income and Expenditure Statement. The reserve is then appropriated back into the General Fund Balance in the Movement in Reserves Statement so that there is no net charge against Council Tax for the expenditure.

Certain reserves are kept to manage the accounting processes for non-current assets, financial instruments, retirement and employee benefits and do not represent useable resources for the Authority – these reserves are explained in the relevant policies.

Estimation Techniques

Estimation techniques are the methods adopted to arrive at estimated monetary amounts for the values of assets, liabilities, gains and losses and changes in reserves in situations where there is uncertainty as to their exact value. Estimation techniques have been used to determine provisions (including redundancy payments and equal pay), reserves, pension liabilities and Business Rate Appeals, as there is uncertainty over the monetary amounts. Except where specified in the CIPFA Code, the Authority has determined the estimation techniques that most closely reflect the economic reality of the transactions.

Collection Fund Statement

Council Tax and Business Rates income included in the Comprehensive Income and Expenditure Statement is the accrued income for the year. However, regulations determine the amount of Council Tax and Business Rates that must be included in the Authority's General Fund. Therefore, the difference between the income included in the Comprehensive Income and Expenditure Statement and the amount required by regulation to be credited to the General Fund will be taken to the Collection Fund Adjustment Account and included as a reconciling item in the General Fund Balance Movement in Reserves Statement.

The Balance Sheet includes the Authority's share of the end of year balances in respect of Council Tax and Business Rates relating to arrears, impairment allowances for doubtful debts, overpayments and prepayments and arrears.

Events after the Reporting Period

Events after the balance sheet date are those events, both favourable and unfavourable, that occur between the end of the reporting period and the date when the Statement of Accounts is authorised for issue. Two types of events can be identified:

- Those that provide evidence of conditions that existed at the end of the reporting period – the Statement of Accounts is adjusted to reflect such events; and
- Those that are indicative of conditions that arose after the reporting period – the Statement of Accounts is not adjusted to reflect such events, but where a category of events would have a material effect, disclosure is made in the notes of the nature of the events and their estimated financial effect.

Events taking place after the date of authorisation for issue are not reflected in the Statement of Accounts.

Joint Arrangements

Joint operations are arrangements where the parties that have joint control of the arrangement have rights to the assets and obligations for the liabilities relating to the arrangement. The activities undertaken by the Authority in conjunction with other joint operators involve the use of the assets and resources of those joint operators. In relation to its interest in a joint operation, the Authority as a joint operator recognises:

- Its assets, including its share of any assets held jointly;
- Its liabilities, including its share of any liabilities incurred jointly;
- Its revenue from the sale of its share of the output arising from the joint operation;
- Its share of the revenue from the sale of the output by the joint operation; and
- Its expenses, including its share of any expenses incurred jointly.

Where the Authority has entered into a pooled budget arrangement under Section 75 of the National Health Service Act 2006, the Authority accounts for its share of the assets, liabilities, income and expenditure arising from the activities of the pooled budget, identified in accordance with the pooled budget agreement. The Authority only accounts for its share of the assets, liabilities, revenue and expenses of the arrangement.

Value Added Tax (VAT) (Authority & Group)

Income and Expenditure excludes any amounts related to VAT, as all VAT collected is payable to HM Revenue & Customs and all VAT paid is recoverable from it.

Fair Value measurement

The Authority measures some of its non-financial assets such as surplus assets, assets held for sale and investment

properties and some of its financial instruments such as equity shareholdings at fair value at each reporting date. Fair value is the price that would be received to sell an asset or paid to transfer a liability in an orderly transaction between market participants at the measurement date. The fair value measurement assumes that the transaction to sell the asset or transfer the liability takes place either:

- in the principal market for the asset or liability; or
- in the absence of a principal market, in the most advantageous market for the asset or liability.

The Authority measures the fair value of an asset or liability using the assumptions that market participants would use when pricing the asset or liability, assuming that market participants act in their economic best interest.

When measuring the fair value of a non-financial asset, the Authority takes into account a market participant's ability to generate economic benefits by using the asset in its highest and best use or by selling it to another market participant that would use the asset in its highest and best use.

The Authority uses valuation techniques that are appropriate in the circumstances and for which sufficient data is available, maximising the use of relevant observable inputs and minimising the use of unobservable inputs.

Inputs to the valuation techniques in respect of assets and liabilities for which fair value is measured or disclosed in the Authority's financial statements are categorised within the fair value hierarchy, as follows:

 Level 1 – quoted prices (unadjusted) in active markets for identical assets or liabilities that the authority can access at the measurement date;

- Level 2 inputs other than quoted prices included within Level 1 that are observable for the asset or liability, either directly or indirectly; or
- Level 3 unobservable inputs for the asset or liability.

Schools

The Code of Practice on Local Authority Accounting in the United Kingdom confirms that the balance of control for local authority-maintained schools (i.e. those categories of school identified in the School Standards and Framework Act 1998, as amended) lies with the local authority. The Code also stipulates that those schools' assets, liabilities, reserves and cash flows are recognised in the local authority financial statements. Therefore, schools' transactions, cash flows and balances are recognised in each of the financial statements of the Authority as if they were the transactions, cash flows and balances of the Authority.

Trust Schools

In accordance with accounting guidance land and buildings leased to the foundation trust are not included on the Authority's Balance Sheet.

Voluntary Aided Schools

Land and buildings owned by diocesan authorities are not included on the Authority's Balance Sheet.

Academy Schools

Land and buildings transferred to an Academy are removed from the Authority's Balance Sheet in the year that the transfer takes place.

2 Accounting Standards that have been issued but not yet adopted

The Code of Practice on Local Authority Accounting in the United Kingdom 2020/21 has introduced changes in accounting policy which will be required from 1 April 2021 and may require retrospective application. The accounting policies have been reviewed and it has been concluded that the changes will not have a material impact on the Statement of Accounts.

The changes that have been introduced are in relation to the following International Financial Reporting Standard (IFRS) statements:

Accounting Policies

Paragraph 3.3.2.13 of the Code requires changes in accounting policy to be applied retrospectively unless alternative transitional arrangements are specified in the Code. Paragraph 3.3.4.3 requires an authority to disclose information relating to the impact of an accounting change that will be required by a new standard that has been issued but not yet adopted by the Code for the relevant financial year. There have been no changes in accounting policies introduced by the Authority in 2020/21 and this amended standard will not have an effect on the financial statements.

IAS 8 Accounting Policies, Changes in Accounting Estimates and Errors

IAS 8 has been adapted to limit the impact of standards that have been issued but not yet adopted to those listed in the 2021/22 Code of Practice. This excludes IFRS 16 Leases and IFRS 17 Insurance Contracts from being

included in these reporting requirements. The standards shown below, depending on their impact on the Authority, may need to be disclosed.

The standards introduced by the 2021/22 Code and relevant for additional disclosure that will be required in the 2020/21 financial statements are:

- (a) Definition of a Business: Amendments to IFRS 3 Business Combinations:
- (b) Interest Rate Benchmark Reform: Amendments to IFRS 9, IAS 39, and IFRS7; and
- (c) Interest Rate benchmark Reform Phase 2 Amendments to IFRS 9, IAS 39, IFRS 4 and IFRS 16.

These amendments are mainly concerned with private sector accounting and reporting and are not expected to impact on the Authority.

3 Adjustments between Accounting Basis and Funding Basis under Regulations

This note details the adjustments that are made to the Total Comprehensive Income & Expenditure figure recognised by the Authority in the year in accordance with proper accounting practice to the resources that are specified by statutory provisions as being available to the Authority to meet future capital and revenue expenditure together with movements in reserves under statute.

Hasabla Basamiaa

	Useable Reserves					
	General	Housing	Capital	Major	Capital	Movement in
	Fund	Revenue	Receipts	Repairs	Grants	Unuseable
2020/21	Balances	Account	Reserve	Reserve	Unapplied	Reserves
	£000s	£000s	£000s	£000s	£000s	£000s
Adjustments to the Revenue Resources Amounts by which income and expenditure included in the Comprehensive Income & Expenditure Statement are different from revenue for the year calculated in accordance with statutory requirements:						
 Pensions Costs (transferred to (or from) the Pensions Reserve) - Note 33(d) 	(22,640)	(3,550)	0	0	0	26,190
 Financial Instruments (transferred to the Financial Instruments Adjustment Account) Note 33(c) 	33	0	0	0	0	(33)
 Council Tax and NDR (transfers to or from the Collection Fund) - Note 33(f) 	(15,720)	0	0	0	0	15,720
 Holiday Pay (transferred to the Accumulated Absences Reserve) - Note 33(g) 	2,155	82	0	0	0	(2,237)
 Reversal of entries included in the Surplus or Deficit on the Provision of Services in relation to capital expenditure 	(5,289)	(18,028)	0	0	(18,587)	41,904
Total Adjustments to Revenue Resources	(41,461)	(21,496)	0	0	(18,587)	81,544

Adjustments between Revenue and Capital Resources

Transfer of non-current asset sale proceeds from revenue to the Capital Receipts Reserve

Payments to the government housing receipts pool (funded by a transfer from the Capital Receipts Reserve)

Posting of Housing Revenue Account resources from revenue to the Major Repairs Reserve - Note 51

Statutory/Voluntary provision for the repayment of debt (transfer from the Capital Adjustment Account) – Note 33(b)

Capital expenditure financed from revenue balances (transfer to the Capital Adjustment Account) – Note 33(b)

Total Adjustments between Revenue and Capital Resources

	Use	able Reserv	res		
General Fund Balances £000s	Housing Revenue Account £000s	Capital Receipts Reserve £000s	Major Repairs Reserve £000s	Capital Grants Unapplied £000s	Movement in Unuseable Reserves £000s
3,229	5,637	(8,866)	0	0	0
(1,874)	0	1,874	0	0	0
0	12,372	0	(12,372)	0	0
18,982	6,042	2,849	0	0	(27,873)
1,969	12,128	0	0	0	(14,097)
22,306	36,179	(4,143)	(12,372)	0	(41,970)

Adjustments to Capital Resources

Use of the Capital Receipts Reserve to finance capital expenditure – Note 33(b)

Use of the Major Repairs Reserve to finance capital expenditure – Note 51

Application of capital grants to finance capital expenditure – Note 33(b)

Total Adjustments to Capital Resources

TOTAL ADJUSTMENTS

	Useable Reserves						
General Fund Balances £000s	Housing Revenue Account £000s	Capital Receipts Reserve £000s	Major Repairs Reserve £000s	Capital Grants Unapplied £000s	Movement in Unuseable Reserves £000s		
0	0	3,377	0	0	(3,377)		
0	0	0	7,102	0	(7,102)		
0	0	0	0	4,471	(4,471)		
0	0	3,377	7,102	4,471	(14,950)		
(19,155)	14,683	(766)	(5,270)	(14,116)	24,624		

Adjustments to the Revenue Resources

Amounts by which income and expenditure included in the Comprehensive Income & Expenditure Statement are different from revenue for the year calculated in accordance with statutory requirements:

- Pensions Costs transferred to or from the Pensions Reserve) – Note 33(d)
- Financial Instruments (transferred to the Financial Instruments Adjustment Account) Note 33(c)
- Council Tax and NDR (transfers to or from the Collection Fund) – Note 33(f)
- Holiday Pay (transferred to the Accumulated Absences Reserve) – Note 33(g)
- Reversal of entries included in the Surplus or Deficit on the Provision of Services in relation to capital expenditure

Total Adjustments to Revenue Resources

	Use	able Reserv	res		
General Fund Balances	Housing Revenue Account	Capital Receipts Reserve	Major Repairs Reserve	Capital Grants Unapplied	Movement in Unuseable Reserves
£000s	£000s	£000s	£000s	£000s	£000s
(13,494)	(3,988)	0	0	0	17,482
33	0	0	0	0	(33)
(1,138)	0	0	0	0	1,138
(2,549)	(971)	0	0	0	3,520
(547)	(26,498)	0	0	(4,865)	31,910
(17,695)	(31,457)	0	0	(4,865)	54,017

Adjustments between Revenue and Capital Resources

Transfer of non-current asset sale proceeds from revenue to the Capital Receipts Reserve

Payments to the government housing receipts pool (funded by a transfer from the Capital Receipts Reserve)

Posting of Housing Revenue Account resources from revenue to the Major Repairs Reserve – Note 51

Statutory/Voluntary provision for the repayment of debt (transfer from the Capital Adjustment Account) – Note 33(b)

Capital expenditure financed from revenue balances (transfer to the Capital Adjustment Account) – Note 33(b)

Total Adjustments between Revenue and Capital Resources

	Use	able Reserv	/es		
General Fund Balances £000s	Housing Revenue Account £000s	Capital Receipts Reserve £000s	Major Repairs Reserve £000s	Capital Grants Unapplied £000s	Movement in Unuseable Reserves £000s
673	6,295	(6,968)	0	0	0
(1,874)	0	1,874	0	0	0
0	12,401	0	(12,401)	0	0
17,261	3,895	3,003	0	0	(24,159)
1,074	12,012	0	0	0	(13,086)
17,134	34,603	(2,091)	(12,401)	0	(37,245)

Adjustments to Capital Resources

Use of the Capital Receipts Reserve to finance capital expenditure – Note 33(b)

Use of the Major Repairs Reserve to finance capital expenditure – Note 51

Application of capital grants to finance capital expenditure – Note 33(b)

Total Adjustments to Capital Resources

TOTAL ADJUSTMENTS

	Useable Reserves					
General Fund Balances £000s	Housing Revenue Account £000s	Capital Receipts Reserve £000s	Major Repairs Reserve £000s	Capital Grants Unapplied £000s	Movement in Unuseable Reserves £000s	
0	0	357	0	0	(357)	
0	0	0	10,800	0	(10,800)	
0	0	0	0	6,018	(6,018)	
0	0	357	10,800	6,018	(17,175)	
(561)	3,146	(1,734)	(1,601)	1,153	(403)	

4(a) Expenditure and Funding Analysis

The Expenditure and Funding Analysis is in relation to the Council only as the objective of the statement is to demonstrate to council tax (and rent) payers how the funding available to the Authority (i.e. government grants, rents, council tax and business rates) for the year has been used in providing services in comparison with those resources consumed or earned by authorities in accordance with generally accepted accounting practices. The Expenditure and Funding Analysis also shows how this expenditure is allocated for decision making purposes between the Authority's services. Income and expenditure accounted for under generally accepted accounting practices is presented more fully in the Comprehensive Income and Expenditure Statement.

Adjustments to remove the internal charging within services have been made to the net expenditure chargeable to the General Fund and HRA balances. This is to ensure that the true expenditure and income figures to the Authority are used within the statutory accounts. Therefore, there is a difference between the figures shown in the first column below for each service and those shown in Table 1 on page 9 within the Narrative Statement.

Chief Executive Office
Commissioning & Asset Management
Corporate Strategy
Environment, Housing & Leisure
Health, Education, Care & Safeguarding
Housing Revenue Account
Law & Governance
Regeneration & Economic Development
Resources
Central Costs (including support services)
Net Cost of Services
Other Income & Expenditure
(Surplus)/Deficit on provision of service

Opening General Fund & HRA Balance

Closing General Fund and HRA Balance

Transfers to Earmarked Reserves

Surplus on General Fund & HRA Balance in Year

Net Expenditure Chargeable to the GF and HRA Balances (After adjustments for Internal Charging) £000s	Adjustments between Funding and Accounting Basis	Net Expenditure in Comprehensive Income & Expenditure Statement
(216)	43	(173)
2,596	11,788	14,384
713	270	983
26,295	19,884	46,179
69,342	6,003	75,345
(11,164)	(15,672)	(26,836)
396	343	739
1,274	4,035	5,309
795	2,890	3,685
62,865	(37,563)	25,302
152,896	(7,979)	144,917
(186,415)	12,449	(173,966)
(33,519)	4,470	(29,049)

(14,969) (33,521) 32,768 (15,722)

Adjustments to the General Fund and HRA Balances to arrive at the Comprehensive Income & Expenditure Statement Amounts

Adjustments for capital purposes - this column adds in depreciation and impairment and revaluation gains and losses in the services line, and for:

- Other Operating Expenditure adjusts for capital disposals with a transfer of income on disposal of assets and the amounts written off for those assets;
- Financing and Investment Income & Expenditure the statutory charges for capital i.e. Minimum Revenue Provision and other
 revenue contributions are deducted from other income and expenditure as these are not chargeable under generally accepted
 accounting practices; and
- Taxation and non-specific grant income and expenditure capital grants are adjusted for income not chargeable under generally accepted accounting practices. Revenue grants are adjusted from those receivable in the year to those receivable without conditions or for which conditions were satisfied throughout the year. The Taxation and non-specific grant income and expenditure line is credited with capital grants receivable in the year without conditions or for which conditions were satisfied in the year.

Net Change for Pension Adjustments – net change for the removal of pension contributions and the addition of IAS 19 Employee Benefit pension related expenditure and income:

- For Services this represents the removal of the employer pension contributions made by the Authority as allowed by statute and the replacement with current service costs and past service costs; and
- For Financing and Investment Income & Expenditure the net interest on the defined benefit liability is charged to the CIES.

Other differences between amounts debited/credited to the CIES and amounts payable/receivable to be recognised under statue and include:

- For services this includes adjustments made from accruing compensated absences earned but not taken in the year;
- For Financing and Investment Income & Expenditure the adjustments relate to the timing differences for premiums and discounts; and

• The charge under Taxation and non-specific grant income and expenditure represents the difference between what is chargeable under statutory regulations for Council Tax and NDR that was projected to be received at the start of the year and the income recognised under generally accepted accounting practices in the Code. This is a timing difference as any difference will be brought forward in future Surpluses or Deficits on the Collection Fund.

Chief Executive Office
Commissioning & Asset Management
Corporate Strategy
Environment, Housing & Leisure
Health, Education, Care & Safeguarding
Housing Revenue Account
Law & Governance
Regeneration & Economic Development
Resources
Central Costs (including support services)
Net Cost of Services
Other Operating Expenditure
Financing & Investment Income & Expenditure

Difference between General Fund and HRA (surplus)/deficit and Comprehensive Income & Expenditure Statement (surplus)/deficit

Taxation & Non-Specific Grant Income

Adjs for Capital Purposes	Pension Adjs	Other Adjs	Total Adjs
£000s	£000s	£000s	£000s
0	39	4	43
7,750	6,121	(2,083)	11,788
0	242	28	270
17,381	2,693	(190)	19,884
937	5,064	2	6,003
(17,949)	2,359	(82)	(15,672)
0	304	39	343
3,904	125	6	4,035
2,387	463	40	2,890
(35,859)	(1,671)	(33)	(37,563)
(21,449)	15,739	(2,269)	(7,979)
7,539	0	1,874	9,413
0	10,450	0	10,450
(23,134)	0	15,720	(7,414)
(37,044)	26,189	15,325	4,470

Chief Executive Office
Commissioning & Asset Management
Corporate Strategy
Environment, Housing & Leisure
Health, Education, Care & Safeguarding
Housing Revenue Account
Law & Governance
Regeneration & Economic Development
Resources
Central Costs (Includes support services)
Net Cost of Services
Other Income & Expenditure
(Surplus)/Deficit on provision of service

Net Expenditure Chargeable to the GF and HRA Balances (After adjustments for Internal Charging)	Adjustments between Funding and Accounting Basis	Net Expenditure in Comprehensive Income & Expenditure Statement
£000s	£000s	£000s
(191)	41	(150)
10,734	17,607	28,341
704	244	948
26,043	17,276	43,319
65,351	6,301	71,652
(9,481)	(8,497)	(17,978)
420	339	759
1,404	450	1,854
920	1,467	2,387
41,684	(33,352)	8,332
137,588	1,876	139,464
(135,343)	(4,461)	(139,804)
2,245	(2,585)	(340)

Opening General Fund & HRA Balance	(15,707)
Deficit on General Fund & HRA Balance in Year	2,245
Transfers to Earmarked Reserves	(1,507)
Closing General Fund and HRA Balance	(14,969)

Adjustments to the General Fund and HRA Balances to arrive at the Comprehensive Income & Expenditure Statement Amounts

2019/20	Adjustments for Capital Purposes	Pension Adjustments	Other Adjustments	Total Adjustments
	£000s	£000s	£000s	£000s
Chief Executive Office	0	43	(2)	41
Commissioning & Asset Management	11,787	3,981	1,839	17,607
Corporate Strategy	0	235	9	244
Environment, Housing & Leisure	13,658	3,006	612	17,276
Health, Education, Care & Safeguarding	754	5,425	122	6,301
Housing Revenue Account	(13,456)	3,987	972	(8,497)
Law & Governance	0	347	(8)	339
Regeneration & Economic Development	323	138	(11)	450
Resources	1,036	443	(12)	1,467
Central Costs (includes support services)	(23,212)	(10,107)	(33)	(33,352)
Net Cost of Services	(9,110)	7,498	3,488	1,876
Other Operating Expenditure	5,671	0	1,874	7,545
Financing & Investment Income & Expenditure	0	9,983	0	9,983
Taxation & Non-Specific Grant Income	(23,128)	0	1,139	(21,989)
Difference between General Fund and HRA (surplus)/deficit and Comprehensive Income & Expenditure Statement (surplus)/deficit	(26,567)	17,481	6,501	(2,585)
Exponential o otatomont (our place), acrioit	(20,001)	17,701	0,001	(2,000)

4(b) Segmental Income

This note contains revenue received from external customers in relation to front line services such as car parking, leisure, catering and housing rents and is analysed on a segmental basis below:

2019/20		2020/21
£000s		£000s
(86)	Chief Executive Office	(139)
(10,071)	Commissioning & Asset Management	(6,808)
(219)	Corporate Strategy	(167)
(18,583)	Environment, Housing & Leisure	(11,860)
(16,973)	Health, Education, Care & Safeguarding	(16,986)
(61,297)	Housing Revenue Account	(63,782)
(690)	Law & Governance	(396)
(310)	Regeneration and Economic Development	(125)
(1,249)	Resources	(1,679)
(1,549)	Central Costs (including support services)	(1,326)
(111,027)	Total - Authority	(103,268)
(201)	North Tyneside Trading Company	(252)
(111,228)	Total - Group	(103,520)

The variations against Commissioning & Asset Management and Environment, Housing & Leisure have arisen due to the impact of the COVID-19 pandemic which resulted in leisure facilities and schools closing with a subsequent reduction in income from customers.

Total

5 Nature of Expenses

The analysis of income and expenditure by service on the face of the Comprehensive Income and Expenditure Statement is on the basis of budget reports analysed by Cabinet. The following analysis provides a breakdown of the figures in the Comprehensive Income and Expenditure Statement by subjective category.

Cost of

Other Income &

2020/21

	Services	Expenditure	
	£000s	£000s	£000s
Fees and Charges	(136,752)	0	(136,752)
Government Grants & Contributions	(342,620)	(50,017)	(392,637)
Support Services & Recharges	(20,999)	0	(20,999)
Interest and Investment Income	0	(310)	(310)
Income in relation to investment properties	0	(276)	(276)
Income from Council Tax/ Business Rates	0	(168,742)	(168,742)
Total Income	(500,371)	(219,345)	(719,716)
Employee Expenses	238,045	10,450	248,495
Other Service Expenses	337,757	0	337,757
Support Services Recharges	22,978	0	22,978
Depreciation, amortisation, impairment and other capital	46,508	0	46,508
charges			
Interest Payments	0	22,907	22,907
Precepts & Levies	0	11,475	11,475
Payments to Housing Capital Receipts Pool	0	1,874	1,874
Gain on Disposal of Fixed Assets	0	(1,327)	(1,327)
Total Operating Expenses	645,288	45,379	690,667
Surplus on the provision of services	144.917	(173.966)	(29.049)

2019/20

	Cost of Services	Other Income & Expenditure	Total
	£000s	£000s	£000s
Fees and Charges	(147,210)	0	(147,210)
Government Grants & Contributions	(294,283)	(30,049)	(324,332)
Support Services & Recharges	(8,126)	0	(8,126)
Interest and Investment Income	0	(1,766)	(1,766)
Income in relation to Investment Properties	0	(174)	(174)
Income from Council Tax/ Business Rates	0	(154,591)	(154,591)
Total Income	(449,619)	(186,580)	(636,199)
Employee Expenses	229,174	11,310	240,484
Other Service Expenses	287,645	0	287,645
Support Services Recharges	22,983	0	22,983
Depreciation, amortisation, impairment and other capital charges	49,281	0	49,281
Interest Payments	0	23,445	23,445
Precepts & Levies	0	11,444	11,444
Payments to Housing Capital Receipts Pool	0	1,874	1,874
Gain on Disposal of Fixed Assets	0	(1,297)	(1,297)
Total Operating Expenses	589,083	46,776	635,859
Deficit/(Surplus) on the provision of services	139,464	(139,804)	(340)

6 Critical Judgements in Applying Accounting Policies

In applying the Accounting Policies set out in pages 39 to 57, the Authority has had to make certain judgements about complex transactions or those involving uncertainty about future events. The critical judgements made in the Statement of Accounts are:

Service Concessions

An examination of the Authority's contracts has resulted in the assets associated with Private Finance Initiative (PFI) schemes for Schools, Street Lighting, Housing, Dudley/Shiremoor Joint Service Centres and Whitley Bay Joint Service Centre being recorded on the Authority's Balance Sheet.

The contract for Waste Management does not meet the criteria under International Financial Reporting Interpretations Committee (IFRIC) 12 and therefore is not included on the Balance Sheet.

Pension Fund Guarantors

The Authority, together with the other Tyne & Wear Councils, is guarantor to the Tyne & Wear Pension Fund in respect of employees of the North East Regional Assembly and the Association of North East Councils. The Tyne & Wear authorities also act collectively as guarantors for the pension liabilities of the North East Regional Employers Organisation (NEREO), Disability North and Percy Hedley.

The authorities involved have agreed with the Pension Fund administrators that if any of the above bodies should cease operating then any pension deficit would be repaid over an agreed repayment period. In the unlikely event of any of these bodies failing, the Authority's share of the potential pension deficit (18%) would need to be considered as part of the overall financial position of that body.

Management have considered the requirements under IAS39 (Financial Instruments: Recognition and Measurement) in respect of these arrangements and it is not felt that they meet the criteria to be included on the Authority's Balance Sheet on the grounds of materiality and unlikely event of the bodies ceasing to exist.

The Authority also acts as guarantor for the following organisations where TUPE (Transfer of Undertakings, Protection of Employment) arrangements of staff have taken place:

- Capita;
- ENGIE; and
- Lovell Partnership Limited (now Morgan Sindall).

Each of these organisations have acquired a bond to protect the Pension Fund against costs that might arise should their contract with the Authority cease prematurely.

The Authority would be liable for any liability in excess of the level of the bond. Management have considered the requirements under IAS39 in respect of these arrangements, and it is not felt that they meet the criteria to be included on the Authority's Balance Sheet on the grounds of materiality and unlikely event of the bodies ceasing to exist.

7 Assumptions Made About the Future and Other Major Sources of Estimation Uncertainty

The Statement of Accounts contains estimated figures that are based on assumptions made by the Authority about the future or which are otherwise inherently uncertain. Estimates are made taking into account historical experience, current trends and other relevant factors. However, because balances cannot be determined with certainty, actual results could be materially different from the assumptions and estimates. The items in the Authority's Balance Sheet at 31 March 2021, for which there is a significant risk of material adjustment in the forthcoming financial year are as follows:

Item	Uncertainties
Property, Plant & Equipment	Assets are depreciated over useful lives that are dependent on assumptions about the level of repairs and maintenance that will be incurred in relation to individual assets. Assets are valued, in accordance with Royal Institute of Chartered Surveyors (RICS) valuation standards, involving the use of a number of estimation techniques including various property indices. These can be volatile at times and may result in valuation changes from year to year. The gross book value (GBV) of the Authority's portfolio is £1,217.610m as at 31 March 2021. A 1% change in asset valuation would equate to a £12.176m change in the GBV. Any change in valuation would also result in a change in depreciation charges. A 1% change in depreciation charges would equate to a £0.330m movement. See Note 19 for more details on PPE including an assessment of the impact of COVID-19 on valuations.
Fair Value measurement	When the fair values of financial assets and financial liabilities cannot be measured based on quoted prices in active markets (i.e. Level 1 inputs), their fair value is measured using valuation techniques (e.g. quoted prices for similar assets or liabilities in active markets or the discounted cash flow (DCF) model). Where possible, the inputs to these valuation techniques are based on observable data, but where this is not possible judgement is required in establishing fair values. These judgements typically include considerations such as uncertainty and risk. However, changes in the assumptions used could affect the fair value of the authority's assets and liabilities. The significant unobservable inputs used in the fair value measurement include management assumptions regarding rent growth, vacancy levels (for investment properties) and discount rates – adjusted for regional factors.
Pensions Liability	Estimation of the net liability to pay pensions depends on a number of complex judgements relating to the discount rate used, the rate at which salaries are projected to increase, changes in retirement ages, mortality rates and expected returns on pension fund assets. The Pension Fund engages a firm of specialist actuaries to provide the Authority with expert advice about the assumptions to be applied. See Note 9 page 89 for details of sensitivity analysis of the estimations.

Provisions

The Authority has made a number of provisions, in line with the Code, totalling £12.905m. The provisions include estimated insurance liabilities, equal pay, redundancies, and business rates. Since the introduction of the Business Rates Retention Scheme effective from 1 April 2013, Local Authorities are liable for successful appeals against business rates charged to businesses in 2020/21 and earlier financial years in their proportionate share. Therefore, a provision has been recognised for the best estimate of the amount that businesses have been overcharged up to 31 March 2021. The estimate has been calculated using the latest Valuation Office (VAO) ratings list of appeals and the analysis of successful appeals to date when providing the estimate of the total provision up to and including 31 March 2021. A provision of £3.342m has been set up in recognition of this. See Note 28.

8 Leasing

Operating leases - Authority as Lessee

The Authority leases a number of buildings on short-term leases which are classified as operating leases. The total rentals payable in 2020/21 were £3.471m (£3.289m in 2019/20).

Undischarged operating lease rentals at 31 March 2021 amounted to £76.215m (£76.898m in 2019/20), comprising the following elements:

31 March		31 March
2020		2021
£000s		£000s
	Due Year 1	3,478
13,462	Due Years 2-5	14,047
60,197	Due after Year 5	58,690
76,898	Total	76,215

Schools within the Borough use plant and equipment which are financed under the terms of operating leases. These are not included in the above figures on the grounds of materiality.

Operating leases – Authority as Lessor

The Authority has granted a number of leases to organisations (commercial and community) for the use of Council-owned buildings and land. These leases have been accounted for in 2020/21 as being operating leases and the total rental income was £2.916m (£2.673m in 2019/20). The future minimum lease payments expected to be received are:

31 March		31 March
2020		2021
£000s		£000s
2,624	Due Year 1	2,836
3,815	Due Years 2-5	3,207
20,975	Due after Year 5	23,937
27,414	Total	29,980

9 Pension Schemes

Pension schemes accounted for as defined contribution schemes

Teachers employed by the Authority are members of the Teachers' Pension Scheme (TPS), administered by Capita Teachers' Pensions on behalf of the Department for Education (DfE). The scheme provides teachers with specified benefits upon their retirement, and the Authority contributes towards the costs by making contributions based on a percentage of members' pensionable salaries.

The scheme is a multi-employer defined benefit scheme. The scheme is unfunded and the DfE uses a notional fund as the basis for calculating the employers' contribution rate paid by local authorities. The scheme has in excess of 3,700 participating employers and consequently the Authority is not able to identify its share of the underlying financial position and performance of the scheme with sufficient reliability for accounting purposes. For the purposes of this Statement of Accounts, it is therefore accounted for on the same basis as a defined contribution scheme.

In 2020/21, the Authority paid £15.138m (£12.677m 2019/20) to Teachers' Pensions in respect of teachers' retirement benefits, representing 23.68% of pensionable pay (20.75% 2019/20). The contributions due to be paid in the next financial year are estimated to be £13.908m. The Authority is responsible for the costs of any additional benefits awarded upon early retirement outside of the terms of the teachers' scheme. These costs are accounted for on a defined benefit basis and are detailed later in this note.

Participation in pension schemes

As part of the terms and conditions of employment of its officers, the Authority makes contributions towards the cost of post-employment benefits. Although these benefits will not actually be payable until employees retire, the Authority has a commitment to make the payments (for those benefits) and to disclose them at the time that employees earn their future entitlement.

The Authority participates in two post-employment schemes:

 The Tyne & Wear Pension Fund (TWPF), administered locally by South Tyneside Council – this is a funded defined benefit plan with benefits earned up to 31 March 2014 being linked to final salary. Benefits after 31 March 2014 are based on a Career Average Revalued Earnings scheme.

Details of the benefits earned over the period covered by this note are set out in 'The Government Pension Scheme (LGPS) Regulations 2013' and 'The Local Government Pension Scheme (Transitional Provisions, Savings and Amendment) Regulations 2014'. The funded nature of the LGPS requires the employer and its employees to pay contributions into the Fund, calculated at a level intended to balance the pension liabilities with investment assets.

The last actuarial valuation was at 31 March 2019 and the contributions to be paid until 31 March 2022 resulting from that valuation are set out in the Fund's Rates and Adjustment Certificate:

 Arrangements for the award of discretionary post-retirement benefits upon early retirement – this is an unfunded defined benefit arrangement, under which liabilities are recognised when awards are made. However, there is no investment assets built up to meet these pension liabilities and cash has to be generated to meet actual pension payments as they eventually fall due.

The TWPF pension scheme is operated under the regulatory framework for the Local Government Pension Scheme and the governance of the scheme is the responsibility of the pension committee of South Tyneside Council. Policy is determined in accordance with the Pensions Fund Regulations.

Risks associated with the Fund in relation to accounting

Asset volatility – the liabilities used for accounting purposes are calculated using a discount rate set with reference to corporate bond yields. If assets underperform this yield will create a deficit in the accounts. The Fund holds a significant proportion of growth assets which while expected to outperform corporate bonds in the long term creates volatility and risk in the short term in relation to the accounting figures.

Changes in bond yield – a decrease in corporate bond yields will increase the value placed on the liabilities for accounting purposes although this will be marginally offset by the increase in the assets as a result.

Inflation risk – the majority of the pension liabilities are linked to either pay or price inflation. Higher inflation expectations will lead to a higher liability value. The assets are either unaffected or loosely correlated with inflation meaning that an increase in inflation will increase the deficit.

Life expectancy – the majority of the Fund's obligations are to provide benefits for the life of the member following retirement, so increases in life expectancy will result in an increase in the liabilities.

Discretionary post-retirement benefits

Discretionary post-retirement benefits on early retirement are an unfunded defined benefit arrangement, under which liabilities are recognised when awards are made. There are no plan assets built up to meet these pension liabilities.

Transactions relating to post-employment benefits

The Authority recognises the cost of retirement benefits in the reported cost of services when they are earned by employees, rather than when the benefits are eventually paid as pensions. However, the charge the Authority is required to make against Council Tax is based on the cash payable in the year, so the real cost of post-employment/retirement benefits is reversed out of the General Fund (and Housing Revenue Account) via the Movement in Reserves Statement. The following transactions have been made in the Comprehensive Income and Expenditure Statement and the General Fund Balance via the Movement in Reserves Statement during the year.

The following transactions have been charged to the Comprehensive Income and Expenditure Statement (CIES) during the year:

Pension Revenue Summary	2019/20 £000s							
	TWPF		TPS*	Total	TV	WPF TPS*		Total
	Funded	Unfunded			Funded	Unfunded		
Comprehensive Income & Expenditure Statement								
Cost of Services Current Service Costs Past Service Costs	37,390 320	0	0	37,390 320	38,250 0	0	0	38,250 0
Financing and Investment Income and Expenditure Net Interest Expense	9,610	570	1,130	11,310	8,920	490	1,040	10,450
Total post-employment benefit charged to the Deficit/(Surplus) on the Provision of Services	47,320	570	1,130	49,020	47,170	490	1,040	48,700
Other post-employment benefit charged to the CIES								
Remeasurement of the net defined benefit liability comprising:								
Return on plan assets (excluding the amount included in the net interest expense)	(68,130)	0	0	(68,130)	(194,260)	0	0	(194,260)
Actuarial (gains)/losses arising on changes in demographic assumptions	(20,970)	(590)	(1,050)	(22,610)	0	0	0	0
Actuarial losses/(gains) arising on changes in financial assumptions	(24,220)	(280)	(560)	(25,060)	271,250	1,570	4,160	276,980
Actuarial (gains)/losses due to liability experience	72,500	(110)	(230)	72,160	(15,490)	(310)	(680)	(16,480)
Total post-employment benefit charged to the Other Comprehensive Income & Expenditure	(40,820)	(980)	(1,840)	(43,640)	61,500	1,260	3,480	66,240

^{*}This is an unfunded scheme as detailed on page 80.

Pension Revenue Summary	2019/20 £000s				2020 £00	-		
	T	TWPF TPS* Total		Total	T\	WPF	TPS*	Total
	Funded	Unfunded			Funded Unfunded			
Movement in Reserves Statement								
Reversal of net charges made to the (surplus)/deficit for the Provision of Services for post-employment benefits	(47,320)	(570)	(1,130)	(49,020)	(47,170)	(490)	(1,040)	(48,700)
Actual amount charged against the Cost of Services for pensions in the year Employer's contributions payable to the scheme Retirement benefits payable to pensioners	26,998 0	0 1,740	0 2,800	26,998 4,540	20,580 0	0 1,750	0 180	20,580 1,930

^{*}This is an unfunded scheme as detailed on page 80.

Pension assets and liabilities recognised in the balance sheet

The amount included in the Balance Sheet arising from the Authority's obligation in respect of its defined benefit plans is as follows:

		2019/ £000				2020/ £000				
	TW	TWPF TPS Total		Total	TWF	PF -	TPS	Total		
	Funded	Unfunded			Funded Unfunded		Funded Unfunded			
Present value of the defined benefit obligation	(1,322,570)	(22,280)	(45,110)	(1,389,960)	(1,615,450)	(22,280)	(49,450)	(1,687,180)		
Fair Value of plan assets	924,470	0	0	924,470	1,129,260	0	0	1,129,260		
Net liability arising from defined benefit obligation	(398,100)	(22,280)	(45,110)	(465,490)	(486,190)	(22,280)	(49,450)	(557,920)		

Reconciliation of the movements in the fair value of scheme (plan) assets

		2019/ £000	_			2020/ £000		
	TV	VPF	TPS Total		TWPF		TPS	Total
	Funded	Unfunded			Funded	Unfunded		
Opening fair value of scheme assets	848,960	0	0	848,960	924,470	0	0	924,470
Interest Income	20,230	0	0	20,230	21,150	0	0	21,150
Remeasurement gain/ (loss): • The return on plan assets, excluding the amount included in the net interest expense	68,130	0	0	68,130	194,260	0	0	194,260
Contributions from employer	18,150	1,740	2,800	22,690	20,580	1,750	180	22,510
Contributions from employees into the scheme	6,260	0	0	6,260	6,590	0	0	6,590
Benefits paid	(37,260)	(1,740)	(2,800)	(41,800)	(37,790)	(1,750)	(180)	(39,720)
Closing fair value of scheme assets	924,470	0	0	924,470	1,129,260	0	0	1,129,260

The split of the defined benefit obligation at the last valuation date between the various categories of members was as follows:

Active members 40% Deferred Pensioners 18% Pensioners 42%

Reconciliation of present value of the scheme liabilities (defined benefit obligation)

		2019	/20		2020/21			
	TW	PF	TPS	Total	TW	PF	TPS	Total
	Funded	Unfunded			Funded	Unfunded		
	£000s	£000s	£000s	£000s	£000s	£000s	£000s	£000s
Opening balance at 1 April	(1,258,710)	(24,430)	(48,620)	(1,331,760)	(1,322,570)	(22,280)	(45,110)	(1,389,960)
Current Service Cost	(37,390)	0	0	(37,390)	(38,250)	0	0	(38,250)
Interest Cost	(29,840)	(570)	(1,130)	(31,540)	(30,070)	(490)	(1,040)	(31,600)
Contributions by participants	(6,260)	0	0	(6,260)	(6,590)	0	0	(6,590)
Remeasurement (gains) and losses:								
 Actuarial (gains)/losses arising from changes in experience assumptions 	(72,500)	110	230	(72,160)	15,490	310	680	16,480
 Actuarial (gains)/losses arising from changes in demographic assumptions 	20,970	590	1,050	22,610	0	0	0	0
 Actuarial (gains)/losses arising from changes in financial assumptions 	24,220	280	560	25,060	(271,250)	(1,570)	(4,160)	(276,980)
Past Service Cost	(320)	0	0	(320)	0	0	0	0
Net Benefits paid	37,260	1,740	2,800	41,800	37,790	1,750	180	39,720
Closing balance at 31 March	(1,322,570)	(22,280)	(45,110)	(1,389,960)	(1,615,450)	(22,280)	(49,450)	(1,687,180)

Local Government Pension Scheme assets comprised

The assets allocated to the employer in the Fund are notional and are assumed to be invested in line with the investments of the Fund for the purposes of calculating the return to be applied to those notional assets over the accounting period. The Fund is large and holds a significant proportion of its assets in liquid investments. As a consequence, there will be no significant restriction on realising assets if a large payment is required to be paid from the Fund in relation to an employer's liabilities. The assets are invested in a diversified spread of investments and the approximate split of assets for the Fund as a whole (based on data supplied by the Administering Authority) is shown in the disclosures split by quoted and unquoted investments.

The Administering Authority may invest a small proportion of the Fund's investments in the assets of some of the employers participating in the Fund if it forms part of their balanced investment strategy.

Equities
Property
Government Bonds
Corporate Bonds
Cash
Other*
Total Assets

Asset Split 31 March 2020 %	Asset S	Split 31 March %	2021
Total	Quoted	Unquoted	Total
54.8	48.4	7.1	55.5
9.0	0.0	7.9	7.9
4.1	2.2	0.0	2.2
15.3	19.8	0.0	19.8
2.3	4.0	0.0	4.0
14.5	4.7	5.9	10.6
100	79.1	20.9	100.0

^{*}Other holdings may include hedge funds, currency holdings, asset allocation futures and other financial instruments. It is assumed that these will get a return in line with equities.

Basis for estimating assets and liabilities

The Local Government Pension Scheme, Teachers' Pension Scheme and discretionary benefits liabilities have been estimated by Aon Hewitt, an independent firm of actuaries. The latest actuarial valuation of the Authority's liabilities (in respect of the LGPS) took place as at 31 March 2019, whilst the latest actuarial valuation of the discretionary benefits took place as at 31 March 2019. Liabilities have been estimated by the independent qualified actuary on an actuarial basis using the projected unit credit method. The principal assumptions used by the actuary in updating the latest valuation of the Fund for IAS19 purposes were:

Mortality assumptions
Future lifetime from age 65 (currently 65)

- Men
- Women

Future lifetime from age 65 (currently 45)

- Men
- Women

TWPF		TPS		
2019/20	2020/21	2019/20	2020/21	
21.8	21.9	21.8	21.9	
25.0	25.1	25.0	25.1	
23.5	23.6	n/a	n/a	
26.8	26.9	n/a	n/a	

Rate of Inflation (CPI)
Pensions accounts revaluation rate
Rate of increase in salaries
Rate of increase in pensions
Rate for discounting scheme liabilities

TWPF	TWPF Funded		TWPF nded
2019/20	2020/21	2019/20	2020/21
2.0% 2.0% 3.5% 2.0% 2.3%	2.7% 2.7% 4.2% 2.7% 2.1%	2.0% n/a n/a 2.0% 2.3%	2.7% n/a n/a 2.7% 2.1%

The estimation of the defined benefit obligations is sensitive to the actuarial assumptions set out in the tables above. The sensitivity analyses below have been determined based on reasonably possible changes of the assumptions occurring at the end of the reporting period and assumes for each change that the assumption analysed changes while all the other assumptions remain constant. The assumptions in longevity, for example, assume that life expectancy increases or decreases for men and women. In

practice, this is unlikely to occur, and changes in some of the assumptions may be interrelated. The estimations in the sensitivity analysis have followed the accounting policies for the scheme, i.e. on an actuarial basis using the projected unit credit method. The methods and types of assumptions used in preparing the sensitivity analysis below did not change from those used in the previous period. Sensitivity of unfunded benefits has not been included on materiality grounds. The impact on the Defined Benefit Obligation in the scheme is shown below:

Longevity
(increase/decrease in 1 year)
Rate of increase in salaries
(increase/decrease by 0.1%)
Rate of increase in pensions
(increase/decrease by 0.1%)
Rate for discounting scheme liabilities
(increase/decrease by 0.1%)

Increase in Assumption £000s	Decrease in Assumption £000s
(56,560)	58,180
4,850	(4,850)
27,470	(27,470)
(32,310)	32,310

Commutation

Each member was assumed to surrender pension on retirement, such that the total cash received (including any accrued lump sum from pre-2008 service) is 75% of the permitted maximum.

Asset and Liability Matching (ALM) strategy

The Pensions Committee of South Tyneside Council has agreed to an asset and liability matching strategy (ALM) that matches, to the extent possible, the types of assets invested to the liabilities in the defined benefit obligation. The Fund has matched assets to the pensions' obligations by investing in long-term fixed interest securities and index-linked giltedged investment with maturities that match the benefits payments as they fall due. This is balanced with a need to maintain the liquidity of the Fund to ensure that it is able to make current payments. As is required by the pensions and (where relevant) investment regulations, the suitability of various types of investment have been considered, as has the need to diversify investments to reduce the risk of being invested in too narrow a range. A large proportion of the assets relate to equities (55.5% of scheme assets) and bonds (22.0%). These percentages are materially the same as the comparative year. The scheme also invests in properties as part of the diversification of the scheme's investments (7.9%). The ALM strategy is monitored annually or more frequently if necessary.

Impact on the Authority's cash flows

The objectives of the scheme are to keep employers' contributions at as constant a rate as possible. The Authority has agreed a strategy with the scheme's actuary to achieve a funding level of 100% over the next 20 years. Funding levels are monitored on an annual basis. The most recent triennial valuation of the fund was carried out as at 31

March 2019.

The Authority anticipates paying £21.160m in contributions to the scheme in respect of the LGPS in 2021/22 for the accounting period to 31 March 2022, £1.760m in respect of unfunded benefits and also £0.180m for enhanced teachers' benefits. The weighted average duration of the defined benefit obligation for the LGPS scheme members is 20.1 years 2020/21 (20.1 years 2019/20).

10 Other Operating Expenditure

The other operating expenditure shown in the Comprehensive Income & Expenditure Statement consists of:

2019/20		2020/21
£000s		£000s
11,444	Levies	11,475
1,874	Payments to the Government Housing Capital Receipts Pool	1,874
(1,297)	(Gains)/Losses on the disposal of non-current assets	(1,327)
12,021	Total	12,022

11 Financing and Investment Income and Expenditure

The financing and investment income & expenditure shown in the Comprehensive Income & Expenditure Statement consists of:

2019/20 £000s		2020/21 £000s
23,445	Interest payable and similar charges	22,907
11,310	Net Interest Expense (Pensions)	10,450
(1,766)	Interest receivable and similar income	(310)
(174)	Income & expenditure in relation to Investment Properties and	(276)
	changes in their fair value	
32,815	Total	32,771
500	Intra-group transactions to be excluded	0
33,315		32,771

12 Taxation and Non-Specific Grant Income

The taxation and non-specific grant income shown in the Comprehensive Income & Expenditure Statement consists of:

2019/20		2020/21
£000s		£000s
(94,914)	Council Tax Income	(99,807)
(42,258)	Retained Business Rates	(13,949)
(17,419)	Business Rates Top Up	(20,505)
0	Grants in lieu of Business Rates	(34,481)
(6,909)	Non-Ringfenced Government Grants	(26,772)
(23,140)	Capital Grants, Contributions & Donated Assets	(23,245)
(184,640)	Total	(218,759)

13 Grants and Contributions Income

The Authority credited the following grants, contributions and donations to the Comprehensive Income and Expenditure Statement in 2020/21.

2019/20 £000s		2020/21 £000s
(6,822) 0 (87)	Non-Ringfenced Government Grants Revenue Support Grant COVID-19 Local Authority Support Grant COVID-19 Income Compensation for Lost Sales, Fees and Charges Other Non-Ringfenced Government Grants (individually under £1.000m)	(11,380) (9,547) (5,757) (88)
(6,909)	Capital Grants and Receipts in Advance	(26,772)
(7,913) (3,259)	Department for Education North East Local Enterprise Partnership (NELEP) – Local Growth Fund	(2,881) (420)
(1,678)	5 ,	(5,032) 0
(1,053) 0 (2,067)	Environment Agency Department for Business, energy & Industrial Strategy Section 106 Contributions	(578) (6,479) (4,884)
(2,112) (23,140)	Other Grants and Contributions (individually under £1.000m)	(2,971) (23,245)

The Authority has received a number of grants, contributions and donations that have yet to be recognised as income as they have conditions attached to them that would require the monies to be returned to the provider if they are not met. The balances at the yearend are as follows:

31 March		31 March
2020		2021
£000s		£000s
	Capital Grants, Contributions and Donations in advance	
(11,926)	Section 106 Agreements	(10,056)
(48)	Other Grants & Contributions (individually under £1.000m)	(48)
(11,974)	Total	(10,104)

31 March		31 March
2020		2021
£000s		£000s
	Revenue Grants & Contributions Receipt in Advance	
(4,916)	Section 31 Business Rates Reliefs	0
(387)	Other Grants & Contributions (individually under £1.000m)	(300)
(5,303)	Total	(300)

The following grants and contributions were credited to the Comprehensive Income and Expenditure Statement within the Cost of Services in 2020/21.

2019/20		2020/21
£000s		£000s
	Credited to Services	
(141,425)	Dedicated Schools Grant	(149,419)
(30,244)	Mandatory Rent Allowances Benefit	(27,547)
(24,369)	Rent Rebates Benefit	(22,198)
(13,372)	Private Finance Initiative	(13,372)
(12,317)	Public Health Grant	(12,493)
(12,422)	Continuing Health Care Contributions	(9,688)
(8,882)	Pupil Premium Grant	(9,219)
(6,881)	Post 16 Education Grant	(7,062)
(8,266)	Improved Better Care Fund Grant	(9,297)
(2,951)	New Homes Bonus	(3,681)
(1,141)	Section 31 Children's Grant	(1,326)
(2,704)	Teachers' Pension Grant	(4,856)
(2,267)	Department for Education	(2,155)
(4,338)	Small Business Rate Relief Grant	(20,960)
(3,669)	Contributions	(3,401)
(1,129)	Physical Education (PE) & Sport	(1,129)
(279)	Assessed & Supported Year in Employment	(1,127)
(1,761)	Adult Social Care Support Grant	(6,207)
(717)	Housing Benefit Administration Grant	(742)

2019/20 £000s		2020/21 £000s
20005	Credited to Services	20005
(4.244)		(4 572)
(1,341)	Teachers Pay Grant	(1,573)
(871)	Adoption Reform Grant	(1,331)
(808)	Tackling Troubled Families Grant	(746)
(734)	COVID-19 Local Authority Support Grant	0
0	COVID-19 Hardship Fund	(2,024)
0	COVID-19 Test and Trace Support Grant Income	(902)
0	COVID-19 Schools Catch-up Premium	(1,232)
0	COVID-19 Infection Control Grant	(4,412)
0	COVID-19 Test and Trace Service Support Grant	(1,140)
0	COVID-19 Additional Restrictions Grant	(6,082)
0	COVID-19 Contain Outbreak Management Fund	(5,953)
(6,139)	Other Grants & Contributions (Individually Under £1.000m)	(11,346)
(289,027)	Total	(342,620)

14 Officers' Remuneration

This disclosure note is split into two categories: employees and Senior Officers. Table 1 shows employees whose remuneration, excluding employer's pension contributions, was £50,000 or more. Table 2 sets out details of Senior Officers (by post title) whose salary is between £50,000 and £160,000. There are no Senior Officers whose salary is £160,000 or more per year.

A Senior Officer is defined as any person having responsibility for the management of the Authority, to the extent that the person has power to direct or control the major activities of the Authority, in particular activities involving the expenditure of money, whether solely or collectively with other persons. In North Tyneside Council this is deemed to be the Senior Leadership Team.

Table 3 provides details of exit packages. The packages included within each band are those that have been agreed by the Authority. The agreement may be legal, contractual or constructive at the end of the financial year. The costs include all relevant redundancy costs including compulsory and voluntary redundancy costs, pension contributions in respect of added years, ex gratia payments and other departure costs.

Table 1

2019/20 restated					2020/21	
APT&C	LEA	Total	Remuneration Band	APT&C	LEA	Total
	Teachers				Teachers	
33	8	41	£50,000 - £54,999	49	17	66
33	3	36	£55,000 - £59,999	26	6	32
17	3	20	£60,000 - £64,999	31	2	33
6	5	11	£65,000 - £69,999	5	5	10
1	4	5	£70,000 - £74,999	2	5	7
3	1	4	£75,000 - £79,999	3	3	6
0	0	0	£80,000 - £84,999	1	0	1
1	1	2	£85,000 - £89,999	1	0	1
2	1	3	£90,000 - £94,999	2	0	2
0	0	0	£95,000 - £99,999	0	1	1
0	1	1	£100,000 - £104,999	0	1	1
0	0	0	£105,000 - £109,999	0	0	0
0	0	0	£110,000 - £114,999	0	0	0
0	0	0	£115,000 - £119,999	1	0	1
1	0	1	£130,000 - £134,999	0	0	0
97	27	124	Total	121	40	161

The 2019/20 comparatives have been restated so that they are prepared on a complete dataset, as some officers were identified as being erroneously admitted, and to remove the disclosure of staff employed by Voluntary Aided and Trust schools as the contract of employment of these individuals is not with the Council. The net impact of this has been a net reduction of 124 officers disclosed compared to the 2019/20 audited accounts. Note 44, page 157 gives further information on the restatement. The above figures include any payments made to individuals in respect of redundancy payments. These payments are included as per the Code's definition of remuneration. This table does not include those senior officers detailed in Table 2 below.

<u>Key</u>

APT&C – Administrative, Professional, Technical & Clerical LEA – Local Education Authority

Table 2

This table sets out the remuneration disclosures for Senior Officers.

2020/21

Post Holder Information (2020/21)	Salary (including Fees & Allowances)	Bonuses	Expense Allowances	Benefits in Kind (e.g. Car Allowance)	Total Remuneration excluding Pension Contributions	Pension Contributions	Total Remuneration including Pension Contributions
	£	£	£	£	£	£	£
Chief Executive (Paul Hanson)	158,122	0	0	0	158,122	31,308	189,430
Director of Health, Education, Care and Safeguarding	109,284	0	0	0	109,284	21,638	130,922
Director of Environment, Housing and Leisure	109,284	0	0	0	109,284	21,638	130,922
Director of Law & Governance	96,048	0	0	0	96,048	19,017	115,065
Director of Commissioning & Asset Management	96,048	0	0	0	96,048	19,017	115,065
Director of Resources	96,048	0	0	0	96,048	19,017	115,065
Director of Regeneration & Economic Development	92,100	0	0	0	92,100	18,236	110,336
Director of Corporate Strategy & Customer Services	92,100	0	0	0	92,100	18,236	110,336
Director of Public Health	92,100	0	0	0	92,100	13,244	105,344
Total	941,134	0	0	0	941,134	181,351	1,122,485

Post Holder Information (2019/20)	Salary (including Fees & Allowances)	Bonuses	Expense Allowances	Benefits in Kind (e.g. Car Allowance)	Total Remuneration excluding Pension Contributions	Pension Contributions	Total Remuneration including Pension Contributions
	£	£	£	£	£	£	£
Chief Executive (Paul Hanson)	153,890	0	0	0	153,890	27,854	181,744
Director of Health, Education, Care and Safeguarding	117,782	0	0	0	117,782	21,319	139,101
Director of Environment, Housing and Leisure	106,359	0	0	0	106,359	19,251	125,610
Director of Law & Governance	93,477	0	0	0	93,477	16,919	110,396
Director of Commissioning & Asset Management	93,477	0	0	0	93,477	16,919	110,396
Director of Resources	93,477	0	0	0	93,477	16,919	110,396
Director of Regeneration & Economic Development	89,635	0	0	0	89,635	16,523	106,158
Director of Corporate Strategy & Customer Services	89,635	0	0	0	89,635	16,224	105,859
Director of Public Health	89,635	0	0	0	89,635	12,890	102,525
Total	927,367	0	0	0	927,367	164,818	1,092,185

Table 3The number of exit packages with total cost per band and total cost of the compulsory and other redundancies are set out in the table below.

Exit package cost band (including special payments) (a)	Number of compulsory redundancies (b)		Number of other departures agreed (c)		Total number of exit packages by cost band (b) + (c)	
£	2019/20	2020/21	2019/20	2020/21	2019/20	2020/21
	restated		restated		restated	
£0 - £20,000	4	1	19	9	23	10
£20,001 - £40,000	3	0	3	2	6	2
£40,001 - £60,000	1	0	1	0	2	0
£60,001 - £80,000	0	0	0	0	0	0
£80,001 - £100,000	0	0	0	0	0	0
£100,001 - £150,000	0	0	2	0	2	0
Total	8	1	25	11	33	12

Total cost of exit packages in each band £000s					
2019/20	2019/20 2020/21				
restated					
132	74				
163	52				
102	0				
0	0				
0	0				
204 0					
601	126				

The 2019/20 comparatives have been restated to remove the disclosure of staff employed by Voluntary Aided and Trust schools, as the contract of employment of these individuals is not with the Council. The comparatives have also been restated to reflect exit packages agreed in year, rather than paid in year, in line with the requirements of the CIPFA Code. The net impact of this has been a reduction of 8 exit packages disclosed, with a total value of £224,000. Note 44, page 157 gives more information on the restatement.

There is a provision for redundancy payments included within the Comprehensive Income and Expenditure Statement of £0.018m (£0.018m 2019/20). These figures have been included in the table above. There is also a reserve for redundancy payments of £1.634m (£1.660m 2019/20) (see Note 32) which is not included in the table above.

15 Members' Allowances and Expenses

Total allowances paid to Members during the year were as follows:

2019/20	
£000s	
625	Basic Allowances
170	Special Responsibility Allowances
5	Expenses
800	Total

2020/21
£000s
624
173
1
798

16 Related Party Transactions

The Authority is required to disclose material transactions with related parties – bodies or individuals that have the potential to control or influence the Authority or to be controlled or influenced by the Authority. Disclosure of these transactions allows readers to assess the extent to which the Authority might have been constrained in its ability to operate independently or might have secured the ability to limit another party's ability to bargain freely with the Authority.

Central Government has effective control over the general operations of the Authority – it is responsible for providing the statutory framework within which the Authority operates, provides the majority of its funding in the form of grants and prescribes the terms of many of the transactions that the Authority has with other parties (e.g. Council Tax bills, housing benefits). Grants received from government departments are set out in Note 5 Nature of Expenses and in Note 13 Grants and Contributions Income.

Members of the Council have direct control over the Authority's financial and operating policies. The total of Members' allowances paid in 2020/21 is shown in Note 15. During 2020/21, the Authority had no material dealings with companies in which one or more Members have an interest. However, the Authority paid grants and other sums totalling £8.703m to voluntary and other statutory bodies in which a number of Members had declared an interest (£8.777m in 2019/20). The grants were made with proper consideration of declarations of interest. The relevant Members did not take part in any discussion or decision relating to the grants. Details of all these transactions are recorded in the Register of Members' Interest open to public inspection at Law and Governance Services, Quadrant, The Silverlink North, Cobalt Business Park, North Tyneside, NE27 0BY.

- 3 Members of the Council declared an interest in relation to Percy Hedley School, 2020/21 payments totalled £1.297m (2019/20 £1.211m). At the 31 March 2021 the Authority raised a creditor for £0.067m for good/services.
- 1 Members of the Council declared an interest in relation to North Tyneside Carers' Centre, 2020/21 payments of £0.241m (2019/20 £0.190m). No creditors or debtors were raised at the year-end.
- 1 Member of the Council declared an interest in relation to North Tyneside Citizens Advice Bureau, 2020/21 payments totalled £0.324m (2019/20 £0.331m). No creditors or debtors were raised at the year-end.

Officers – no related party transactions were declared in 2020/21, (no related party transactions in 2019/20).

Other public bodies – The Authority has a pooled budget arrangement with North Tyneside Clinical Commissioning Group. Details are outlined in Note 37.

Entities controlled or significantly influenced by the Authority – Details of where the Authority has an interest in active companies are shown in Note 23.

North of Tyne Combined Authority (NoTCA) – 14 Members of the Authority serve as members of NoTCA boards. During 2020/21 the Authority paid a transport levy of £11.075m (£11.061m in 2019/20).

North Tyneside Trading Company (NTTC) is materially significant to the overall financial position of the Authority and has therefore been consolidated into the Group Accounts.

17 Audit Costs

In 2020/21 the Authority incurred the following fees relating to external audit:

2019/20 £000s		2020/21 £000s
85	Fees payable to the appointed auditor under the Local Audit and Accountability Act 2014	163
21	2018/19 additional fee	0
0	2019/20 additional fee	70
5	Fees payable for the certification of grant claims and returns	11
7	Fees payable for the certification of Housing Benefit grant claims and returns	13
118	Total Authority fees payable	257
4	Fees payable to external audit with regard to audit services for North Tyneside Trading Company Group	18
122	2019/20 additional fee	14
122	Total Group costs	289

18 Long Term Contracts – Service Concessions

The Service Concessions entered into by the Authority are three Private Finance Initiative (PFI) Schemes – Schools for the Future, Street Lighting (joint with Newcastle City Council) and North Tyneside Living, and two Local Improvement Finance Trusts (LIFT) to provide Joint Service Centres at Dudley and Whitley Bay.

Schools PFI Scheme

2020/21 was the eighteenth year of a thirty year PFI contract for the construction, maintenance, and operation of four schools in the Borough. The contract specifies minimum standards for the services to be provided, with deductions from the fee payable made if facilities are unavailable or performance is below minimum standards. The contractor, Kajima North Tyneside Limited, took on the obligation to construct and maintain the plant and equipment required to operate the schools. The buildings and any plant and equipment installed in them will transfer to the Authority for nil consideration at the end of the contract.

The schools involved in the scheme are Burnside Community High School, Coquet Park First School, Marine Park First School and Western Community Primary School.

Street Lighting PFI Scheme

2020/21 was the seventeenth year of a twenty five year PFI contract for the replacement, maintenance, and operation of street lighting provision in the Borough. The contract specifies minimum standards for the services to be provided, with deductions from the fee payable made if facilities are unavailable or performance is below minimum standards. The contractor took on the obligation to replace and maintain the assets required to operate the street lighting across the

Borough. The assets will transfer to the Authority for nil consideration at the end of the contract. The operator is Scottish and Southern Electric Contracting.

North Tyneside Living – Housing PFI Scheme

2020/21 was the eighth year of a twenty eight year PFI contract for the construction/ refurbishment, maintenance, and operation of twenty six sheltered accommodation schemes in the Borough. The contract specifies minimum standards for the services to be provided, with deductions from the fee payable made if facilities are unavailable or performance is below minimum standards. The contractor, Solutions for North Tyneside, took on the obligation to construct and maintain the building, plant and equipment required to operate the schemes. The assets will transfer back to the Authority for nil consideration at the end of the contract.

Dudley Joint Service Centre (LIFT)

2020/21 was the fourteenth year of a twenty five year Local Improvement Finance Trust (LIFT) contract for the construction, maintenance, and operation of a joint service centre at Dudley. The contract specifies minimum standards for the services to be provided, with deductions from the fee payable made if facilities are unavailable or performance is below minimum standards. The contractor, Newcastle & North Tyneside LIFTCo, took on the obligation to construct and maintain the building, plant and equipment required to operate the joint service centre. At the end of the twenty five year contract, the Authority has the right to purchase the building, plant, and equipment from the operator.

Whitley Bay Joint Service Centre (LIFT)

2020/21 was the ninth year of a twenty five year Local Improvement Finance Trust (LIFT) contract for the construction, maintenance, and operation of a joint service centre at Whitley Bay. The contract specifies minimum standards for the services to be provided, with deductions from the fee payable made if facilities are unavailable or performance is below minimum standards. The contractor, Newcastle & North Tyneside LIFTCo, took on the obligation to construct and maintain the building, plant and equipment required to operate the joint service centre. At the end of the twenty five year contract, the Authority has the right to purchase the building, plant, and equipment from the operator.

Property, Plant and Equipment

The assets used to provide the services listed above are recognised on the Authority's Balance Sheet. Movements in their value over the year are detailed in the analysis of the movement on the Property, Plant and Equipment balance in Note 19.

Payments

The Authority makes an agreed payment under each contract each year, all of which increase each year by inflation and can be reduced if the contractor fails to meet availability and performance standards in any year, but which is otherwise fixed. Payments remaining to be made under the contracts at 31 March 2021 (excluding any estimation of inflation and availability/performance deductions) are on the following page:

2019/20 Total	
£000s	
17,554	Payable in one year
71,023	Payable within 2-5 yrs
88,515	Payable within 6-10 yrs
74,776	Payable within 11-15 yrs
55,754	Payable within 16-20 yrs
21,642	Payable within 21-25 yrs
329,264	Total

Payment for	Reimbursement of Capital	Interest	2020/21 Total
Services £000s	Expenditure £000s	£000s	£000s
5,761	4,591	7,718	18,070
23,915	20,967	28,252	73,134
29,965	30,761	27,616	88,342
24,971	28,987	18,087	72,045
19,997	26,850	8,437	55,284
3,904	6,392	466	10,762
108,513	118,548	90,576	317,637

Although the payments made to the various contractors are described as unitary payments, they have been calculated to compensate the contractors for the fair value of the services they provide, the capital expenditure incurred and interest payable whilst the capital expenditure remains to be reimbursed. The total of the liabilities outstanding to the contractors for the capital expenditure is as follows:

2019/20		2020/21
£000s		£000s
117,805	Balance outstanding at start of year	113,889
(4,005)	Payments made during the year	(4,321)
89	Additional liabilities incurred in the year	98
113,889	Balance outstanding at year-end	109,666

The £4.321m in the above table relates to debt repayment, paying off the debt on the assets.

There have been no renewals or terminations of the above schemes during 2020/21 and no major works have taken place. There have been no material changes in the arrangements with operators of any of the existing schemes during the year.

19 Property, Plant and Equipment Council Position

2020/21	Council Dwellings	Other Land & Buildings	Vehicles, Plant, Furniture & Equipment	Infra- structure Assets	Community Assets	Surplus Assets	Assets Under Construction	Total Property, Plant & Equipment	PFI Assets included in Property, Plant & Equipment
Cost or Valuation	£000s	£000s	£000s	£000s	£000s	£000s	£000s	£000s	£000s
1 April 2020	652,638	256,245	29,394	241,884	8,420	3,413	9,161	1,201,155	149,221
Additions	16,351	3,667	2,576	7,239	0	708	10,602	41,143	1,328
Revaluation increases/(decreases) recognised in the Revaluation Reserve	274	(2,664)	0	0	0	(32)	0	(2,422)	639
Revaluation increases/(decreases) recognised in the (Surplus)/Deficit on the Provision of Services	(10,968)	(4,084)	0	0	0	(325)	0	(15,377)	(867)
Derecognition - Disposals	(5,399)	0	0	0	0	0	0	(5,399)	0
Derecognition - Other	0	0	(577)	(913)	0	0	0	(1,490)	(26)
Assets reclassified (to)/from Held for Sale	0	0	0	0	0	0	0	0	0
Other movements in Cost or Valuation	36	1,744	0	40	0	42	(1,862)	0	0
At 31 March 2021	652,932	254,908	31,393	248,250	8,420	3,806	17,901	1,217,610	150,295

	Council Dwellings £000s	Other Land & Buildings £000s	Vehicles, Plant, Furniture & Equipment £000s	Infra- structure Assets £000s	Community Assets £000s	Surplus Assets £000s	Assets Under Construction £000s	Total Property, Plant & Equipment		PFI Assets included in Property, Plant & Equipment £000s
Accumulated Depreciation & Impairments										
1 April 2020	0	(13,843)	(12,822)	(63,619)	(718)	(68)	0	(91,070)		(13,715)
Depreciation charge	(14,128)	(7,257)	(3,892)	(7,736)	(14)	0	0	(33,027)		(4,110)
Depreciation written out to the Revaluation Reserve	471	3,540	0	0	0	38	0	4,049		1,077
Depreciation written out to the (Surplus)/Deficit on the Provision of Services	13,494	722	0	0	0	0	0	14,216		1,354
Impairment (losses)/ reversals recognised in the Revaluation Reserve	0	248	0	0	0	12	0	260		0
Impairment (losses)/ reversals recognised in the (Surplus)/Deficit on the Provision of Services	0	(786)	0	0	0	(21)	0	(807)		0
Derecognition – Disposals	163	0	0	0	0	0	0	163		0
Derecognition - Other	0	0	577	913	0	0	0	1,490		26
Other movements in Depreciation & Impairment	0	53	0	0	0	(53)	0	0	_	0
At 31 March 2021	0	(17,323)	(16,137)	(70,442)	(732)	(92)	0	(104,726)		(15,368)
Net Book Value At 31 March 2021 At 31 March 2020	652,932 652,638	237,585 242,402	15,256 16,572	177,808 178,265	7,688 7,702	3,714 3,345	17,901 9,161	1,112,884 1,110,085		134,927 135,506

2019/20	Council Dwellings	Other Land & Buildings	Vehicles, Plant, Furniture & Equipment	Infra- structure Assets	Community Assets	Surplus Assets	Assets under Construction	Total Property, Plant & Equipment		PFI Assets included in Property, Plant & Equipment
Cost or Valuation	£000s	£000s	£000s	£000s	£000s	£000s	£000s	£000s	-	£000s
1 April 2019	654,408	254,801	27,158	225,411	8,420	1,561	11,806	1,183,565		148,551
Additions	20,197	10,409	3,859	13,230	0	952	5,536	54,183		1,164
Revaluation increases/(decreases) recognised in the Revaluation Reserve	(418)	1,193	0	0	0	364	0	1,139		(61)
Revaluation increases/(decreases) recognised in the (Surplus)/Deficit on the Provision of Services	(18,117)	(5,392)	0	0	0	0	0	(23,509)		(359)
Derecognition - Disposals	(5,518)	(190)	0	0	0	0	0	(5,708)		(77)
Derecognition - Other	0	(72)	(1,623)	(645)	0	0	0	(2,340)		0
Assets reclassified (to)/from Held for Sale	0	(4,035)	0	(1,173)	0	0	(967)	(6,175)		0
Other movements in Cost or Valuation	2,086	(469)	0	5,061	0	536	(7,214)	0		3
At 31 March 2020	652,638	256,245	29,394	241,884	8,420	3,413	9,161	1,201,155		149,221

2019/20	Council Dwellings	Other Land & Buildings	Vehicles, Plant, Furniture & Equipment	Infra- structure Assets	Community Assets	Surplus Assets	Assets under Construction	Total Property, Plant & Equipment	PFI Assets included in Property, Plant & Equipment
	£000s	£000s	£000s	£000s	£000s	£000s	£000s	£000s	£000s
Accumulated Depreciation & Impairments									
1 April 2019	0	(13,059)	(11,191)	(57,330)	(704)	(3)	0	(82,287)	(11,761)
Depreciation charge	(14,168)	(7,313)	(3,254)	(6,921)	(14)	(3)	0	(31,673)	(3,798)
Depreciation written out to the Revaluation Reserve	361	3,908	0	0	0	0	0	4,269	294
Depreciation written out to the (Surplus)/Deficit on the Provision of Services	13,640	2,337	0	0	0	0	0	15,977	1,473
Impairment (losses)/ reversals recognised in the Revaluation Reserve	0	181	0	0	0	0	0	181	0
Impairment (losses)/ reversals recognised in the (Surplus)/Deficit on the Provision of Services	0	75	0	0	0	(62)	0	13	0
Derecognition - Disposals	167	28	0	0	0	0	0	195	0
Derecognition - Other	0	0	1,623	603	0	0	0	2,226	77
Other movements in Depreciation & Impairment	0	0	0	29	0	0	0	29	0
At 31 March 2020	0	(13,843)	(12,822)	(63,619)	(718)	(68)	0	(91,070)	(13,715)
Net Book Value At 31 March 2020 At 31 March 2019	652,638 654,408	242,402 241,742	16,572 15,967	178,265 168,081	7,702 7,716	3,345 1,558	9,161 11,806	1,110,085 1,101,278	135,506 136,791

The following statement shows progress of the Authority's rolling programme for the revaluation of Property, Plant & Equipment. The basis for valuation is set out in the Statement of Accounting Policies (page 46).

Gross Book Value
2020/21
2019/20
2018/19
2017/18
Valued at current value as at:

Council Dwellings £000s	Other Land & Buildings £000s	Surplus Assets £000s	Total £000s
0	32,566	0	32,566
0	68,667	216	68,883
0	80,231	1,750	81,981
652,932	73,444	1,840	728,216
652,932	254,908	3,806	911,646

Split of Council Dwellings

Sheltered Housing Accommodation Housing with Multiple Occupants Homeless Units General Housing Stock **Total**

	52,932
5	79,344
	866
	1,839
	70,883

(i) General Housing Stock within Council Dwellings are valued at current cost less a reduction of 44% for Social Housing use:

Vacant Possession Value at 31 March 2021
Social Housing Adjustment
Net Book Value after Adjustment for Social Housing

Note 47 provides more details of the housing stock.

£000s
1,316,691
(737,347)
579,344

Property, Plant and Equipment (PPE) Valuations

The Authority's valuers have noted the following in their valuation report:

The outbreak of COVID-19, declared by the World Health Organisation as a "Global Pandemic" on the 11th March 2020, has and continues to impact many aspects of daily life and the global economy – with some real estate markets having experienced lower levels of transactional activity and liquidity. Travel, movement and operational restrictions have been implemented by many countries. In some cases, "lockdowns" have been applied to varying degrees and to reflect further "waves" of COVID-19; although these may imply a new stage of the crisis, they are not unprecedented in the same way as the initial impact. The pandemic and the measures taken to tackle COVID-19 continue to affect economies and real estate markets globally. Nevertheless, as at the valuation date, property markets are mostly functioning again, with transaction volumes and other relevant evidence at levels where an adequate quantum of market evidence exists upon which to base opinions of value. Accordingly, and for the avoidance of doubt, our valuation is not reported as being subject to 'material valuation uncertainty' as defined by VPS 3 and VPGA 10 of the RICS Valuation – Global Standards.

Property, Plant and Equipment – Group Position

2019/20	Total Property, Plant and Equipment	<u>2020/21</u>	Total Property, Plant and Equipment
Net Book Value	£000s		£000s
Authority - Total Property, Plant and Equipment	1,110,085		1,112,884
North Tyneside Trading Company (NTTC)	5,448		6,888
At 31 March 2020	1,115,533	At 31 March 2021	1,119,772

The 2020/21 NTTC values consists of property £6.865m and land £0.023m (2019/20 property £5.425m, land £0.023m).

20 Assets Held for Sale

31 March 2020		31 March 2021
£000s		£000s
239	Balance at 1 April	3,571
6,146	Additions to assets held for sale	0
(2,770)	Impairment Losses	0
(44)	Assets Sold	(2,301)
3,571	Balance at 31 March	1,270

The above assets have been measured on the Balance sheet at fair value using the following valuation techniques:

Input Level in	Valuation Technique used to measure Fair Value	31 March 2020	31 March 2021
Fair Value		Fair Value	Fair Value
Hierarchy		£000s	£000s
Level 3	Measurement technique uses significant	3,571	1,270
	unobservable inputs to determine the fair value		
	measurements.		

21 Summary of Capital Expenditure and Sources of Finance

2019/20 £000s		2020/21 £000s
652,431	Opening Capital Financing Requirement	638,964
	Capital Investment	
54,183	Property, Plant & Equipment	41,143
2,409	Share Capital	1,508
458	Intangible Assets	408
1,948	Capital Loans	1,125
8	Heritage Assets	5
6,912	Revenue Expenditure Funded from Capital Under Statute	10,445
65,918		54,634
	Sources of Finance	
(357)	Capital Receipts	(3,377)
(3,003)	Capital Receipts Set Aside	(2,849)
(29,537)	Government Grants and Other Contributions	(16,814)
(10,800)	Major Repairs Reserve	(7,103)
(13,087)	Direct Revenue Contributions	(14,096)
(22,601)	Minimum Revenue Provision	(25,987)
(79,385)		(70,226)
638,964	Closing Capital Financing Requirement	623,372
	Explanation of Movements in Year	
(3,104)	(Decrease)/Increase in underlying need to borrow (supported by Government financial assistance)	(3,104)
(6,521)	(Decrease)/Increase in underlying need to borrow (unsupported by Government financial assistance)	(8,856)
(3,842)	Movement in Assets acquired under PFI or similar Contracts	(3,632)
(13,467)	·	(15,592)

22 Capital Commitments

Council approved the General Fund Investment Plan and the Housing Investment Plan for 2021-2026 on 18 February 2021. The current contractually committed schemes contained within the approved Plan comprise of:

31 March		31 March
2020		2021
£000s		£000s
1,973	Central Services	1,162
57	Children's & Education Services	10
54	Leisure Services	95
7,310	Environment & Regulatory Services	5,384
803	Highways & Transport	998
887	Housing Services	946
225	Planning	95
11,309		8,690

Major schemes within the above totals include:

Street Lighting PFI HRA Housing Services Local Transport Plan & Highways

£000s
5,234
851
545

23 Long Term Investments

31 March 2020 £000s		31 March 2021 £000s
7,272	£1 Ordinary shares in Newcastle Airport Local Authority Holding Company Ltd	7,830
7,568	£1 Ordinary shares in North Tyneside Trading Company	9,075
0	Kier North Tyneside Limited – 200 £1 "A" ordinary shares	0
14,840	Long Term Investments - Authority	16,905
(7,568)	Intra group investments excluded	(9,075)
7,272	Long Term Investments - Group	7,830

Newcastle Airport Local Authority Holding Company Ltd

The Council redesignated its Newcastle Airport equity instrument, previously held as available for sale assets under IAS39, as fair value through other comprehensive income under IFRS9 classifications in 2018/19. This decision protects Council taxpayers from any future movements in the value of these shareholdings until such time as the shares are sold or released. In the Balance Sheet the £10.784m previously held in the available for sale reserve, in respect of Newcastle Airport, was released and taken to the Financial Instruments Revaluation Reserve.

Under the Airport Act 1986, Newcastle International Airport Limited (NIAL) was formed and seven local authorities were allocated shares in consideration for all the property, rights and liabilities that were transferred into the new company. In consideration of this transfer the Authority received shares in NIAL.

On 4 May 2001, the seven local authority shareholders of NIAL (the 'LA7') created NIAL Holdings Ltd which is 51% owned by the LA7 and 49% owned by AMP Capital Investors Limited following their purchase on 16 November 2012. The 51% holding is held in the Newcastle Airport Local Authority Holding Company Ltd, a company wholly owned by the seven authorities. The Newcastle Airport Local Authority Holding Company Ltd has a called-up share capital of 10,000 shares with a nominal value of £1 each. North Tyneside Council holds a 12.41% interest in the company valued at £7.830m (£7.272m in 2019/20). The shares are not held for trading outside of the LA7.

The valuation of the holding is reviewed each year to consider whether any events have occurred which would materially

impair the valuation. The spread of COVID-19 across the world towards the end of 2019/20 led to a sudden decline in air travel prompting the value of the shareholding to be impaired. During 2020/21 air travel to and from the airport was significantly reduced and whilst a vaccine towards the virus has been developed the travel sector has yet to see any significant increases in passenger numbers. As a result, the majority of the impairment recognised last year has been retained.

Through its shares in Newcastle Airport Local Authority Holding Company Limited the Authority has an effective shareholding of 6.33% in Newcastle International Airport Limited (and the group companies of NIAL Group Limited and NIAL Holdings Limited). The principal activity of Newcastle International Airport Ltd (Registered No 2077766) is the provision of landing services for both commercial and freight operators.

No dividend of was received for the year ended 31 December 2020 (£0.633m was received for the year ended 31 December 2019).

Members of the LA7, excluding North Tyneside Council, entered into a loan agreement with NIAL Group Limited in 2012/13, issuing £67.665m shareholder loan notes.

NIAL Group Ltd made a loss before tax of £34.025m and a loss after tax of £31.835m for the year ended 31 December 2020. In the previous year, the Group made a profit before tax of £11.007m and a profit after tax of £7.502m.

Significant Observable Inputs – Level 3

The fair value for Newcastle Airport is based on a combination of the discounted cash flow of income method together with

the guideline public company method of the market approach to valuations and other observable and unobservable factors. The last full valuation took place at 31st March 2019.

To factor in the impact of COVID-19 a weighted average of forecast earnings before interest, depreciation and tax (EBIDTA) has been derived and compared against existing EBIDTA prior to the pandemic in order to generate a downward revaluation in the share value. To ensure reasonableness this percentage has been compared against the movement in shareholdings in other world airports where the shares are actively traded.

Trading of shares only takes place when one or more of the LA7 or AMP Capital Investors Limited wishes to sell their shareholding. There are no plans to dispose of shares next year.

A request for a copy of NIAL Group Limited accounts should be made in writing to the following address: Head of Finance, South Tyneside Council, Town Hall and Civic Offices, Westoe Road, South Shields, Tyne and Wear, NE33 2RL.

Kier North Tyneside Limited

A contract with Kier North Tyneside Limited was established in September 2009, to deliver the housing and public building maintenance, housing programmed works and general capital works for North Tyneside Council. The Authority has a 20% holding in Kier North Tyneside Limited as a long-term investment (200 £1 "A" ordinary shares).

Kier North Tyneside Limited was incorporated on 8 June 2009 and started a contract with the Authority on 6 September 2009

which ran to 31 March 2019. The Authority decided not to grant the optional 5 year contract extension and the services transferred back to the Authority on 1 April 2019.

The Authority received a dividend of £0.000m during 2020/21 (£0.400m in 2019/20) from Kier North Tyneside Limited.

North Tyneside Trading Company (NTTC) & Subsidiaries

The Authority has three live and two dormant trading companies at present:

- North Tyneside Trading Company (Development) Limited (no. 09651100) was incorporated in 2015 in order to deliver part of the Authority's affordable homes programme. The company constructed 13 properties in 2016/17 and has since purchased a further 48 properties on the open market in line with its purchasing strategy. All the homes are rented out at affordable rents. The company is now trading as Aurora Affordable Homes.
- Aurora Properties (Sale) Limited (no. 10690739) was incorporated in 2017 with the aim of providing homes for sale on the open market. It completed its first project in 2018/19 at Wallington Court with its second project at the Avenue site (Empress Point) in Whitley Bay now complete and its third project at Northumberland Square in North Shields recently completed with properties now on sale.
- North Tyneside Trading Company (Consulting) Limited (no. 08326801) was incorporated in 2012 with the objective to provide services to other public bodies, and any other customers (whether public bodies or not) as considered appropriate; it is currently dormant.

• Aurora Properties (Rental) Limited (no. 10645895) was incorporated in 2017 with the aim of providing homes to be let at a market rent; it is currently dormant.

Funding for the purchase and construction of homes is provided by the Authority in the form of equity, which NTTC then passes on as equity funding to its subsidiaries. In addition, Aurora Properties (Sale) Limited also receives loan funding directly from the Authority.

In 2020/21, 1,518,000 £1 ordinary shares were purchased in NTTC by the Authority which in turn purchased £1,507,000 of equity in North Tyneside Trading Company (Development) Limited. In addition, £1,125,000 of loan funding was provided to Aurora Properties (Sale) Limited by the Authority. This funding was used as a payment for the purchase of properties, land and construction works on site.

A dividend of £0.000m was received for the year ended 31 March 2021 (£0.500m was received for the year ended 31 March 2020).

The Code of Practice requires local authorities with interests in subsidiaries, associates and joint ventures to produce group accounts in addition to their single entity financial statements where their interest is considered material. NTTC is materially significant to the overall financial position of the Authority and has therefore been consolidated into the group accounts.

Audited financial statements for the North Tyneside Trading Company and subsidiaries for their accounting period ending 31 March 2021 will be freely available from the Companies House website in due course; previous years audited financial statements are already available.

24 Short Term Debtors

This table shows the amounts owed to the Authority for which payments have not been received by 31 March 2021, but which should be repaid within one year. The figures below are net of impairment allowances set aside.

31 March		31 March
2020		2021
£000s		£000s
4,721	Central Government Bodies	10,500
2,704	Other Local Authorities	4,379
6,174	NHS Bodies	5,324
62,193	Other Entities and Individuals	60,514
75,792	Total Authority Debtors	80,717
79	Debtors – North Tyneside Trading Company	64
(500)	Intra-group debtors to be excluded	0
75,371	Total Group Debtors	80,781

This year the Authority set aside a sum of £23.228m (£20.919m 2019/20) to cover bad and doubtful debts. Of this £7.505m (£6.863m 2019/20) relates to the General Fund, £4.744m (£4.286m 2019/20) relates to the Housing Revenue Account and £10.979m (£9.770m 2019/20) relates to the Collection Fund.

25 Cash and Cash Equivalents

31 March 2020		31 March 2021
= =		
£000s		£000s
84	Cash held by the Authority	79
11,187	Schools Cash at Bank	15,590
(26,529)	Bank Current Accounts	(20,993)
52,107	Short term deposits	29,050
36,849	Total Authority Cash and Cash Equivalents	23,726
454	Cash & Cash Equivalents – North Tyneside	797
	Trading Company	
37,303	Total Group Cash and Cash Equivalents	24,523

26 Short Term Borrowing

31 March		31 March
2020		2021
£000s		£000s
(3,676)	Public Works Loans Board (PWLB)	(2,820)
(53,610)	Market Loans (including other local authorities)	(20,120)
(10,162)	Lender's Option Borrower's Option (LOBO)	(157)
(67,448)	Total	(23,097)

27 Short Term Creditors

The table below shows an analysis of the Authority's creditors as at the 31 March 2021.

31 March		31 March
2020		2021
£000s		£000s
(9,769)	Central Government Bodies	(19,414)
(6,908)	Other Local Authorities	(950)
(2,511)	NHS Bodies	(2,455)
(31,441)	Other Entities and Individuals	(38,182)
(50,629)	Total Authority Creditors	(61,001)
(771)	Creditors – North Tyneside Trading Company	(569)
500	Intra group creditors to exclude	0
(50,900)	Total Group Creditors	(61,570)

28 Provisions

Provisions have been made for known liabilities uncertain as to the amount or timing, in compliance with IAS37.

Long Term
Estimated

	Insurance Liabilities (a) £000s	Provisions (b) £000s	£000s
Balance at 1 April 2019	(4,374)	(2,138)	(6,512)
Additional provisions made	0	(4,038)	(4,038)
Amounts written off	0	0	0
Amounts used	359	96	455
Balance at 31 March 2020	(4,015)	(6,080)	(10,095)

	£00
Balance at 1 April 2020 Additional provisions made	
Amounts written off	
Amounts used	
Balance at 31 March 2021	

Long Term	Short Term	
Estimated	General	Total
Insurance	Provisions	
Liabilities		
(a)	(b)	
£000s	£000s	£000s
(4,015)	(6,080)	(10,095)
Ó	(4,525)	(4,525)
0	0	0
199	1,516	1,715
(3.816)	(9.089)	(12.905)

Short Term

General

Total

(a) Provision for Estimated Insurance Liabilities

The provision includes estimated figures for known claims against the Insurance Reserve. Due to the varied nature of these claims it is not practicable to set out expected timings of individual claims.

(b) General Provisions

The main element of the general provision relates to Business Rates Appeals of £3.342m.

The provision in relation to Business Rates arises from the localisation of Business Rates which became effective from the 1st April 2013. The Authority has set aside a provision for any potential liabilities as a result of business rate payers' appeals against rateable valuations.

Long term provisions have not been discounted as this adjustment is not expected to have a material impact on the Accounts.

29 Long Term Borrowing

The Authority's total outstanding debt repayable over 12 months as at 31 March 2021 is a principal of £397.443m. The following table analyses the debt by lender and maturity:

31 March		31 March
2020		2021
£000s		£000s
	(a) by lender category	
(377,443)	Public Works Loan Board (PWLB)	(377,443)
(15,000)	Market Loans (including other local authorities)	0
(10,000)	Lender's Option Borrower's Option (LOBO) –	(20,000)
	Commerzbank	
(402,443)		(397,443)
	(b) by maturity	
(15,000)	Maturing between 1 and 2 years	(5,000)
(24,000)	Maturing between 2 and 5 years	(34,000)
(38,475)	Maturing between 5 and 10 years	(43,475)
(324,968)	Maturing more than 10 years	(314,968)
(402,443)		(397,443)

30 Long Term Creditors

The table below shows an analysis of the Authority's creditors as at 31 March 2021.

31 March		31 March
2020		2021
£000s		£000s
(25)	Central Government Bodies	(25)
(2,021)	Other Entities and Individuals	(1,978)
(2,046)	Total	(2,003)

31 Useable Reserves

31 March		31 March
2020		2021
£000s		£000s
(55,011)	General Fund Balances and Reserves (See Note 32)	(90,711)
(26,906)	Housing Revenue Account Balance and Reserves (See	(24,727)
	Note 32)	
(10,085)	Capital Receipts Reserve	(10,851)
(3,832)	Major Repairs Reserve	(9,102)
(5,816)	Capital Grants Unapplied	(19,932)
(101,650)	Total Authority Useable Reserves	(155,323)
(8,111)	Useable Reserves – North Tyneside Trading Company	(9,216)
7,558	Intra group transactions	9,075
(102,203)	Total Group Useable Reserves	(155,464)

31 (a) General Fund Balance including Earmarked Reserves Balances

The General Fund is the statutory fund into which all the receipts of the Authority are required to be paid and out of which all liabilities of the Authority are met, except to the extent that statutory rules might provide otherwise. These rules can also specify the financial year in which liabilities and payment should impact on the General Fund Balance, which is not necessarily in accordance with proper accounting practice.

The General Fund Balance therefore summarises the resources that the Authority is statutorily empowered to spend on its services or on capital investment (or the deficit of resources that the Authority is required to recover) at the end of the financial year. Note 32 provides more details on the Authority's reserves and balances position.

31 (b) Housing Revenue Account Balance including Reserves

The Housing Revenue Account balance reflects the statutory obligation to maintain a revenue account for local authority housing provision in accordance with Part VI of the Local Government and Housing Act 1989. It contains the balance of income and expenditure as defined by the 1989 Act that is available to fund future expenditure in connection with the Council's landlord function or (where in deficit) that is required to be recovered from tenants in future years. The Housing Revenue Account Income and Expenditure Statement is shown on pages 191 to 192.

31 (c) Capital Receipts Reserve

The Capital Receipts Reserve holds the proceeds from the disposal of land or other assets which are restricted by statute

from being used other than to fund new capital expenditure or to be set aside to finance historical capital expenditure. There is also an option to use these receipts to finance certain revenue expenditure under the flexible use of capital receipts guidance. The balance on the reserve shows the resources that have yet to be applied for these purposes at the year end.

31 (d) Major Repairs Reserve (MRR)

The Authority is required to maintain the Major Repairs Reserve, which controls an element of the capital resources limited to being used on capital expenditure on HRA assets or the financing of historical capital expenditure by the HRA. The balance shows the capital resources that have yet to be applied at the year-end. See page 196 for details of the reserve.

31 (e) Capital Grants Unapplied

The Capital Grants Unapplied Account holds the grants and contributions received towards capital projects for which the Authority has met the conditions that would otherwise require repayment of the monies, but which have yet to be applied to meet expenditure. The balance is restricted by grant terms as to the capital expenditure against which it can be applied and/or the financial year in which this can take place.

32 Reserves & Balances

	Balance 1 April 2020	Transfers out 2020/21	Transfers in 2020/21	Balance 31 March 2021
	£000s	£000s	£000s	£000s
General Fund Balances	2000	20000	2000	2000
School Balances	(165)	0	(3,555)	(3,720)
General Fund	(7,000)	0	(0,000)	(7,000)
Total General Fund Balances	(7,165)	0	(3,555)	(10,720)
	(1,100)	-	(0,000)	(10,120)
General Fund Reserves				
Strategic Reserve	(15,489)	985	0	(14,504)
Insurance Reserve	(7,989)	900	(1,612)	(8,701)
Covid 19 Local Authority Support Grant	(6,089)	6,089	(1,685)	(1,685)
Support Change Fund Programme	(3,691)	20	(1,000)	(4,671)
Street Lights PFI Reserve	(2,780)	1,103	(1,357)	(3,034)
Redundancy & Remuneration Reserve	(1,660)	25	Ó	(1,635)
Schools PFI Lifecycle costs (capital)	(2,232)	705	(705)	(2,232)
Education PFI Reserve	(1,065)	172	(557)	(1,450)
Dudley & Shiremoor Joint Service Centres	(1,262)	180	(238)	(1,320)
Whitley Bay CFC PFI Reserve	(778)	132	(129)	(775)
Dedicated Schools Grant	3,262	(3,262)	7,932	7,932
Public Health Grant	(596)	596	(1,059)	(1,059)
Education Funding Agency	(759)	759	(1,448)	(1,448)
Business Rates Support Top Up	0	0	(3,307)	(3,307)
Local Restriction Support Grant	0	0	(4,661)	(4,661)
Additional Restrictions Grant	0	0	(2,738)	(2,738)
Contain Outbreak Management	0	0	(5,302)	(5,302)
Business Rates; NoTCA Growth	0	0	(1,841)	(1,841)
S31 Business Rates Relief	0	0	(13,635)	(13,635)
Education Change Reserve	0	0	(1,094)	(1,094)
General Fund Reserves (individually under £1.000m)	(4,724)	527	(2,057)	(6,254)
Other Grants (individually under £1.000m)	(1,994)	252	(4,835)	(6,577)
Total General Fund Reserves	(47,846)	9,183	(41,328)	(79,991)
Total General Fund Balances & Reserves	(55,011)	9,183	(44,883)	(90,711)

HRA Balances & Reserves

HRA Balances
North Tyneside Living PFI Reserve
New Build Council Housing
Housing PFI Lifecycle Costs
HRA Reserves (individually under £1.000m)
Total HRA Balances & Reserves
Total Balances & Reserves

Balance 1 April 2020 £000s	Transfers out 2020/21 £000s	Transfers in 2020/21	Balance 31 March 2021 £000s
(7,804)	2,802	0	(5,002)
(11,590)	127	(927)	(12,390)
(1,442)	1,204	0	(238)
(4,451)	0	(719)	(5,170)
(1,619)	51	(359)	(1,927)
(26,906)	4,184	(2,005)	(24,727)
(81,917)	13,367	(46,888)	(115,438)

	Balance 1 April 2019 £000s	Transfers out 2019/20 £000s	Transfers in 2019/20 £000s	Balance 31 March 2020 £000s
General Fund Balances				
School Balances	(1,599)	1,434	0	(165)
General Fund	(6,804)	0	(196)	(7,000)
Total General Fund Balances	(8,403)	1,434	(196)	(7,165)
General Fund Reserves				
Strategic Reserve	(14,597)	0	(892)	(15,489)
Insurance Reserve	(7,297)	452	(1,144)	(7,989)
COVID-19 Local Authority Support Grant	0	0	(6,089)	(6,089)
Support Change Fund Programme	(4,894)	1,203	0	(3,691)
Street Lights PFI Reserve	(3,350)	601	(31)	(2,780)
Redundancy & Remuneration Reserve	(2,851)	1,191	0	(1,660)
Schools PFI Lifecycle costs (capital)	(2,865)	902	(269)	(2,232)
Education PFI Reserve	(1,328)	463	(200)	(1,065)
Dudley & Shiremoor Joint Service Centres	(1,202)	86	(146)	(1,262)
Whitley Bay Customer First Centre PFI	(754)	17	(41)	(778)
General Fund Reserves (individually under £1.000m) Other Grants (individually under £1.000m)	(5,670)	1,727 1,836	(781)	(4,724)
Dedicated Schools Grant *	(3,051) (746)	746	(2,134) 3,262	(3,349) 3,262
Total General Fund Reserves	(48,605)	9,224	(8,465)	(47,846)
Total General Fund Balances & Reserves	(57,008)	10,658	(8,661)	(55,011)
	(37,000)	10,036	(0,001)	(33,011)
HRA Balances & Reserves				
HRA Balances	(7,304)	0	(500)	(7,804)
North Tyneside Living PFI Reserve	(12,221)	1,549	(918)	(11,590)
New Build Council Housing	(2,627)	1,185	0	(1,442)
Housing PFI Lifecycle Costs	(3,731)	274	(994)	(4,451)
HRA Reserves (individually under £1.000m)	(1,271)	88	(436)	(1,619)
Total HRA Balances & Reserves	(27,154)	3,096	(2,848)	(26,906)
Total Balances & Reserves	(84,162)	13,754	(11,509)	(81,917)

Purpose of main General Reserves

<u>Reserve</u>	<u>Purpose</u>
COVID-19 Local Authority Support Grant	Funding received from central government to support the Authority with the additional costs and income lost due to COVID-19
Dudley & Shiremoor Joint Service Centres	Established to provide a mechanism which takes account of project cash-flows over a 25-year period to enable the yearly equalisation of the additional costs of the Joint Service Centres.
Education PFI Reserve	Established to provide a mechanism which takes account of project cash-flows over a 30-year period to enable the yearly equalisation of the additional costs of the PFI schools.
Insurance Reserve	Risks covered by the reserve are fire, employer and third-party liability, contract guarantee bonds, motor cars, personal accident.
New Build Council Housing	Established to support the provision of New Build Council Housing.
North Tyneside Living PFI	Set up to equalise cash flows relating to the Council's North Tyneside Living PFI scheme.
Redundancy & Remuneration Reserve	Reserve to meet the expected cost of redundancies arising from the Change Programme.
Schools PFI Lifecycle Costs (Capital)	Established to provide a mechanism to reflect the costs of replacing items of equipment over the life of the contract. It doesn't represent additional cash available and lifecycle costs are paid for through the payment to the PFI contractor.
Strategic Reserve	Established to address future potential significant external pressures on the Council's budget.
Street Lights PFI Reserve	Established to provide a mechanism which takes account of project cash-flows over a 25 year period to enable the yearly equalisation of the additional costs of the Street Lighting PFI.
Support for Change Fund Programme	Reserve to support the implementation of the Change Programme.

Whitley Bay Customer First Centre PFI Reserve

Established to provide a mechanism which takes account of project cash-flows over a 25-year period to enable the yearly equalisation of the additional costs of the Customer First Centre.

Section 31 Business Rates Relief

Additional S31 grant provided by Government to cover losses local authorities faced as a result of the additional Business Rates reliefs offered to businesses during the pandemic.

Contain Outbreak Management

COVID-19 grant to assist local authorities in containing outbreaks.

Local Restriction Support Grant

COVID-19 grant to support businesses during the pandemic.

Housing PFI Lifecycle Costs

Established to provide a mechanism to reflect the costs of replacing items of equipment over the life of the contract. It doesn't represent additional cash available and lifecycle costs are paid for through the payment to the PFI contractor.

* Note re DSG (Dedicated Schools Grant) Reserve

North Tyneside continues to experience a significant increase in the numbers of children with Special Educational Needs and Disabilities (SEND). Increases since 2018/19 have made the Authority a national outlier in terms of the proportion of Education Health and Care plans maintained and the rate of increase. These plans, in excess of what would be seen to be typical, are placing the services that work with children and young people with additional needs under considerable pressure. All local authorities have a statutory responsibility to keep High Needs provision under review. Officers from the local authority are working with stakeholders to develop a pragmatic four-year recovery plan with a core objective to ensure that all children and young people are enabled to thrive within their local communities. It will continue to involve the Authority working with School's Forum, the Special School Heads Group, Primary Learning Partnership (primary headteachers), Education Improvement Partnership (secondary headteachers), the NTCCG, NHS Foundation Trust Therapeutic Services, the Parent Carer Forum and other stakeholders.

The new SEND Inclusion strategy has a clear focus on enabling children and young people with additional needs to live a 'gloriously ordinary' life and key to that is maintaining them where they will have most success and the evidence shows that this is accessing resource within their local community.

Our initial plans to strengthen the graduated approach in mainstream schools, strengthen the gatekeeping around access to High Needs top-up funding and to improve management of demand for out of borough placements by looking at the reasons behind current requests for an external placement have been impacted by the pandemic. Plans are underway to re-launch and more firmly embed the ambition of this work that will aim to increase the depth and breadth of the universal offer for all children and young people who may need support to have success in their local schools. This work will be ongoing in 2021/22.

33 Unuseable Reserves

31 March		31 March
2020		2021
£000s		£000s
(152,155)	Revaluation Reserve	(150,074)
(343,062)	Capital Adjustment Account	(362,249)
1,201	Financial Instruments Adjustment Account	1,168
465,490	Pensions Reserve	557,920
(1,166)	Deferred Capital Receipts Reserve	(963)
(19)	Collection Fund Adjustment Account	15,701
9,465	Accumulated Absences Account	7,228
(7,037)	Financial Instruments Revaluation Reserve	(7,595)
(27,283)	Total Unuseable Reserves	61,136

33(a) Revaluation Reserve

The Revaluation Reserve contains the gains made by the Authority arising from increases in the value of its Property, Plant & Equipment. The balance is reduced when assets with accumulated gains are:

- Revalued downwards or impaired and the gains are lost;
- Used in the provision of services and the gains are consumed through depreciation; or
- Disposed of and the gains are realised.

The Reserve contains only revaluation gains accumulated since 1 April 2007, the date on which the Reserve was created. Accumulated gains arising before that date are consolidated into the balance on the Capital Adjustment Account.

2019/20 £000s	
(151,293)	Balance at 1 April
(10,742)	Upward revaluation of assets
5,153	Downward revaluation of assets and impairment losses not charged to the (Surplus)/Deficit on the Provision of Services
(5,589)	Surplus on revaluation of non-current assets not posted to the Surplus on the Provision of Services
4,483	Difference between fair value depreciation and historical cost depreciation
244	Accumulated gains on assets sold or scrapped
4,727	Amount written off to the Capital Adjustment Account
(152,155)	Balance at 31 March

2020/21 £000s		
	(152,155)	
(8,426)		
6,539		
	(1,887)	
0.040	(1,007)	
3,813		
155		
	3,968	
	(150,074)	

33(b) Capital Adjustment Account

The Capital Adjustment Account absorbs the timing differences arising from the different arrangements for accounting for the consumption of non-current assets and for financing the acquisition, construction or enhancement of those assets under statutory provisions. The Account is debited with the cost of acquisition, construction or enhancement as depreciation, impairment losses and amortisations are charged to the Comprehensive Income & Expenditure Statement (with reconciling postings from the Revaluation Reserve to convert fair value figures to a historical cost basis).

The Account is credited with the amounts set aside by the Authority as finance for the costs of acquisition, construction and enhancement. The Account also contains revaluation gains accumulated on Property, Plant and Equipment before 1 April 2007, the date that the Revaluation Reserve was created to hold such gains. The Adjustments between Accounting Basis and Funding Basis under Regulations Statement (Note 3) provides details of the source of all the transactions posted to the Account, apart from those involving the Revaluation Reserve.

2019/20 £000s		2020 £00	
(215 922)	Balance at 1 April		(343,062)
(315,822)	Reversal of items relating to capital expenditure debited or credited to the CIES	20.060	
42,679	Charges for depreciation & impairment of non-current assets	38,069	
(715)	Revaluation losses/(gains) on Property, Plant & Equipment	(3,073)	
814	Amortisation of intangible assets	906	
6,912	Revenue expenditure funded from capital under statute	10,445	
(5,256)	Revenue expenditure funded from capital under statute (Grant Funded)	(7,796)	
5,671	Amounts of non-current assets written off on disposal or sale as part of the gain/loss on disposal to the CIES	7,537	
50,105			46,088
(4,727)	Adjusting amounts written out of the Revaluation Reserve		(3,968)
45,378	Net written out amount of the cost of non-current assets consumed in the year		42,120
	Capital financing applied in the year:		
(357)	Use of the Capital Receipts Reserve to finance new capital expenditure	(3,377)	
(10,800)	Use of the Major Repairs Reserve to finance new capital expenditure	(7,102)	
(18,264)	Capital grants & contributions credited to the CIES that have been applied to capital financing	(4,547)	
(6,017)	Application of grants to capital financing from the Capital Grants Unapplied Account	(4,471)	
(24,159)	Statutory and voluntary provision for the financing of capital investment charged against the General Fund and HRA balances	(27,873)	
(13,086)	Capital expenditure charged against the General Fund & HRA balances	(14,097)	(61,467)
65	Movements in the market value of investment Property debited or credited to the CIES		160
(343,062)	Balance at 31 March		(362,249)

33(c) Financial Instruments Adjustment Account

The Financial Instruments Adjustment Account absorbs the timing differences arising from the different arrangements for accounting for income and expenses relating to certain financial instruments and for bearing losses or benefiting from gains per statutory provisions. The Authority uses the account to manage premiums and discounts paid or received on the early redemption of loans. Premiums are debited to the Comprehensive Income and Expenditure Statement when they are incurred but reversed out of the General Fund Balances to the account in the Movement in Reserves Statement.

Over time, the expense is posted back to the General Fund Balance in accordance with statutory arrangements for spreading the burden on Council Tax. In the Authority's case, this period is the unexpired term of the replacement loan. Discounts are credited to the Comprehensive Income and Expenditure Statement when they are received but reversed out of the General Fund Balances to the account in the Movement in Reserves Statement. Income is posted back to the General Fund Balance in accordance with statutory arrangements over the lesser of the unexpired period of the loan or 10 years.

2019/20 £000s		£0
1,234 (33)	Balance at 1 April Proportion of premiums incurred in previous financial years to be charged in accordance with statutory requirements	
0	Proportion of discounts received in previous financial years to be credited in accordance with statutory requirements	
(33)	Amount by which finance costs charged to the Comprehensive Income and Expenditure Statement are different from finance costs chargeable in the year in accordance with statutory requirements	
1,201	Balance at 31 March	

2020/21		
£000s	£000s	
(33)	1,201	
0		
	(33)	
	1,168	

33(d) Pensions Reserve

The Pensions Reserve absorbs the timing differences arising from the different arrangements for accounting for post-employment benefits and for funding benefits in accordance with statutory provisions. The Authority accounts for post-employment benefits in the Comprehensive Income and Expenditure Statement as the benefits are earned by employees accruing years of service, updating the liabilities recognised to reflect inflation, changing assumptions and investment returns on any resources set aside to meet the costs. However, statutory arrangements require benefits earned to be financed as the Authority makes employer's contributions to pension funds

or eventually pays any pensions for which it is directly responsible. The balance on the Pensions Reserve therefore shows a substantial shortfall in the benefits earned by past and current employees and the resources the Authority has set aside to meet them. The statutory arrangements will ensure that funding will have been set aside by the time the benefits come to be paid.

2019/20 £000s		2020/21 £000s
491,648	Balance at 1 April	465,490
(43,640)	Remeasurement of the net defined benefit liability	66,240
49,020	Reversal of net charges made to the surplus/deficit for the Provision of Services for post-employment benefits	48,700
(31,538)	Employer's pensions contributions and direct payments to pensioners payable in the year included in the Provision of Services	(22,510)
465,490	Balance at 31 March	557,920

33(e) <u>Deferred Capital Receipts Reserve</u>

The Deferred Capital Receipts Reserve holds the gains recognised on the disposal of non-current assets but for which cash settlement has yet to take place. Under statutory arrangements, the Authority does not treat these gains as useable for financing new capital expenditure until they are backed by cash receipts. When the deferred cash settlement eventually takes place, amounts are transferred to the Capital Receipts Reserve.

2019/20 £000s		2020/21 £000s
(1,169)	Balance at 1 April	(1,166)
3	Transfer to the Capital Receipts Reserve upon receipt of cash	203
(1,166)	Balance at 31 March	(963)

33(f) Collection Fund Adjustment Account

The Collection Fund Adjustment Account manages the differences arising from the recognition of council tax and non-domestic rates income in the Comprehensive Income and Expenditure Statement as it falls due from Council Tax payers and Business Rates payers compared with the statutory arrangements for paying across amounts to the General Fund from the Collection Fund.

2019/20 £000s		2020/21 £000s
(1,157)	Balance at 1 April	(19)
1,138	Amount by which council tax income and non-domestic rates income credited to the Comprehensive Income and Expenditure Statement is different from council tax income and non-domestic rates income calculated for the year in accordance with statutory requirements	15,720
(19)	Balance at 31 March	15,701

33(g) Accumulated Absences Account

The Accumulated Absences Account absorbs the differences that would otherwise arise on the General Fund Balance from accruing for compensated absences earned but not taken in the year e.g. annual leave entitlement carried forward at 31 March. Statutory arrangements require that the impact on the General Fund and Housing Revenue Account Balances is neutralised by transfers to or from the account.

2019/20 £000s	
5,945	Balance at 1 April
3,817	Adjustment to the accrual required
(297)	Adjustment to the debtor in respect of leave & flexi taken in advance
3,520	Amount by which officer remuneration charged to the Comprehensive Income and Expenditure Statement on an accruals basis is different from remuneration chargeable in the year in accordance with statutory requirements
9,465	Balance at 31 March

2020/21		
£000s	£000s	
2000		
	9,465	
(2,480)		
(,,		
0.40		
243		
	(2,237)	
	, ,	
	7,228	
	•	

33(h) Financial Instruments Revaluation Reserve

The Financial Instrument Revaluation Reserve contains the gains and/ or losses made by the Authority arising from increases or decreases in the value of its investments that are measured at fair value through other comprehensive income. The balance is reduced when investments with accumulated gains are:

- Revalued downwards or impaired and the gains are lost; and
- Disposed of and the gains are realised.

2019/20		2020/21
£000s		£000s
(10,651)	Balance at 1 April	(7,037)
0	Transfer from Available for Sale Reserve	0
2 614	(Cain)/Lags on revaluation of Financial Instrument	(EE0)
3,614	(Gain)/ Loss on revaluation of Financial Instrument	(558)
(7,037)	Balance at 31 March	(7,595)

34 Contingent Liabilities

A contingent liability arises where an event has taken place that gives the Authority a possible obligation whose existence will only be confirmed by the occurrence or otherwise of uncertain future events not wholly within the control of the Council. Contingent liabilities also arise in circumstances where a provision would otherwise be made but either it is not probable that an outflow of resources will be required, or the amount of the obligation cannot be measured reliably. Contingent liabilities are not recognised in the Balance Sheet but are disclosed in a note to the accounts.

Housing Revenue Account (HRA) Water Rates Collection

For well over 20 years the Authority has acted as a collection agent on behalf of Northumbrian Water Limited in respect of HRA tenants' water and sewerage charges. In return for this service the Authority has received an annual commission which has been treated as an income stream to the HRA. The treatment of this arrangement has been called into question due to a High Court ruling during 2015/16 (Jones v London Borough of Southwark) which ruled that Local Authorities collecting water rates via the HRA were doing so as a water supplier and not as an agent of the water supplier. This has potentially significant financial implications for those affected, both in terms of the agency fee and where action has been taken against rent arrears that could be deemed to include water rates. The Court of Appeal has subsequently concluded that local authorities were a water reseller rather than an agency, meaning that discounts to tenants should have been passed on. The Authority is still considering the response to the ruling and the actions that need to be put in place.

Pension Fund Guarantors

The Authority, together with the other Tyne & Wear Councils, is guaranter to the Tyne & Wear Pension Fund in respect of employees of the North East Regional Assembly and the Association of North East Councils. The Tyne & Wear authorities also act collectively as guaranters for the pension liabilities of the North East Regional Employers Organisation (NEREO), Disability North and Percy Hedley.

The authorities involved have agreed with the Pension Fund administrators that if any of the above bodies should cease operating then any pension deficit would be repaid over an agreed repayment period. In the unlikely event of any of these bodies failing, the Authority's share of the potential pension deficit (18%) would need to be considered as part of the overall financial position of that body.

Management have considered the requirements under IAS39 (Financial Instruments: Recognition and Measurement) in respect of these arrangements and it is not felt that they meet the criteria to be included on the Authority's Balance Sheet on the grounds of materiality and unlikely event of the bodies ceasing to exist.

The Authority also acts as guarantor for the following organisations where TUPE (Transfer of Undertakings, Protection of Employment) arrangements of staff have taken place:

- Capita;
- ENGIE; and
- Lovell Partnership Limited (now Morgan Sindall).

Each of these organisations have acquired a bond to protect the Pension Fund against costs that might arise should their contract with the Authority cease prematurely.

The Authority would be liable for any liability in excess of the level of the bond. Management have considered the requirements under IAS39 in respect of these arrangements, and it is not felt that they meet the criteria to be included on the Authority's Balance Sheet on the grounds of materiality and unlikely event of the bodies ceasing to exist.

35 School Balances

Balance at 1 April 2020 Net overspend/(underspend) during year Balance at 31 March 2021

Schools with Surpluses	Schools with Deficits	Net Surplus
£000s	£000s	£000s
(9,688)	9,523	(165)
(4,786)	1,231	(3,555)
(14,474)	10,754	(3,720)

The above balances are committed to be spent solely on the Education Service of the Authority.

36 Deployment of Dedicated Schools Grant

The Authority's expenditure on schools is funded by grant monies (the Dedicated Schools Grant (DSG)) which is provided by the Education Skills & Funding Agency (ESFA). The DSG is ring-fenced and can only be applied to meet expenditure properly included in the Schools Budget, as defined in the School Finance and Early Years (England) Regulations 2018. The Schools Budget includes elements for a restricted range of educational services provided on an Authority wide basis and for the Individual Schools Budget (ISB), which is divided into a budget share for each school.

Details of the deployment of DSG receivable for 2020/21 are as follows:

Final DSG for 2020/21 before Academy recoupment

High Needs direct funding deduction Academy figure recouped for 2020/21

Total DSG after Academy recoupment for 2020/21 Brought forward from 2019/20 as agreed with the Department for Education

Agreed initial budgeted distribution in 2020/21

In year adjustments

Final budgeted distribution for 2020/21 Less actual central expenditure Less actual ISB deployed to schools

Carry forward to 2021/22

Central Expenditure	Individual Schools	Total
£000s	budget £000s	£000s
		(165,742)
		202 16,121
		(149,419)
		3,262
(6,556)	(139,602) (12)	(146,157) (12)
(6,556) 7,262 0	(139,614) 0 146,839	(146,169) 7,262 146,839
706	7,225	7,932

Further details on the Dedicated Schools Grant can be found in Note 32 to the accounts.

37 National Health Services Act 2006 Pooled Funds and similar arrangements

Until 2014/15, the Authority had two separate pooled budget arrangements under section 75 of the National Health Service Act 2006. They were both joint working relationships between health and social care and covered Intermediate Care and the Joint Loan Store. In 2015/16 these arrangements were subsumed into the Better Care Fund.

The Better Care Fund has been established by the Government to provide funds to local areas to support the integration of health and social care and to seek the achievement of national conditions and local objectives. It is a requirement of the Better Care Fund that North Tyneside Clinical Commissioning Group and North Tyneside Council establish a pooled fund for this purpose.

The partners to this pooled fund arrangement are North Tyneside Council and North Tyneside Clinical Commissioning Group (the Authority is the host partner). The pooled fund is subject to an agreement under Section 75 of the National Health Service Act 2006.

The aims and benefits of the partners in entering into this agreement are to:

- Improve the quality and efficiency of health and social care services in North Tyneside;
- · Meet the national conditions and local objectives; and
- Make more effective use of resources through the establishment and maintenance of a pooled fund for revenue expenditure on the services.

For 2020/21, the North Tyneside Council Pooled contribution represents the Improved Better Care Fund Grant which is paid to the Authority on the condition that it is pooled in the local Better Care Fund Plan.

The capital elements of the Better Care Fund are non-pooled as they are financed by grant and all spend against them must comply with the grant conditions that make pooling impossible.

COVID-19 Section 75 Agreement

On 19 March 2020, the Government issued new guidance around COVID-19 Hospital Discharge Service Requirements. The Government agreed to fully fund the cost of new or extended out-of-hospital health and social care packages for people discharged from hospital or who otherwise would be admitted into it for a limited time to enable quick and safe discharge and to reduce pressure on acute services.

The Government required that this additional support to CCGs and local authorities should be pooled using existing statutory mechanisms. Within North Tyneside a separate s75 agreement has been established, the Authority is the host partner and lead commissioner.

The contribution to the fund will be based on the monthly expenditure submissions to NHS England & Improvement and completed by the CCG and the Authority.

The level of the Authority's contribution to the Pooled Fund over the Emergency Discharge Services Period is not quantified but is notionally comprised of the level of expenditure the Authority would ordinarily have expected to fund during this period. Only the cost of new care packages and increases to existing care packages have been charged into the fund.

For the period from 1 April to 31 March 2021 the CCG's contribution was £4.141m. The Authority's contribution was nil.

For accounting purposes, the CCG's and the Authority have agreed that joint control does not exist, and the Authority has only accounted for its share within the Comprehensive Income and Expenditure Statement.

2019/20	
£000s	
	Contributions
1,647	
9,297	North Tyneside Council (Pooled)
16,604	North Tyneside Clinical Commissioning Group (Pooled)
27,548	Total Contributions
	Spend
1,493	North Tyneside Council spend in year (Non-Pooled)
154	North Tyneside Council – grant carry forward (Non-Pooled)
40.070	N
19,873	North Tyneside Council spend in year (Pooled)
6,028	North Tyneside Clinical Commissioning Group spend in year (Pooled)
27,548	Total Spend

2020/21	
£000s	£000s
1,869 9,297 17,421	
	28,587
1,200 669	1,869 20,394
	6,324
	28,587

38 Financial Instruments

Financial Instruments are recognised on the Balance Sheet when the Authority becomes party to the contractual provisions of a financial instrument. They are classified based on the business model for holding the instruments and their expected cashflow characteristics.

Financial Liabilities

Financial liabilities are initially measured at fair value and subsequently measured at amortised cost. For the Authority's borrowing this means that the amount presented in the Balance Sheet is the outstanding principal repayable (plus accrued interest).

Annual charges to the Financing and Investment Income and Expenditure line in the Comprehensive Income and Expenditure Statement are based on the carrying amount of the liability, multiplied by the effective rate of interest for the instrument.

Financial Assets

To meet Code requirements, financial assets are now classified into one of three categories:

- (a) Financial assets held at amortised cost. These represent loans and loan-type arrangements where repayments or interest and principal take place on set dates and at specified amounts. The amount presented in the Balance Sheet represents the outstanding principal received plus accrued interest. Interest credited to the CIES is the amount receivable as per the loan agreement.
- (b) Fair Value Through Other Comprehensive Income (FVOCI) These assets are measured and carried at fair value. All gains and losses due to changes in fair value (both realised and unrealised) are accounted for through a reserve account, with the balance debited or credited to the CIES when the asset is disposed of.
- (c) Fair Value Through Profit and Loss (FVTPL). These assets are measured and carried at fair value. All gains and losses due to changes in fair value (both realised and unrealised) are recognised in the CIES as they occur. The Authority has no assets classified as FVTPL during 2020/21.

Allowances for impairment losses have been calculated for amortised cost assets, applying the expected credit losses model. Changes in loss allowances (including balances outstanding at the date of derecognition of an asset) are debited/ credited to the Financing and Investment Income and Expenditure line in the CIES. The Authority has set aside £23.228m to cover bad and doubtful debts for debtors.

Changes in the value of assets carried at fair value are debited/credited to the Financing and Investment Income and Expenditure line in the CIES as they arise.

The value of debtors and creditors reported in the following table are solely those amounts meeting the definition of a financial instrument. The following categories of Financial Instrument are carried on the Balance Sheet:

	Lo	ong-term	Current	
	31 March 2020 £000s	31 March 2021 £000s	31 March 2020 £000s	31 March 2021 £000s
Financial Assets at Amortised Cost				
Short Term Investments	0	0	0	17,836
Debtors	80	80	24,861	37,731
Cash & Cash Equivalents	0	0	52,100	23,726
	80	80	76,961	79,293
Financial Assets – Fair Value through other Comprehensive Income Investments (Level 3)	14,840	16,905	0	0
Total Financial Assets	14,920	16,985	76,961	79,293
Financial Liabilities at Amortised Cost				
Loans principal	402,443	397,443	67,448	23,097
Loans accrued interest	0	0	2,979	3,097
Creditors	0	0	19,238	43,606
	402,443	397,443	89,665	69,800
Other Long-Term Liabilities PFI Schemes	109,624	105,075	4,265	4,591
Total Financial Liabilities	512,067	502,518	93,930	74,391

The 2019/20 cash and cash equivalents balance includes short term investment balances, whereas these have been separately disclosed in 2020/21. This is a presentational change only and the equivalent analysis of cash and cash equivalents for 2019/20 can be located in note 25.

Financial instruments gains and losses

The gains and losses recognised in the Comprehensive Income and Expenditure Statement in relation to financial instruments are made up as follows:

Interest on loans
Interest on PFI Schemes
Total Interest Payable
Interest Income
Net loss/(gain) for the year
Dividend Received
Net (loss)/gain for the year

2020/21				
Financial Liabilities	Financ	Financial assets		
Measured at amortised cost	Measured at	Fair value		
	amortised cost	through OCI&E		
£000s	£000s	£000s	£000s	
(14,839)	0	0	(14,839)	
(7,988)	0	0	(7,988)	
(22,827)	0	0	(22,827)	
	054		054	
0	251	0	251	
0	0	(558)	(558)	
0	0	0	0	
(22,827)	251	(558)	(23,134)	

Interest on loans
Interest on PFI Schemes
Total Interest Payable

Interest Income
Net (loss)/gain for the year
Dividend Received
Net (loss)/gain for the year

Financial Liabilities	Financ	Financial assets		
Measured at amortised cost	Loans and Receivables	Fair value through OCI&E		
£000s	£000s	£000s	£000s	
(14,789)	0	0	(14,789)	
(8,241)	0	0	(8,241)	
(23,030)	0	0	(23,030)	
0	175	0	175	
0	0	3,614	3,614	
0	0	1,533	1,533	
(23,030)	175	5,147	(17,708)	

Fair value of Financial Assets & Liabilities

Financial liabilities and financial assets classed at amortised cost and financial liabilities at amortised cost are carried in the Balance Sheet at amortised cost.

Their fair values can be estimated by calculating the present value of cash flows that will take place over the remaining term of the instruments.

31 Mar	ch 2020	
Carrying	Fair Value	
Amount		
£000s	£000s	
		Financial Assets at amortised cost
0	0	Short Term Investments
24,941	24,941	Debtors
52,100	52,100	Cash and Cash Equivalents
77,041	77,041	
		Financial Assets – Fair Value through other
		comprehensive income
0	0	Cash and Cash Equivalents
0	0	Debtors
14,840	14,840	Investments*
		Financial Assets – Fair value through profit
		and loss
0	0	Cash and Cash Equivalents
0	0	Debtors
14,840	14,840	
91,881	91,881	Total Financial Assets
		Borrowings
381,119	451,185	PWLB**
63,610	32,050	LOBO
25,162	68,446	Market Loans
469,891	551,681	

31 March 2021			
Carrying Amount £000s	Fair Value £000s		
2000	20000		
17,836	17,836		
37,811 23,726	37,811 23,726		
	·		
79,373	79,373		
0 0 16,905	0 0 16,905		
0	0		
16,905	16,905		
	-,000		
96,278	96,278		
380,263 20,157 20,120	481,743 35,789 20,094		
420,540	537,626		

31 March 2020		
Carrying Amount	Fair Value	
£000s	£000s	
19,238	19,238	Creditors
		Other Long-Term Liabilities Service Concession and Finance lease liabilities
113,889	175,235	PFI Schemes
603,018	746,154	Total Financial Liabilities

31 March 2021		
Carrying Amount	Fair Value	
£000s	£000s	
43,606	43,606	
109,667	167,659	
573,813	748,891	

^{*} The Authority holds a 6.33% share in Newcastle International Airport Limited. These shares are not traded in an active market. The fair value for Newcastle Airport has been assessed at 31 March 2021 based on a combination of the discounted cash flow of income method together with the guideline public company method of the market approach to valuations. The fair value of shares as at 31 March 2021 is £7.830m (2019/20 £7.272m). North Tyneside Trading Company is wholly owned by the Authority and these shares are not traded in an active market. The fair value shown above has been based on historic cost (cost of shares). Following review there is no evidence that we need to impair any of the value of the company. The value of the shares as at 31 March 2021 is £9.075m (2019/20 £7.568m).

PFI Liabilities are classified as Level 2 inputs – inputs other than quoted prices included within Level 1 that are observable for the asset, either directly or indirectly.

Newcastle Airport – Level 3 inputs. The fair value for Newcastle Airport is based on a combination of the discounted cash flow of income method together with the guideline public company method of the market approach to valuations and other observable and unobservable factors. The last full valuation took place at 31 March 2019.

Fair Value of Financial Instruments Carried at Amortised Cost

Where investments and borrowings are not quoted on an active market a Level 1 valuation is not available. To provide a fair value which provides a comparison to the carrying amount a net present value approach has been adopted, which provides an estimate of the value of payments in the future in today's terms as at the Balance Sheet date. The Authority's accounting policy uses early repayment rates to

^{**}For loans from the Public Works Loans Board (PWLB), replacement rates from the PWLB have been applied to provide the fair value under PWLB debt redemption procedures.

discount future cash flows. Their fair value can be assessed by calculating the present value of the cash flows that take place over the remaining life of the instruments (Level 2), using the following assumptions:

- For loans from the PWLB payable, premature repayment rates from the PWLB have been applied to provide the fair value under PWLB debt redemption procedures.
- For non-PWLB loans payable, PWLB premature repayment rates have been applied as proxy to provide the fair value under PWLB debt redemption procedures.
- For loans receivable prevailing benchmark market rates have been used to provide the fair value.
- No early repayment or impairment is recognised.
- Where an instrument has a maturity of less than twelve months or is a trade or other receivable the fair value is taken to be the carrying amount or the billed amount.

Nature and extent of risks arising from Financial Instruments

The Authority's activities expose it to a variety of financial risks:

- Credit risk the possibility that other parties might fail to pay amounts due to the Authority;
- Liquidity risk the possibility that the Authority might not have funds available to meet its commitments to make payments; and,
- Market risk the possibility that financial loss might arise for the Authority as a result of changes in such measures as interest rates and stock market movements.

The Authority's overall risk management programme focuses on the unpredictability of financial markets and seeks to minimise potential adverse effects on the resources available to fund services. Risk management is carried out by the Treasury Management Team, under policies approved by Authority in the 'Treasury Management and Annual Investment Strategies'. This provides written principles for overall risk management, as well as written policies covering specific areas such as interest rate risk, credit rate risk and the investment of surplus cash. The annual Treasury Management Strategy is available on the Authority's website.

Credit risk

The Authority recognises expected credit losses on all its financial assets held at amortised cost or FVOCI, either on a 12 month or lifetime basis. Only lifetime losses are recognised for trade receivables (debtors) held by the Authority. Impairment losses are calculated to reflect expectations that the future cashflows might not take place because the borrower could default on their obligations. Credit risk plays an important role in assessing losses.

Credit risk arises from deposits with banks and financial institutions, as well as credit exposures to the Authority's customers. Deposits are not made with banks and financial institutions unless they meet the Authority's minimum credit requirements. This is assessed using information on these institutions provided by our external Treasury Management advisors, assessing the credit risk of the counterparty and the duration of the investment. The Authority's lending policy is set out in the Annual Investment Strategy.

No credit limits were exceeded during the financial year ended 31 March 2021 and the Authority does not expect any losses from non-performance by any of its counterparties in relation to investments/deposits. No exposure is expected in relation to deposits with financial institutions.

Liquidity risk

As the Authority has ready access to borrowings from the Public Works Loans Board, there is no significant risk that it will be unable to raise finances to meet its commitments under financial instruments. Instead, the risk is that the Authority will be bound to replenish a significant proportion of its borrowings at a time of unfavourable interest rates. The Treasury Management Strategy is to continually review the profile of maturity dates so that it does not expose the Authority to undue risk by ensuring that a significant proportion of its borrowings do not mature at any one time.

The maturity structure of all financial liabilities, including borrowing, is as follows:

31 March		31 March
2020		2021
£000s	Liabilities outstanding	£000s
381,119	Public Works Loans Board	380,263
20,162	LOBO	20,157
68,610	Market Loans	20,120
19,238	Creditors	43,606
113,889	PFI liabilities	109,666
603,018		573,812
90,815	Less than 1 year	67,856
21,382	Between 1 and 2 years	10,761
35,305	Between 2 and 5 years	57,915
66,951	Between 5 and 10 years	73,440
388,565	More than 10 years	363,840
603,018		573,812

Market risk

Interest rate risk

The Authority is exposed to significant risk in terms of its exposure to interest rate movements on its borrowings and investments. Movements in interest rates have an impact on the Authority. For instance, a rise in interest rates would have the following effects:

- Borrowings at fixed rates the fair value of the borrowings will fall; and,
- Investments at fixed rates the fair value of the assets will fall.

Borrowings and investments are not carried at fair value; so nominal gains and losses on fixed rate borrowings and investments would not impact on the Comprehensive Income and Expenditure Statement.

The Treasury Management Team has an active strategy for assessing interest rate exposure that feeds into the setting and monitoring of the annual budget. The budget is monitored bi-monthly during the year which allows any adverse changes to be accommodated. The analysis will also advise on whether new borrowing taken out is fixed or variable. Authorities are required to disclose the impact of interest rate changes on their financial assets and liabilities. Whilst there is provision in the Treasury Management Strategy for variable loans, no such loans were in place during 2020/21.

According to this investment strategy, as at 31 March 2021, if interest rates had been 1% higher with all other variables held constant, the financial effect would be:

31 March		31 March
2020 £000s		2021 £000s
	Change in fair value of fixed rate investments	(58)
77,327	Increase in fair value of fixed rate borrowing liabilities (which does not have an impact on the Comprehensive Income and Expenditure Statement)	33,541

The impact of a fall in interest rates would be as above but with the movements reversed.

Price risk

The Authority does not generally invest in equity shares; consequently, it is not exposed to losses arising from movements in the prices of shares. However, the Authority has invested in North Tyneside Trading Company Limited as outlined in Note 23. The value of this investment is £9.075m and due to the nature of the investment it is deemed to be illiquid.

The Authority also holds an investment in Newcastle Airport Local Authority Holding Company Ltd which has been redesignated as fair value through Other Comprehensive Income & Expenditure under IFRS9 classifications. Further details can be found in Note 23.

Foreign exchange risk

The Authority has no financial assets or liabilities denominated in foreign currencies and thus no exposure to loss arising from movements in exchange rates.

Amounts arising from expected credit losses (Financial Assets at amortised cost)

Allowances for impairment losses have been assessed, applying the expected credit losses model. It has been concluded that expected credit losses are not material. The debtor's figure is net of the provision for bad debt of £7.505m (£5.635m 2019/20).

39 Notes to the Cash Flow - Operating Activities

The cash flows for operating activities include the following items:

Group	Council	
2019/20	2019/20	
£000s	£000s	
115	115	Interest Received
(23,808)	(23,808)	Interest Paid
1,033	1,533	Dividends Received

Group 2020/21 £000s	Council 2020/21 £000s
109	109
(22,789)	(22,789)
0	Ö

The surplus/deficit on the provision of services has been adjusted for the following non-cash movements:

Group 2019/20	Council 2019/20		Group 2020/21	Council 2020/21
£000s	£000s		£000s	£000s
31,672	31,672	Depreciation & Impairment	33,027	33,027
10,289	10,289	Revaluations	1,969	1,969
814	814	Amortisation of intangible assets	906	906
12,937	12,936	Increase/(Decrease) in Creditors	11,446	11,148
(10,149)	(11,933)	(Increase)/Decrease in Debtors	(2,832)	(3,725)
(4,121)	(434)	(Increase)/Decrease in Inventories	(236)	16
17,482	17,482	Movement in the Pension Liability	26,190	26,190
5,671	5,671	Carrying amount of non-current assets sold	7,536	7,536
3,648	3,648	Other non-cash items charged to the surplus/deficit on the provision of services	2,970	2,970
68,243	70,145		80,976	80,037

The surplus/deficit on the provision of services has been adjusted for the following items that are investing and financing activities:

Group 2019/20 £000s	Council 2019/20 £000s
(6,965)	(6,965)
(27,986)	(27,986)
(34,951)	(34,951)

Proceeds from the sale of property, plant and equipment, investment property and intangible assets

Any other items for which the cash effects are investing or financing cash flows

Group	Council
2020/21	2020/21
£000s	£000s
(8,667)	(8,667)
(30,819)	(30,819)
(39,486)	(39,486)

40 Notes to the Cash Flow – Investing Activities

Operating activities within the Cash Flow Statement include the following cash flows relating to investing activities.

Group 2019/20	Council 2019/20		Group 2020/21	Council 2020/21
£000s	£000s		£000s	£000s
(58,336)	(56,907)	Purchase of Property, Plant & Equipment, investment property and intangible assets	(42,163)	(42,163)
0	(2,409)	Purchase of short-and long- term investments	(19,243)	(19,243)
(1,458)	(2,078)	Other payments for investing activities	(1,596)	(1,393)
6,968	6,968	Proceeds from the sale of Property, Plant & Equipment investment property and	8,670	8,670
		intangible assets		
0	0	Proceeds from short- and long- term investments	0	0
32,343	32,343	Other receipts from Investing Activities	28,426	28,426
(20,483)	(22,083)	Net Cash Flows from Investing Activities	(25,906)	(25,703)

41 Notes to the Cash Flow – Financing Activities

Group 2019/20 £000s	Council 2019/20 £000s		Group 2020/21 £000s	Council 2020/21 £000s
106,470	106,470	Cash receipts of short- and long-term borrowing	15,000	15,000
(89,801)	(89,801)	Repayment of short- and long-term borrowing	(64,564)	(64,564)
(4,014)	(4,014)	Cash payments for the reduction of the outstanding liabilities relating to finance leases and on-balance sheet PFI contracts	(4,320)	(4,320)
902	902	Other payments for financing activities	(3,117)	(3,136)
13,557	13,557	Net Cash Flows from Financing Activities	(57,001)	(57,020)

42 Inventories

31 March 2020 £000s		31 March 2021 £000s
327	HRA Stock – Construction Contract	329
878	General Fund Stock (libraries, catering)	859
1,205	Authority Total	1,188
6,912	North Tyneside Trading Company (NTTC) Inventories *	7,161
8,117	Group Total	8,349

^{*} The inventory for NTTC relates to land and buildings, it is the cost of completed properties pending sale on the open market.

43 Basis of Preparation Note

Going Concern

The Council's financial statements for 2020/21 have been prepared on a going concern basis. The concept of a going concern assumes that an authority's functions and services will continue in operational existence for the foreseeable future. The provisions in respect of going concern reporting requirements reflect the economic and statutory environment in which local authorities operate. These provisions confirm that, as authorities cannot be created or dissolved without statutory prescription, they must prepare their financial statements on a going concern basis of accounting. In accordance with the CIPFA Code of Local Government Accounting (2020/21), the Council is required to prepare its financial statements on a going concern basis unless informed by the relevant national body of the intention for dissolution without transfer of services or function to another entity. The accounts are prepared on the assumption that the Council will continue in operational existence for the foreseeable future and at least up to the end of March 2023.

The Council continues to face unprecedented challenges, including the continuing impact of COVID-19, in delivering essential services whilst resources are constrained. The award of Government funding towards the end of financial year 2020/21 straddling two financial years resulted in a significant increase in earmarked reserves at the year-end, a position which is consistent with other local authorities. In addition to the direct costs of responding to the pandemic and lost income in 2020/21 the Council's focus on critical service delivery means that previously agreed savings have also slipped this financial year into 2021/22. The impact of this and new savings proposals are being considered as part of the Medium Term Financial Plan for the period 2022/23.

North Tyneside Council has a high level of balances of cash and short-term investments, totalling £29.050 million at 31 March 2021 and a projected cash balance in excess of £17.000 million at 31 March 2023. The Council's cash flow is monitored daily by management and the Council does not forecast any cash flow shortage through to 31 March 2023. The Council maintains a cautious and risk-based strategy to cashflow. Cash balances are forecast to remain positive for at least 12 months following approval of the financial statements, and currently are forecast to do so up to at least March 2023. The Council has used surplus cashflow throughout 2020/21 to repay maturing debt which has contributed to an under-borrowed position of £95.166m, as such the Council will not borrow above the approved Capital Financing Requirement to support the capital strategy and cashflow. The Council, as part its cash flow modelling, has undertaken a prudent approach, ensuring the Council will maintain an efficient level of working capital for the going concern period.

The Council is continuing to work with the UK Government to monitor the level of additional cost pressures and reduced income levels arising from COVID-19 in 2021/22. The legacy impact of the pandemic on the Authority's resources is a key part of the risk considerations in 2022/23 and beyond and the impact of considered as part of the Medium Term Financial Plan for 2022-2026. The Council continues to regularly monitor its financial position and provide full financial updates to the Council as appropriate, including options on addressing any new budget gaps and spending pressures. This may include potential national flexibilities, reprioritisation of earmarked reserves and balances, restrictions on expenditure, including recruitment, revisions to service delivery or service standards and identification of additional saving measures. We are continuing to liaise with the UK Government on ensuring sustainable funding going forward.

The Council's current Reserves & Balances Policy sets an objective to hold a minimum uncommitted General Fund balance within its Strategic Reserve of £10.000m. The Strategic Reserve balance at 31 March 2021 was over £14.500 million. Should projections highlight that the minimal General Reserve balance will be breached, an immediate recovery plan will be implemented to recover the position.

The Council has a track record of responding to areas of overspend and as well as delivering a net underspend of £2.500m in 2020/21. The November position for 2021/22, presented to Cabinet on 24 January 2022, indicates a pressure of £5.247m (of which £3.941m is attributable to the on-going impact of COVID-19), however confidence remains that additional pressures can be contained through mitigating actions taken through senior management actions and additional grant funding. Any deficit would be funded from the Strategic Reserve, the General Fund balance would be maintained at a level in accordance with the Authority's Reserves and Balances policy.

44 Prior Period Adjustments

Officer Remuneration

The 2019/20 comparatives have been restated so that they are prepared from a complete dataset, as some officers were identified as being erroneously omitted, and to remove the disclosure of staff employed by Voluntary Aided and Trust schools as the contract of employment of these individuals is not with the Council. The impact of this restatement has been summarised in the table below.

Remuneration Banding	2019/20 Total Employees (Restated)	2019/20 Total Employees (Original)
Remuneration band £50,000 - £54,999	41	81
Remuneration band £55,000 - £59,999	35	57
Remuneration band £60,000 - £64,999	21	55
Remuneration band £65,000 - £69,999	11	19
Remuneration band £70,000 - £74,999	5	17
Remuneration band £75,000 - £79,999	4	6
Remuneration band £80,000 - £84,999	0	2
Remuneration band £85,000 - £89,999	2	4
Remuneration band £90,000 - £94,999	3	4
Remuneration band £95,000 - £99,999	0	1
Remuneration band £100,000 - £104,999	1	3
Remuneration band £105,000 - £109,999	0	1

Remuneration band £110,000 - £114,999	0	1
---------------------------------------	---	---

Exit packages

The 2019/20 comparatives have been restated to remove the disclosure of staff employed by Voluntary Aided and Trust schools, as the contract of employment of these individuals is not with the Council. The comparatives have also been restated to reflect exit packages agreed in year, rather than paid in year, in line with the requirements of the CIPFA Code. The impact of this restatement has been summarised in the table below.

Exit package cost band	Total number of packages agreed		Total cost of exit pacl	kages in each band
	2019/20 restated	2019/20 original	2019/20 restated	2019/20 original
£0-£20,000	23	28	£132,000	£151,000
£20,001 - £40,000	5	6	£143,000	£163,000
£100,001 - £150,000	0	2	£0	£204,000

45 Events after the Balance Sheet Date

There are no events after the balance sheet date to report.

46 Annual Governance Statement (AGS)

Scope of Responsibility

North Tyneside Council is responsible for ensuring that its business is conducted in accordance with the law and proper accounting standards. It must make sure that public money is safeguarded and properly accounted for, and is used economically, efficiently and effectively. North Tyneside Council also has a duty under the Local Government Act 1999 to make arrangements to secure continuous improvement in the way in which its functions are exercised, having regard to a combination of economy, efficiency and effectiveness.

In discharging this overall responsibility, North Tyneside Council is responsible for putting in place proper arrangements for the governance of its affairs, facilitating the effective exercise of its functions, which includes arrangements for the management of risk.

North Tyneside Council has approved and adopted a Code of Corporate Governance, which is consistent with the principles of the CIPFA/SOLACE framework "Delivering Good Governance in Local Government". A copy of the Code can be found on our website or can be obtained from Legal Services. This Statement explains how North Tyneside Council has complied with the code and also meets the requirements of regulation 6(1)(a) of the Accounts and Audit Regulations 2015 in relation to the publication the Annual Governance Statement (AGS).

The purpose of the governance framework

The governance framework comprises the systems, processes, culture and values by which the Authority is directed and controlled. It sets out the activities through which it accounts to, engages with and leads the community. It enables the Authority to monitor the achievement of its strategic objectives and to consider whether those objectives have led to the delivery of appropriate, cost effective services.

The system of internal control is a significant part of that framework and is designed to manage risk to a reasonable level. It cannot eliminate all risk of failure to achieve policies, aims and objectives and can therefore only provide reasonable and not absolute assurance of effectiveness. The system of internal control is based on an ongoing process designed to identify and prioritise the risks to the achievement of North Tyneside Council's policies, aims and objectives. By evaluating the likelihood of those risks being realised and the impact should they be realised, it allows the Authority to manage them efficiently, effectively and economically.

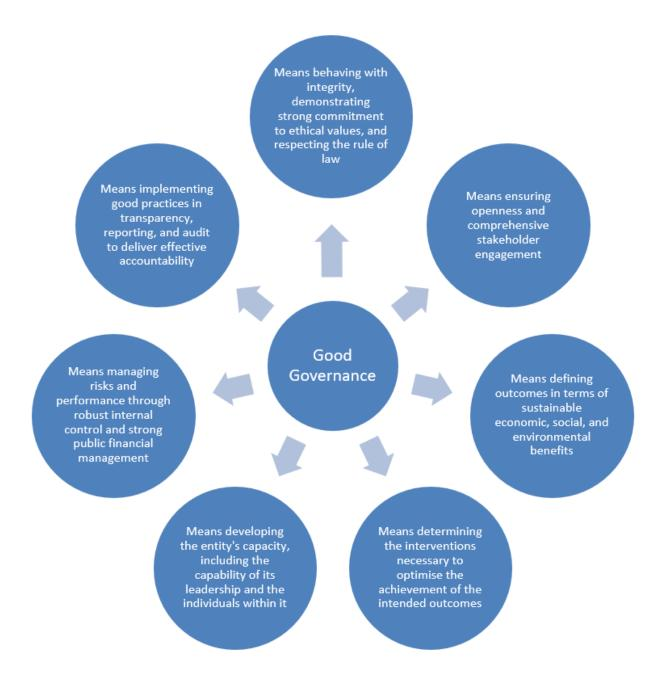
An Annual Report is produced by the Chief Internal Auditor, part of which provides an opinion from Internal Audit on the overall adequacy and effectiveness of the Authority's control environment. This Statement includes any control issues that the Chief Internal Auditor has deemed significant and should be included within the AGS. These are identified where appropriate and referenced to the Annual Audit Report.

The governance framework has been in place at North Tyneside Council for the year ended 31 March 2021 and up to the date of approval of the Annual Financial Report.

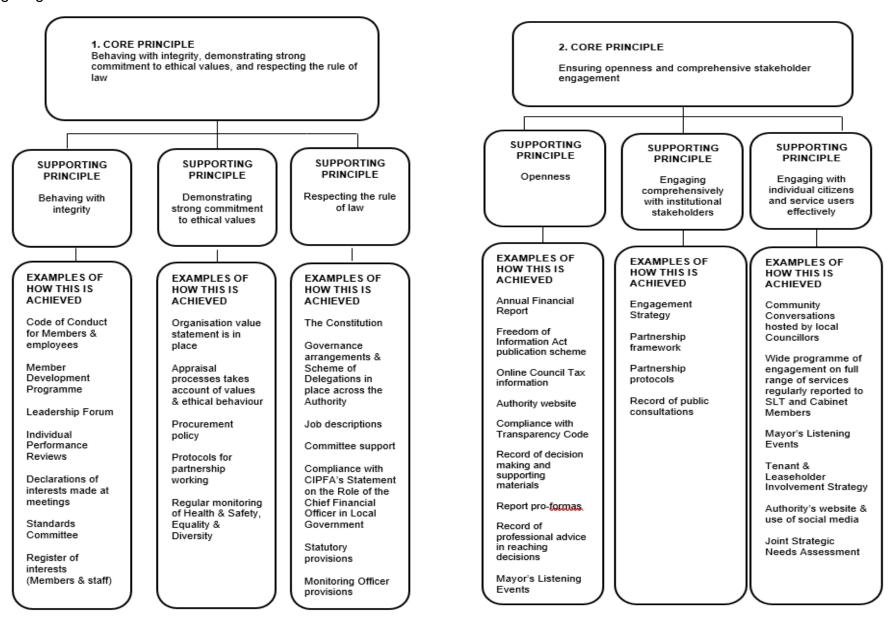
The governance framework

The governance framework is based on the core principles of corporate governance included in the CIPFA/SOLACE Framework. These principles are underpinned by key features that need to be in place to allow an authority to demonstrate that they comply with these principles. The diagram below sets out the seven fundamental principles:

Notes	s to	the	Acco	unts
INCIC	ว เบ	HIC	\neg	กนานอ



The key features that underpin each of the core principles, together with examples of how the Authority achieves them are outlined in the following diagrams.



3. CORE PRINCIPLE

Defining outcomes in terms of sustainable economic, social, and environmental benefit

SUPPORTING PRINCIPLE

Defining outcomes

EXAMPLES OF HOW THIS IS ACHIEVED

Our North Tyneside Plan 2020 - 2024

Efficiency Programme

Joint Strategic Needs Assessment

Health & Wellbeing Strategy

North Tyneside Strategic Partnership

Service Plans

Performance Management Framework

Community engagement and involvement

SUPPORTING PRINCIPLE

Sustainable economic, social and environmental benefits

EXAMPLES OF HOW THIS IS ACHIEVED

The Investment Plan

Capital Investment Strategy

Strategic Property Group & Investment Programme Board

Corporate Performance Management

External Audit review

Regular budget monitoring

Record of decision making and supporting materials

4. CORE PRINCIPLE

Determining the interventions necessary to optimise the achievement of the intended outcomes

SUPPORTING PRINCIPLE

Determining interventions

SUPPORTING PRINCIPLE

Planning interventions

SUPPORTING PRINCIPLE

Optimising achievement of intended outcomes

EXAMPLES OF HOW THIS IS ACHIEVED

Budget monitoring to Cabinet & Finance Sub-Committee

Regular meetings between Cabinet Members and Senior Officers

Service & Corporate Performance Reports

Officer attendance, support and advice for the various Committees and Sub-Committees of the Authority

Evidence based policy making

EXAMPLES OF HOW THIS IS ACHIEVED

All Council and Committee reports include a risk management section

Risks jointly owned by Senior Leadership Team and Cabinet. Progress on risk management is reported to Cabinet on a regular basis

Partnership framework

Communication strategy

Budget guidance and protocols

Corporate plans

EXAMPLES OF HOW THIS IS ACHIEVED

Feedback surveys

Budgeting guidance and protocols

Financial strategy

Service plans

Corporate plans

5. CORE PRINCIPLE

Developing the entity's capacity, including the capability of its leadership and the individuals within it

SUPPORTING PRINCIPLE

Developing the entity's capacity

EXAMPLES OF HOW THIS IS ACHIEVED

Council Plan

Service Plans

Workforce plan

Organisational development plan

Member Development Programme

Shared Services Management Board

Protocols on Member/Officer Relations

SUPPORTING PRINCIPLE

Developing the capability of the entity's leadership and other individuals

EXAMPLES OF HOW THIS IS ACHIEVED

Learning & Development Framework

Member Development Programme

Leaders for the 21st Century Programme

Managers Development Programme

Releasing the Potential of the Workforce Programme

Leadership Forum

Appropriate training

Working with Members training

6. CORE PRINCIPLE

Managing risks and performance through robust internal control and strong public financial management

SUPPORTING PRINCIPLE

Managing risk

SUPPORTING PRINCIPLE

Managing performance

SUPPORTING PRINCIPLE

Robust internal control

EXAMPLES OF HOW THIS IS ACHIEVED

Risk management procedures and protocol in place

Risk management is undertaken at strategic, corporate and operational level

Risks jointly owned by Senior Leadership Team and Cabinet. Progress on risk management is reported to Cabinet on a regular basis

Corporate whistle blowing policy in place

All Council and Committee reports include a risk management section

EXAMPLES OF HOW THIS IS ACHIEVED

Rigorous clearance process for Cabinet and Council reports

Calendar of dates for submitting, publishing and distributing timely reports

Publication of agendas and minutes of meetings

Agreement on the information that will be needed and timescales

Financial standards, guidance

Financial regulations and standing orders

EXAMPLES OF HOW THIS IS ACHIEVED

Risk management strategy

Audit plan

Audit reports

Risk management strategy and policy in place

Annual Governance Statement

Audit Committee in place

Scheme of delegation is in place

6. CORE PRINCIPLE (continued) 7. CORE PRINCIPLE Managing risks and performance through robust internal control Implementing good practice in transparency, reporting, and audit to and strong public financial management deliver effective accountability SUPPORTING SUPPORTING PRINCIPLE PRINCIPLE SUPPORTING SUPPORTING SUPPORTING PRINCIPLE PRINCIPLE PRINCIPLE Strong public Managing data financial Implementing good Implementing good Assurance and management practices in reporting practice in effective accountability transparency EXAMPLES OF EXAMPLES OF HOW THIS IS HOW THIS IS ACHIEVED ACHIEVED **EXAMPLES OF EXAMPLES OF** EXAMPLES OF HOW THIS IS HOW THIS IS HOW THIS IS Data management Budget monitoring ACHIEVED ACHIEVED ACHIEVED framework and reports procedures Consultation during Annual financial Recommendations Internal Audits budget process statements which have informed Designated data include key points positive protection officer External Audits raised by external Website improvement scrutineers Data protection Annual financial Annual report Annual Governance policies and report Annual Governance Statement procedures Compliance with Statement Data quality Transparency Code Standards procedures and Format follows best Committee reports practice External Audit Data validation completion reports procedures Compliance with E-learning in place CIPFA's Statement on the Role of the Strategic Information Head of Internal Management Forum Audit Information Management Strategy

Review of effectiveness

North Tyneside Council has responsibility for conducting, at least annually, a review of the effectiveness of its governance framework including the system of internal control. The review of effectiveness is informed by the work of the Chief Executive, Director of Public Health and Directors of Service within the Authority who have responsibility for the development and maintenance of the governance environment.

Listed below are the processes that are applied in maintaining and reviewing the effectiveness of the governance framework on a continuing basis:

- The Full Council The Full Council is responsible, within the scope of its responsibilities under law, for ensuring that the Authority's business is conducted in accordance with the law and proper standards, and that public money is safeguarded and properly accounted for, and used economically, effectively and efficiently. All reports to Full Council document the financial, legal and operational implications of the decisions to be made. Reports are reviewed to ensure there are no governance issues identified or, where such an issue is identified, to ensure that it is appropriately addressed. The Elected Mayor, the Chief Executive and Chair of Council have signed this document;
- The Council's Executive The Council's Executive comprising the Elected Mayor and Cabinet is responsible, within the scope of its responsibilities under the law, for ensuring that the Authority's business is conducted in accordance with the law and proper standards, and that public money is safeguarded and properly accounted for, and used economically, effectively and efficiently. All reports to Cabinet document the financial, legal and operational implications of the decisions to be made. Reports are reviewed to ensure there are no governance issues identified or, where such an issue is identified, to ensure that it is appropriately addressed. The findings of the AGS are reported to, and discussed with, the Elected Mayor;
- Head of Paid Service The Head of Paid Service is responsible for the corporate and overall strategic management of the Authority's staff in accordance with Section 4 of the Local Government and Housing Act 1989;
- Chief Finance Officer The Chief Finance Officer (CFO) has statutory duties in relation to the financial administration and stewardship of the Authority arising from Section 151 of the Local Government Act 1972. The CFO has completed a governance statement which outlines the arrangements that are required to ensure that the CFO duties can be carried out effectively. The statement is based on "The Role of the Chief Finance Officer" published by CIPFA;

- **Monitoring Officer** The Monitoring Officer has responsibility for promoting and maintaining high standards of conduct and reporting any actual or potential breaches of the law or maladministration to the Full Council and/or to the Cabinet as set out in Section 5(2) of the Local Government and Housing Act 1989;
- The Senior Leadership Team The Senior Leadership Team acts as the organisation's overall 'management board', providing strategic direction to enable the business of the Authority to be undertaken. The Team provides ultimate assurance to the Cabinet and non-executive Members in relation to the governance arrangements in place. The AGS is reviewed by the Senior Leadership Team as part of the production of the Statement;
- The Audit Committee The Audit Committee improves corporate governance by reviewing the stewardship of the Authority's resources. The Audit Committee enhances the profile of audit throughout the Authority and enables it to be strong and effective. The findings of the annual governance review are reported to the Audit Committee. The terms of reference of the Audit Committee state that they receive the information necessary to undertake an annual review of the effectiveness of the Authority's system of internal control, will agree the methodology for the preparation of the AGS and will monitor the action plan prepared to address the issues identified in the AGS;
- Overview, Scrutiny & Policy Development The Overview, Scrutiny & Policy Development Committee is about improving services for the people of North Tyneside by influencing decision makers. This is achieved by: acting as a critical friend to the Elected Mayor and Cabinet, investigating issues of interest and concern to communities within North Tyneside, involving communities in its work and making recommendations to decision makers on how services can be improved. There are currently seven Overview, Scrutiny & Policy Development sub-committees which cover all Authority services:
 - Finance;
 - Adult Social Care, Health and Well Being;
 - Children, Education, and Skills;
 - Environment;
 - Economic Prosperity;
 - Housing; and
 - Culture & Leisure
- Standards Committee The Standards Committee is responsible for the promotion and maintenance of high ethical standards
 within the Authority, helping to secure adherence to the Members' Code of Conduct, monitoring the operation of the Code within
 North Tyneside, the provision of training to members in relation to the Code and to requirements for disclosure of interests. The
 Committee also promotes and reviews the Whistleblowing Policy for Members and conducts hearings following investigation and

determines complaints made against Councillors in respect of alleged breaches of the Code of Conduct (including following requests for review);

- Health & Wellbeing Board The Health & Wellbeing Board is in place to ensure that there is an integrated approach to the provision of health and social care services in the area. The Board is responsible for: encouraging the commissioners of health and social care services to work in an integrated manner to improve the health and wellbeing of people in the area, including the making of joint arrangements; preparing a Joint Strategic Needs Assessment, Joint Health and Wellbeing Strategy and Pharmaceutical Needs Assessment; and encouraging the commissioners of health-related services, such as housing, to work closely with the Board and the commissioners of health and social care services. The Authority's Director of Public Health and statutory Director of Adult Social Services and Children's Services form part of the Adult Social Care, Health & Wellbeing Board;
- Corporate Assurance Group The Corporate Assurance Group consists of the Chief Executive, statutory Director of Adult Social Services and Children's Services and other senior officers involved in Safeguarding. The Group not only provides adequate and regular assurance for the statutory functions for Adult and Children's Services, but enables a strategic discussion of trends, pressures, special measures for specific establishments/service areas or client groups. It also enables the performance, engagement and resource commitment of partners to be kept under review, as well as providing a regular link with the Safeguarding Board Chairs. A primary function of the Group is to provide the evidence by which the Chief Executive, Elected Mayor and Cabinet Members fulfil their statutory responsibilities to adults and children within the borough in both a retrospective scrutiny of performance and a forward view of pressures and challenges facing the services which will inform corporate decisions on resources and capacity;
- Internal Audit Internal Audit plays a key role in the assessment of the control environment. Although part of the Authority's overall control framework, Internal Audit is not a substitute for effective internal control. The Chief Internal Auditor provides an annual summary of the results and conclusions of the year's work, this report includes an opinion on areas included within the AGS;
- Risk Management Groups Risk Management is undertaken at operational, strategic and corporate level and is also a main element of managing our key projects and partnerships. The Authority's Senior Leadership Team takes an active part in ensuring that strategic risks are identified and managed taking into consideration the Authority's priorities. Those strategic risks that are exceptional in nature are managed at corporate level and are jointly owned by the relevant member of the Senior Leadership Team and Cabinet Member. All risks are reviewed on a regular basis by the relevant risk management group and governing body to ensure that they are being managed effectively, with progress reported to Senior Management, relevant Board, Senior Leadership Team, Cabinet, and the Audit Committee;

- External Audit Officers meet regularly with the External Audit team, who also attend key Council meetings. Action plans are formulated to address any formal recommendations raised by external inspectors. The views of our external auditors are expressed through the Annual Audit Letter and the Audit Completion Report; and
- Partnerships a monthly Operational Partnership Board (OPB) is attended by key officers within the Council and the Partner. The Cabinet Member for Finance and Resources (for Equans) and the Cabinet Members for Housing, Environment & Transport and Community Safety & Engagement (for Capita) also attend the relevant meeting. The OPB is the main interface between North Tyneside Council and Equans/Capita. It provides a forum for the day-to-day management of the Partnership and is responsible for ensuring that performance targets are met, that the payment and performance mechanism operates correctly, that a high-performance relationship and culture is developed, and that problems or issues and contract variations are resolved. The OPB reviews performance and budget reports from the relevant Partner and any risks or issues escalated to it by Equans/Capita or the Commercial Services Team. The OPB escalates risks and issues to the Strategic Partnership Board, which in turn escalates risks and issues to Cabinet as appropriate.

All of the above work has been used in compiling this Statement and arriving at an assessment of the internal control arrangements in place within the Authority.

Impact of Covid-19 on Governance

The global pandemic has changed how every organisation has worked over the last 18 months – North Tyneside Council has been no different. The Annual Governance Statement has given consideration to the impact of those changes. Two things have been very different in governance terms and were examined during the review of the effectiveness of governance arrangements.

The first was the suspension of face-to-face meetings for Elected Members and then, as a consequence of national legislation, the power given to Councils to defer their Annual Meetings. Throughout the pandemic, however, the Senior Leadership Team has worked closely with the Mayor and Cabinet and tried to ensure all Members were briefed on progress and decision taking. Care was taken to ensure Council Governance activities were in line with national guidance and legislation. Part of the planned recovery work was a specific focus on political and democratic recovery working to ensure Committees were able to work virtually as quickly as possible; no decisions proper to Council, Cabinet or Committees have been missed.

The second was the move of over 1,000 of the Officer team to work from home. While this posed a major technological challenge, appropriate IT security arrangements were in place aligned to the roll-out of Office 365. In addition, the Scheme of Delegations, Contract Standing Orders and all other usual decision taking arrangements remained in place with oversight consistent to business as usual. Where certain arrangements were made to continue to pay contracts during the lockdown period, national procurement guidance on supplier relief was applied and all appropriate decisions recorded as would be normal via the Waiver and BMS systems.

The successful completion of the Covid-19 Recovery Programme signals an end to our emergency response and a return to a business-as-usual state, with Cabinet and committee meetings returning to face to face and employees being welcomed back to the office in a safe and controlled manner. The Authority will focus on building a better North Tyneside, creating the conditions for a Borough that continues to thrive.

Overall assessment of Governance Arrangements in place

Any system of internal control can provide only reasonable and not absolute assurance that assets are safeguarded, that transactions are authorised and properly recorded, that material errors or irregularities are either prevented or would be detected within a timely period and that significant risks impacting on the achievement of the Authority's objectives have been mitigated.

The annual report produced by the Chief Internal Auditor has been reviewed and there are no significant governance issues that were identified. See "Annual Governance Statement 2020/21" section of the Internal Audit Service report "2020/21 Opinion on the Framework of Governance, Risk Management and Control".

As a result of reviewing the evidence outlined, the Senior Leadership Team has taken the view that as a whole, the governance arrangements in operation during 2020/21 within the Authority were adequate.

Outlook

As a result of reviewing the evidence outlined in sections 3 and 4, together with the Authority's assurance statement, some issues were identified that will need to be monitored during 2021/22. These issues relate to the changing nature of the Authority and local government as a whole. If the Authority failed to address these challenges properly it may result in future governance issues. Outlined below is a summary of these key challenges:

Review of 2020/21 AGS Action Plan - October 2021 Update

Potential Governance Issue	Factors Driving the Governance Issue	Update to Controls Identified in November 2020 Audit Committee Report
Housing Revenue Account (HRA) – there is a risk that the Authority will be unable to protect its housing asset and services to tenants as a result of reduced income to the HRA.	Government policy on Welfare Reform has resulted in a number of direct challenges to rent collection, for example the Spare Room Subsidy and the Benefit Cap. Further Welfare Reform changes, including the roll out of Universal Credit that commenced in May 2018. The rent increase is likely to be affected due inflation rates currently being so low. This will impact on to the government formula of CPI + 1% calculation resulting in reduced resources within the HRA Business Plan Restructure of the Neighbourhood service has taken place, bringing in more resource to mitigate the impact of Welfare Reform and full UC role out.	 Any impact from changes in Government legislation is reflected in the HRA plan and approved by Cabinet as part of the annual review of the HRA. Revised 30-year Capital Investment Plan is in place. The Authority has representation on the MHCLG (Ministry for Housing, Communities & Local Government) and the CIPFA HRA working groups. Specific issues can be raised through these forums and the Authority can also comment and influence changes on HRA regulations. The Financial Inclusion Strategy sets out how the Authority and its partners will support its residents to better manage their finances and maximise their income. Self-service/agile working, through the implementation of self service and agile working overall costs should be reduced. The Government announced during 2018 that it will be removing restrictions on the HRA borrowing cap, and that authorities will purely

Potential Governance Issue	Factors Driving the Governance Issue	Update to Controls Identified in November 2020 Audit Committee Report
		 operate under the same rules that apply to the General Fund in accordance with the Prudential Code i.e. affordability being the key issue. The direct delivery of the repairs, maintenance and construction service brings with it, financial benefits creating greater financial flexibility to balance the HRA. A watching brief will be kept on the implications of any further Government proposed changes as they arise, and appropriate representations will be made to Government. The HRA Business Plan will be adapted as a result of low inflation rates that will impact on the rent increase resulting in lower level of income to support the original plan.

Potential Governance Issue	Factors Driving the Governance Issue	Update to Controls Identified in November 2020 Audit Committee Report
Implementation of Universal Credit Full Service – there is a risk on resident's finances both in them receiving the payment and their ability to manage their finances on a monthly basis. Risks also exist around the HRA if rent arrears increase as a result.	The impact of the Universal Credit (UC) roll out over 2019/20. The full service was implemented on 2 May 2018 by Job Centres in North Tyneside. This brings families with children into scope. The potential impact on resident's finances and the delay in receiving initial payment is a concern, although Government have provided some additional support measures with 2 weeks additional Housing Benefit and promotion of advanced payments. Resident's ability to make and maintain claims online and their ability to manage finances on a monthly basis is also a challenge. The impact on the HRA, as claimants receive their Housing element of UC directly and have to make payment to the authority (currently Housing Benefit paid direct to Local Authority) is a challenge to maintain rent collection levels.	 Partnership working to support the claimants of UC with Community and Voluntary Sector and Job Centre Plus. Referral mechanisms established to support residents with ICT Skills to claim and update UC claims as well as managing budgets. Promotion of Direct Debit. Also use of alternative payment arrangements where appropriate to support vulnerable residents. Expanding the UC Support Team to ensure that arrears balances are closely monitored and controlled. Introduced Employability Officers x3 to support claimants back into employment. Introduced analytical software to target support to the most vulnerable UC claimants. An officer is in place to manage the electronic real-time notifications that are received from the Department for Work and Pensions in relation to new claims and payments. There has been an increase in UC claim numbers throughout Covid-19 but well-established support

Potential	Factors Driving the	Update to Controls Identified in
Governance	Governance Issue	November 2020 Audit Committee
Issue	Governance issue	Report
Efficiency Savings Programme There is a risk that if the programme is not successfully	Reductions in central government funding combined with increasing demand levels for the Authority's services has required the Authority to develop new ways of working. The Authority is aiming	arrangements are in place to offer support to new claimants. Governance framework – there are monthly updates via Senior Leadership Team (SLT) and the Leadership Forum. In addition, as part of the Financial Management Function quarterly Budget &
implemented the Authority may be unable to deliver improved services and meet the increased demand on Council services within reducing	to deliver high quality services with fewer resources at its disposal. The challenge that reducing resources places on the Medium Term Financial Plan make savings a key part of the strategic financial planning for the	 Performance Sessions are held with Cabinet Members. This ensures that there is visibility and accountability. Regular updates are reported to Lead Member Briefings. This informs Cabinet Members of progress and of any issues. A refreshed Joint Strategic Needs Assessment (JSNA) is in place which
There is a risk that budget monitoring does not fully align with the efficiency programme.	Authority to ensure service delivery is not affected.	 provides a new approach to needs assessment to provide an improved foundation for the Efficiency Statement. The Risk Register highlights and reports key risks attached to the strategic aims of the Efficiency Savings Programme. The Efficiency Savings Programme Board receive this report enabling informed decisions to be made. The Authority continues to use the governance structure in place for budget setting and budget monitoring

Potential Governance Issue	Factors Driving the Governance Issue	Update to Controls Identified in November 2020 Audit Committee Report
		to regularly review any potential impact of Covid-19 on the ability to deliver the Efficiency Savings Programme.
Impact of the development of the Integrated Care System (ICS) across North East and North Cumbria and the Integrated Care Partnerships ICPs) (which have replaced the former Sustainability and Transformation Plans) –there are concerns about the extent to which the Authority has been a true partner in its development. The concern centres on engagement and involvement of local authorities and understanding	The purpose of the ICS and ICPs in the NHS is to ensure that health and care services are based upon the needs of local populations in order to support the successful implementation of the NHS 5 Year Forward View (5YFV) and the NHS Long Term Plan. The ICS and ICPs are intended to bring together key partners across Clinical Commissioning Groups (CCGs), Foundation Trusts, local authorities and other health and care service providers to improve health outcomes and to better manage operational challenges in the NHS to achieve sustainability. The ICS has identified a number of priority areas of work including prevention, optimising health services, digital transformation, workforce transformation and mental health.	 Following previous controls identified, including the letter from North Tyneside Council to NHS England and monitoring by the Director of Health, Education, Care and Safeguarding and the Chair of the Health and Wellbeing Board, a Health Scrutiny Committee has been established jointly across local authorities. The Chair of the Health and Wellbeing Board and senior council officers have received updates and a number of presentations from chief officers within the NHS on the progress of the ICS, ICP and the Long-Term Plan and the implications at the meetings of the North Tyneside Health and Wellbeing Board. The Directors of Health, Education, Safeguarding and Care and of Public Health are involved in the ICS work streams relating to prevention, mental health and child health. A watching brief will be kept on the implications of the Government's

Potential Governance Issue	Factors Driving the Governance Issue	Update to Controls Identified in November 2020 Audit Committee Report
the financial implications of the plans upon the ability of the Authority to deliver services to residents, such as, adult social care, children's services and public health.		Green Paper on Care and Support for Older People and the Green Paper on Prevention. Once they are published considerations will need to be made to any changes coming as a result.
Business Rates - There are a number of risks with new Government proposals to move to a 75% or 100% retention policy.	There are on-going discussions and moves by Central Government to implement 100% Business Rate Retention for Local Authorities. This initiative was delayed in the previous parliament with a one-year settlement removing the 75% pilot and returning the Authority to 49% retention for 2020/2021. Increased retention would potentially give local authorities greater ability to plan for the long term, more financial independence and an increased incentive to generate growth as a greater % of business rates will be retained.	 The Authority, along with its North of Tyne partners, entered a 75% retention pool for 2019/20. This was to act as a trial for the impact a switch in national policy might have on North Tyneside, but it was announced in the recent Spending Round that the 75% pilots will not continue into 2020/21, meaning NTC will return to 49% retention. A Task & Finish Group, Business Rates Retention, has been set-up to influence central government direction on the proposed Business Rates Retention system. This has involved the establishment by the Local Government Association (LGA) and MHCLG of an officer-level steering group and 3 working groups. The working groups meet regularly and cover service responsibilities,

Potential Governance Issue	Factors Driving the Governance Issue	Update to Controls Identified in November 2020 Audit Committee Report
	However, a lack of business growth or the shutting of a business will have a negative impact on the Authority's revenues. The Authority will also have to bear an increased % of business rates appeals; this was previously 50%. The current business rates system has a safety net in place for those local authorities that see a reduction in business rate income by more than 7.5%. It is anticipated that this will stay in place, but this hasn't been confirmed. The Covid-19 pandemic has had a significant impact on the global economy and there is a risk that businesses will not survive. In addition, Covid-19 has seen businesses adapt to new ways of working with increased levels of homeworking. There is a risk that demand for office space reduces. Both factors present a significant	needs & redistribution, system design, accounting & accountability and business interests. Presentations have been received from MHCLG both to the region and jointly to the Local Government Association. The Authority considers and responds to consultations issued on the proposed changes to business rates. Weekly monitoring of the Valuation Office appeals data is carried out to gain an understanding of the Authority's position. MHCLG continue to consult on business rate retention as it links in with Governments Fair Funding Review and devolution of further responsibilities. Proposals to change risk on appeals, Central Government bearing cost, with top slice to each authority's funding. Valuation Office Agency have introduced new appeals process from 1 April 2017 called check, challenge, appeal which introduces additional processes to reduce the number of appeals made. Large reduction in number of appeals has

Potential Governance Issue	Factors Driving the Governance Issue	Update to Controls Identified in November 2020 Audit Committee Report
	risk to the resources available to the Authority.	been seen in first year of scheme. The Authority has made prudent judgements on potential impact of appeals on the collection fund accounts and monitor this on a monthly basis. • Along with the new valuation list being delayed until April 2023, the Government's fundamental review of the whole of the Business Rates system is currently ongoing. This will add to the uncertainty currently surrounding financial planning.
Information Governance – there is a risk in relation to information governance that unless there are robust policies and systems in place and implemented there is a possibility that sensitive data may be lost. If the Authority fails to have robust policies in place	Some information held by the Authority is extremely sensitive in nature which requires robust policies and systems to be in place to ensure that it is as secure as possible, and that staff are fully aware of the procedures that they need to follow when dealing with such information. From May 2018 the General Data Protection Regulation (GDPR) came into force. The GDPR sets out a number of new requirements for organisations. The new regulation places greater emphasis on	 Compulsory e-learning in respect of information sharing and information governance awareness training. It is mandatory for all staff and Members handling information to undertake regular e-learning. Information Governance and Security Group. This is an assurance group which consists of the Director of Law and Governance and relevant Senior Managers. Their role is to help to ensure that the Authority's information governance, IT systems, and processes are fit for purpose. The Group enables Senior Managers to ensure that consistency is applied to the approach to information

Potential Governance Issue	Factors Driving the Governance Issue	Update to Controls Identified in November 2020 Audit Committee Report
there is a risk that the Data Protection Act could be breached leading to fines and compensation claims.	accountability, for example informing residents in more detail about how the Authority will handle their data, shorter timescales for dealing with subject access requests and breaches, increased fines for non-compliance, data protection impact assessment (DPIA) must be carried out prior to commencing new processing activities, considering data privacy and protection at the start of a project (also known as Privacy by Design).	 governance and sign off of referrals to the Information Commissioner's Office. Information Management Strategy, this sets out how the Authority will manage its information going forward. Information governance standards for the sharing of information with partners. Data sharing was included in the contractual arrangements with both the Business and Technical Partners. An additional data sharing agreement has been produced for the business partner to reflect ICT services. It sets out procedures that staff need to follow in order to obtain access to information systems. A Data sharing Agreement is also in place for the Trading companies. Strategic Information Governance Officer – providing a corporate approach working with day to day managers of the information governance processes and procedures, ensuring a training plan is in place and implemented. The Authority's Senior Information Risk Owner sits at SLT level, overseeing Information Governance operations.

Potential Governance Issue	Factors Driving the Governance Issue	Update to Controls Identified in November 2020 Audit Committee Report
		 Work is continuing to embed data protection legislation across the Authority. Privacy Notices have been produced, the procedure for data protection requests has been reviewed and implemented and the Information Governance policies have been updated. Current data sharing and data processing agreements have been reviewed and updated and work continues on the Archive to reduce the number of documents being stored. Implementation of ICT Tooling which will include SharePoint will introduce a Records Management System which will include robust document retention and disposal systems. As part of the review of the ICT Strategy, a governance board has been established recognising the links between ICT and Information Governance. Its membership includes the SIRO, relevant Cabinet Members and Directors of service. It will help ensure that ICT enables us to take a confident and robust approach to information governance and security.

Potential Governance Issue	Factors Driving the Governance Issue	Update to Controls Identified in November 2020 Audit Committee Report
Partnerships – There is a risk that partner organisations governance arrangements and service plans do not align with the Authority's.	The Authority needs to continue to manage and review governance arrangements that are in place in respect of all partnerships to ensure required services are continued to be delivered against agreed service plans whilst demonstrating value for money. In addition, the Authority needs to ensure that boundaries and responsibilities remain clear and are robustly managed, recognising that operations and staffing in both partner organisations and the Authority change over time.	 The Governance structure that is in place ensures that the governance to manage partnerships is in place, e.g. Strategic Partnering Boards, Operational Partnering Boards, Senior Client Groups and a Commercial Group. The performance payment mechanism ensures that the correct payments are made in relation to the partners. Alignment of the Efficiency Statement with Equans strategic plans will ensure all parties are aware of how the business partnership is working towards developing the Authority's priorities and Equans business plan. Equans and Capita continue to work with the Authority to deliver the 'Our North Tyneside Plan' along with Efficiency Statement objectives. The aim is to ensure that partnership delivery plans are in line with policy objectives. This is reflected in their annual service plans. Development and monitoring of the Annual Service Plan for both partnerships continues and performance against these plans are reported through OPB and SPB.

Potential Governance Issue	Factors Driving the Governance Issue	Update to Controls Identified in November 2020 Audit Committee Report
		 A Schedule 9 Benchmarking Value for Money review is scheduled for year 8 of both the Capita and Equans contracts (2020) and work is underway for these reviews. A review of "Good Value" will demonstrate a contributing to and informing of the Authority's Best Value performance plan and support the Authority in satisfying its duty of Best Value. Overview & Scrutiny Committee had selected the Equans contract as one of the areas they wish to review. These started in 2019 and continued through 2020 and into 2021. The review has been completed with recommendations presented to and agreed with Cabinet.
Exit from the European Union - there is a risk that the Authority may be placed at a disadvantage or miss out on opportunities afforded by the change, following the decision to leave the European Union	The decision to leave the EU has resulted in a number of uncertainties including whether Central Government will fill the gap left by European Funding on a like for like basis. There is also the potential impact on businesses within North Tyneside which will vary depending on their reliance on Europe as a market and their sensitivity to fluctuations in	 The ongoing potential impact from leaving the EU continues to be included in the Authority's Financial Strategy. This will help to ensure that potential areas of impact following EU exit will be highlighted and included (where relevant) in budget planning. Funding was made available from Central Government to help deal with any adverse impacts from Brexit. This will alleviate some of the financial and resource pressures the

Potential Governance Issue	Factors Driving the Governance Issue	Update to Controls Identified in November 2020 Audit Committee Report
(EU) in both financial and economic growth terms. There is an opportunity to work closely with other local authorities, NELEP and the North of Tyne Combined Authority within the region to exploit new areas of growth and financial streams.	monetary value. The full extent of the impact will not be clear until the precise trade terms are known which will apply once the UK formally leaves the EU. Opportunities will also arise covering: An opportunity for partnership between businesses and the Authority to work together more effectively to stimulate and support economic growth opportunities; An opportunity for a comprehensive approach to establish the River Tyne as a hub for offshore and renewable energy investment; and There is an opportunity for local authorities to work more collaboratively with wider business partners through the Combined Authority and the North East Local Enterprise Partnership (NELEP).	 Authority may face when managing the impacts from Brexit. Existing regeneration schemes are planned against known funding opportunities. This minimises the impact on schemes if funding opportunities are withdrawn. Keep a watching brief, this will ensure that any changes whether to funding or legislation will be identified and acted upon. The Authority is a member of various regional groups. This will help the Authority to keep up to date on progress and have the opportunity to exert influence via these groups, for example the Local Government Association. Effective high-level engagement with key businesses. Appropriate high-level relationships will enable us to monitor emerging impact of Brexit on our key businesses. Explore alternative funding opportunities. This will enable the Authority where possible to secure future funding that is not reliant on the EU. The Authority has established a Brexit Working Group. The group will oversee the management of Brexit

Potential Governance Issue	Factors Driving the Governance Issue	Update to Controls Identified in November 2020 Audit Committee Report
Devolution – There is a risk that the Authority may not be able to maximise the opportunities	The North of Tyne authorities have established a North of Tyne Mayoral Combined Authority following a Devolution deal from Central Government. This required the previous	 across the Authority. It takes into account information and guidance received from Central Government and regional groups. The group has identified and is managing risks attached to Brexit and it assesses the resilience of the Authority to ensure we are prepared to deal with the impact. The North of Tyne Combined Authority is now in existence, with its first elected Mayor in office. The Elected Mayor and Deputy Mayor are members of the North of Tyne Cabinet.
presented by securing a devolution deal for North of the Tyne (NOT).	arrangements with the North East Combined Authority (NECA) to change. The Authority will need to be mindful of any on-going governance issues the new Combined Authority may bring, specifically around their impact on North Tyneside Council.	 The North Tyneside Officer Working Group continues to meet to ensure information is shared and all parties are involved to maximise the potential benefits for North Tyneside. Chief Officers within North Tyneside Council are currently occupying critical roles in the new Combined Authority.
Workforce (including Recruitment and Retention) & Succession Planning – There	There is a risk that the Authority fails to align its workforce, in terms of skills and experience, in order to deliver the right priorities, leaving the Authority unable to	 Workforce planning will ensure that service areas have the tools to align the workforce requirement to the delivery of service. Organisational Development Plans are in place and reviewed by SLT

Potential Governance Issue	Factors Driving the Governance Issue	Update to Controls Identified in November 2020 Audit Committee Report
is a risk that our workforce planning may not meet the needs of the Authority especially with regards to recruitment, remuneration and retention within some of our services especially Social Care and Public Health, and succession planning more generally across all areas.	deliver the Our North Tyneside Plan.	 annually to ensure that the programmes we are running align themselves to the Authority's priorities. Recruitment sign off for vacancies is made by the Head of Resources ensuring that there is a business need to undertake a recruitment exercise and that those vacancies are controlled. Sign off and monitoring process for voluntary redundancy and enhanced redundancy requests are made by the Head of Resources to make sure that the right decisions are made and challenged appropriately, ensuring a consistent approach. The apprenticeship strategy supports the expansion of entry routes into the organisation, particularly for young people and our hardest to reach group of residents.
Covid-19 Recovery – There is a risk that we may fail to manage long term recovery from the coronavirus (Covid-19)	This risk has been raised due to the need to respond to and plan for the long-term recovery from the impact of Covid-19 based upon the Authority's planning assumptions as set out below. In line with the Government's Covid-19 Recovery Strategy:	The Authority's 3 phase recovery Programme agreed by Cabinet in June 2020 has now been successfully completed. An end of Programme closure assessment and report has been produced and will be reviewed by Cabinet on 20 September 2021.

Potential Governance Issue	Factors Driving the Governance Issue	Update to Controls Identified in November 2020 Audit Committee Report
pandemic well, within the Authority and wider across the community and economy within North Tyneside.	 The Authority must adapt to live with the virus in the community for the foreseeable future; Easements to lockdown and the restart of businesses and services set by Government will be very gradual and on a phased basis; The "test, track and trace" arrangements will slow the spread of the virus and the Authority will work with partners on local outbreak control measures; Shielding for the most medically critically vulnerable will remain for some time and the Authority will need to retain its support arrangements for those people; The Authority will see a changing nature of demand for some services such as Adult Social Care; Social distancing and good respiratory hygiene will be key to manage the spread 	 All Programme workstreams have now closed, with no outstanding milestones remaining. There were 6 remaining workstreams open in the final week of phase 3 of the Programme. A progress review on the delivery of the phase 3 milestones for each of these workstreams has been carried out as part of the Programme closure process. It has concluded that all open workstreams have delivered all milestones. A representative from the communication and marketing team will continue to be a member of the North Tyneside Outbreak Control Board. They will also continue to provide key links with regional recovery activity. Any pertinent and relevant information will be disseminated by standard organisational internal communication, social media, and press releases. The Programme support team will continue to monitor all Government bulletins and information received and will continue to record and distribute key details as required. This process will remain in place until the end of October 2021.

Potential Governance Issue	Factors Driving the Governance Issue	Update to Controls Identified in November 2020 Audit Committee Report
	of infection and all workplaces, schools and other education facilities, retail settings and public spaces will need to be Covid-secure; • PPE will still be required where appropriate and the Authority will follow and promote Government guidance on its use such as the use of face coverings on public transport and in some other settings; • There will be a significant financial impact for the Authority; and • The economic impact across the Borough as a whole will be substantial – nationally the forecast is for 14% GDP down this year and 15% GDP up next year.	 The final weekly report from RCG to Lead Members was carried out on 23 August and the final written Lead Member briefing, was circulated on Friday 30 July 2021. To ensure the Elected Mayor and Lead Members are able to continue to successfully lead the impact from the pandemic in the Borough. The dashboard of key performance indicators, developed by RCG, will continue to be shared with the Elected Mayor and Lead Members weekly, and a senior representative from the Outbreak Control Board, will attend LMB monthly, to report the latest information. Local Outbreak Control arrangements will remain in place to respond to the ongoing management of outbreaks. This includes delivery of the LOMP. During the final phase of the Programme, it was necessary for RCG to consider pressures brought about by the number of people in our teams required to self-isolate and the impact this had on the delivery of council services. Service areas business continuity plans were reassessed and continue to be managed. The successful completion of the Covid-19 Recovery Programme

Potential Governance Issue	Factors Driving the Governance Issue	Update to Controls Identified in November 2020 Audit Committee Report
		signals an end to our emergency response and a return to a business-as-usual state, with a focus on building a better North Tyneside – creating the conditions for a Borough that continues to thrive. • There is a refresh of the Our North Tyneside Plan underway and this will reflect the ongoing priorities for North Tyneside from the pandemic. Linked to that, is the work already started to understand the impact of the pandemic on socio-economic inequalities. We'll be doing more on this over the summer by speaking to residents, Members and partners and it will be used to refresh the Joint Health and Wellbeing Strategy with the North Tyneside Health and Wellbeing Board. • MTFP planning continues to model the potential financial risks from the legacy of Covid-19; particular focus on areas supported by Government grant funding during the pandemic and what pressures remain when the grant funding ends.
Finance and Resources – There is a risk that due to significant	The exact trajectory of future funding to local Government in general remains uncertain. The spending review for 2020/21 was	Flexibility within the savings plans and approach to managing the in- year budget. Flexibility will allow us to reconfigure if the assumptions that

Potential Governance Issue	Factors Driving the Governance Issue	Update to Controls Identified in November 2020 Audit Committee Report
historic reduction in local authority core funding and the ongoing uncertainty of funding beyond 2020/21; compounded with patchwork funding for social care and the introduction of new funding formulas for schools, the Authority may not be able to make appropriate plans to ensure its financial sustainability.	announced as a one-year review with the Government's intention to carry out a full spending review for the three years beyond 2020/21. An outcome of the current Covid-19 response is that the Government have advised that the spending review, fair funding review and the move to 75% business rate retention will be paused for a further year. This brings further uncertainty from a financial planning perspective. Additional funding for social care for 2020/21 was announced and the Adult Social Care precept proposed for 2021. The expectation that Adult Social Care pressures are funded through Council Tax increases continues to leave the burden with residents and gives no indication of the long-term plans for funding social care. The Adult Social Care green paper is still awaited. Demand for services for vulnerable adults and children continue to grow. Services have continued to reshape and	have been made prove to be incorrect. It should be noted that due to the outbreak of Covid-19 the 2020/21 saving targets were not achieved. Bi-monthly budget reporting to Cabinet. Publicly reporting to Cabinet on each project as part of the Financial Plan ensures challenge on the financial benefits of the Creating a Brighter Future programme. Any inflationary impact will be considered as part of the monitoring report. Budget reports are also taken to Finance Sub-Committee. Reporting to the Overview & Scrutiny Committee as required. Ensures checks and challenge for each project on performance and nonfinancial benefits of the savings programme. Monthly progress reports are now submitted to Overview & Scrutiny Committee. Investment Programme Board monitors and manages the Investment Plan receiving reports on exceptions. Outcomes are reported to Cabinet, Finance Sub-Committee and relevant scrutiny sub-committees as part of the budget monitoring process. Our local Prudential Code

Potential Governance Issue	Factors Driving the Governance Issue	Update to Controls Identified in November 2020 Audit Committee Report
	respond to the challenge of reducing resources however there are increasing numbers of children at risk, and we are well versed on the impact of an ageing population. Our schools continue to face financial challenges not least from unfunded legislative requirements, rising High Needs and the impact of the shift to the national funding formula. The authority carries the risk associated with a small number of high value deficits, with an indication the number of schools in deficit may grow. The borough continues to grow and has seen strong housing growth in recent years. This brings with it, additional demand for services across the borough. Responding to increased waste collection, the impending changes to recycling and waste management from central government and contracting arrangements will bring additional/new cost pressures, the funding of which is uncertain.	 provides clear parameters on affordability. We work closely with national, regional and sub-regional financial networks to help ensure we are informed and aware and contribute to the debate regarding any national developments. Key financial officers meet on a regular basis to discuss strategic financial issues. This group will be the key group to deliver the finance workstream during recovery from Covid-19. Contribute to ongoing Government consultation on matters affecting local government finance e.g. 75% business rate retention, Fair Funding Review and school funding. Being involved in the consultation process enables any issues or concerns specific to NTC to be highlighted before final decisions are made. However, this has been suspended due to Covid-19. Regular Covid-19 update with Finance Officers to ascertain the current financial pressures to understand the scale of impact and consider potential solutions.

Potential Governance Issue	Factors Driving the Governance Issue	Update to Controls Identified in November 2020 Audit Committee Report
	Future resource forecasts have been provided within the current Financial Plan however the fundamental uncertainty beyond 2021/22, and the potential impact from Brexit adds to the risk of developing a financial plan and ensuring financial sustainability of the authority. The impact of Covid-19 has financial repercussions for 2021/22 and beyond adding further uncertainty to the ability to ensure financial sustainability of the Authority through financial planning.	

Signatures

We, the undersigned, propose to ensure the areas identified above are monitored during the coming year in order that the governance arrangements within the Authority remain effective. These will be reviewed throughout the year.

Signed:

Elected Mayor Chief Executive

Chair of Council

Date: 03/02/2022

I confirm that the Audit Committee (at its meeting on 6 October 2021) was satisfied on the basis of the information available to it, that the Annual Governance Statement 2020/21, which is required, under the Regulations governing the audit of local government accounts, has been prepared and approved after due and careful enquiry.

Chair of the Audit Committee

Date: 03/02/2022

5.0 Supplementary Financial Statements and Explanatory Notes

5.1 Housing Revenue Account – Income & Expenditure Statement for year ended 31 March 2021

The Housing Revenue Account (HRA) Income & Expenditure Statement shows the economic cost in the year of providing housing services in accordance with generally accepted accounting practices, rather than the amount to be funded from rents and government grants. Authorities charge rents to cover expenditure in accordance with regulations, this may be different from the accounting cost. The increase or decrease in the year, on the basis of which rents are raised, is shown in the Movement on the HRA Statement.

2019/20	Note		20/21
£000s		£000s	£000s
	<u>Expenditure</u>		
11,467	Repairs & Maintenance	13,723	
13,143		10,526	
2,178	PFI Unitary Charge Payments	2,914	
124	Rents, Rates, Taxes and other charges	344	
1,020		559	
	Capital Charges – including Depreciation,		
20,673	Revaluation and Impairment of non-current assets 55	12,593	40,659
48,605	Total Expenditure		
	<u>Income</u>		
(56,041)	Dwelling rents (Gross)	(56,795)	
(670)		(681)	
(2,998)	Charges for services and facilities	(3,044)	
(1,983)	·	(2,085)	
(7,693)	PFI Credits	(7,693)	(70,298)
(69,385)	Total Income		
(20,780)			(29,639)
	Comprehensive Income & Expenditure Statement		

2019/20	Note		2020/21	
£000s			£000s	£000s
317	HRA service's share of Central Costs		317	
2,485	HRA share of other amounts included in the whole Authority Cost of Services but not allocated to specific services		2,486	2,803
(17,978)	Net Income for HRA Services			(26,836)
	HRA Share of the operating income & expenditure included in the Comprehensive Income & Expenditure Statement			
(944)	Gain on disposal of HRA non-current assets		(402)	
14,753	Interest payable & similar charges		14,633	
(58)	Interest and investment income		(62)	
1,329	Pensions interest cost & expected return on pensions	54	1,191	
	assets		(4.000)	(4.4.000)
0	Capital grants and contributions		(1,028)	(14,332)
(2,898)	Surplus for the year on HRA Services			(12,504)

5.2 Movement on the Housing Revenue Account Statement

2019/20 £000s		2020/21 £000s
(27,154)	Balance on the HRA at the end of the previous year	(26,906)
(2,898)	Surplus for the year on the HRA Services	(12,504)
3,146 248	,	14,683 2,179
(26,906)	Balance on the HRA at the end of the year	(24,727)

5.3 Explanatory Notes to the Housing Revenue Account

47 Housing Stock

The Authority was responsible for managing 14,441 dwellings at 31 March 2021 compared with 14,556 at 31 March 2020. The net reduction of 115 properties is made up of properties sold.

The number of empty properties included in the above figures as at 31 March 2021 stands at 167 compared with 161 at 31 March 2020.

The stock is made up as follows:

1 April		31 March
2020		2021
	Low Rise Flats	
1,546	- 1 Bed	1,543
1,030	- 2 Bed	1,028
111	- 3+ Bed	110
	Medium Rise Flats	
561	- 1 Bed	561
1,139	- 2 Bed	1,132
61	- 3+ Bed	61
	Houses and Bungalows	
1,566	- 1 Bed	1,566
2,971	- 2 Bed	2,945
5,234	- 3 Bed	5,159
337	- 4+ Bed	336
14,556	Total	14,441

48 Balance Sheet Valuation

This note identifies the total net balance sheet value of land, houses and other property within the HRA (valued in accordance with government guidelines) and analyses the movement in the balance sheet value during the year.

1 April 2020 £000s		31 March 2021 £000s
652,638	Houses	652,932
2,150	Land & Buildings	2,319
4,879	Vehicles, Plant & Equipment	4,395
154	Surplus Assets	154
9	Infrastructure	9
2	Intangibles	1
561	Assets Under Construction	3,354
660,393		663,164

49 Vacant Possession

The vacant possession value of dwellings within the HRA (valued in accordance with government guidance) was as follows:

1 April 2020 £ms		31 March 2021 £ms
1,317	Vacant Possession Value of HRA Dwellings	1,317

In accordance with government guidance, council house valuations have been reduced by a regional adjustment factor in recognition of their status as social housing. This adjustment factor is currently 44% in 2020/21 (44% 2019/20).

As a consequence, the Authority recognises council dwellings at a value of £579.344m on the Balance Sheet. The value of these properties if vacant would be £1,316.691m, therefore recognising an economic cost to the government of providing council housing at less than open market rents of £737.346m.

50 Rent Arrears and Bad Debt Allowance

Overall rent arrears have increased by £0.510m during 2020/21, from £5.300m at 31 March 2020 to £5.810m at 31 March 2021. These figures include rent, service charge and water rate arrears.

Opening Rent Arrears at 1 April 2020 - consisting of: Current Tenant Arrears at 1 April 2020 Former Tenant Arrears at 1 April 2020

Closing Rent Arrears at 31 March 2021 - consisting of: Current Tenant Arrears at 31 March 2021 Former Tenant Arrears at 31 March 2021

£000s	£000s
3,162	F 200
2,138	5,300
	5,810
3,498	
2,312	

The provision for bad debt required at 31 March 2021 is £4.744m compared with £4.286m at 31 March 2020, an increase of £0.458m. Bad debts of £0.101m were written off during the year, and a contribution of £0.559m was made:

2019/20	
£000s	
3,451	Opening Provision for Bad Debt at 1 April
(185)	Bad debts written off during year
1,020	Additional contributions to bad debt provision during year
4,286	Provision for Bad Debts at 31 March

2020/21
£000s
4,286
(101)
559
4,744

51 Major Repairs Reserve

Housing self-financing regulations require that a true charge for depreciation is made to resource capital spend, albeit for the first 5 years this was based on an estimate of the MRA calculated under subsidy as a proxy. 2017/18 represented the first year when the proxy can no longer be applied, and a "true" depreciation charge has been calculated and transferred to the MRR. The main credit to the reserve is an amount equivalent to the total depreciation charges for all HRA assets. Statute allows any difference between the depreciation credit on the reserve and a specified amount deemed necessary for carrying out major repairs for the year to be transferred back to the HRA. Authorities are able to charge capital expenditure directly to the reserve and can also use it to make voluntary set aside payments to repay debt.

The movement on the HRA Major Repairs Reserve (MRR) during the year was as follows:

2019/20		2020/21
£000s		£000s
(2,231)	Balance as at 1 April	(3,832)
(12,401)	Depreciation transferred into MRR	(12,372)
10,800	Financing of HRA capital expenditure: Houses	7,102
(3,832)	Balance as at 31 March	(9,102)

52 Housing Capital Expenditure and Financing

Capital expenditure of £20.362m was incurred in the HRA during 2020/21

2019/20		2020/21
£000s		£000s
21,669	Dwellings	20,362
1,500	Revenue Expenditure Funded by Capital under Statute	0
23,169		20,362

This was financed as follows:

2019/20		2020/21
£000s		£000s
10,800	Major Repairs Reserve	7,102
10,238	Revenue Contribution	12,128
357	Usable Capital Receipts – RTB Retained	1,132
274	Use of Reserves	0
1,500	Grants	0
23,169		20,362

Total Gross Capital Receipts:

2019/20 £000s		2020/21 £000s
5,670	Dwellings	5,782
790	Land	30
6,460		5,812

53 Depreciation for HRA Assets

The charges for depreciation within the HRA for 2020/21 were as follows:

2019/20		2020/21
£000s		£000s
13,693	Dwellings	14,128
857	Vehicles, Plant & Equipment	939
44	Land & Buildings	50
3	Other	1
14,597		15,118

54 Pension Costs

In accordance with IAS19 Retirement Benefits, the Authority is required to disclose certain information concerning assets, liabilities, income and expenditure related to pension schemes for its employees. Note 9 provides further details on Pension Costs.

The amounts charged to the HRA for 2020/21 in accordance with IAS19 were as follows:

2019/20 £000s		2020/21 £000s
2,660	Allocated to Services	2,359
1,329	Interest on Net Defined Benefit Liability	1,191
(3,989)	Movement on Pension Reserve	(3,550)

55 Capital Charges

The total value of the capital charges within the Income & Expenditure Account are as follows:

2019/20		2020/21
£000s		£000s
14,597	Depreciation	15,118
2,452	Downwards Revaluations	321
7,401	Impairments	4,129
(5,277)	Revaluation Increases	(6,975)
1,500	Revenue Expenditure funded from Capital under Statute	0
20,673		12,593

56 Revenue Expenditure funded from Capital under Statute

The amount of revenue expenditure funded from capital under statute in 2020/21 is £nil (£1.500m 2019/20).

57 Interest

From 2012/13 under the requirements of the new self-financing regime for HRA, the Authority's long-term loans have been individually split between the General Fund and the HRA. The HRA is therefore charged with the actual interest costs of its long-term borrowing, plus the costs of any short-term borrowing which the HRA may undertake. The method of apportioning the HRA's share of the total interest costs incurred on its share of the debt portfolio complies with general accounting practice, and thus the amount charged to the HRA Income & Expenditure Account represents the statutory charge, totalling £9.261m for 2020/21 (£9.287m 2019/20). This figure is included in interest and other charges in the HRA Income & Expenditure Statement.

58 Capital Charges (Item 8 Debit and Credit)

The cost of capital asset charge to the HRA is prescribed via the Item 8 debit and credit calculations. Depreciation and impairment of property, plant and equipment (details shown in Note 19 of the main accounts) together with debt management expenses (£0.008m in 2020/21 and £0.023m in 2019/20) are included in the Net Cost of Services to reflect the true cost of the use of assets.

Interest payable and similar charges (£14.633m in 2020/21 and £14.753m in 2019/20) are charged after the Net Cost of Services.

£000s Total

(115,314)

(32,234)

(645) (678)

(13)

(148,883)

29,217 129,519 8,476 5,779 172,991

5.4 Collection Fund Statement for year ended 31 March 2021

The Collection Fund is a statement that reflects the statutory obligation for billing authorities to maintain a separate Collection Fund. The statement shows the transactions of the billing authority in relation to the collection from taxpayers and distribution to local authorities and Central Government of Council Tax and Business Rates.

2019/20			2020/21	
£000s	Note	£000s	£000s	
	Income	Business	Council Tax	
		Rates		
(110,501)	Council Tax 59	0	(115,314)	
0	Council Tax Benefits	0	1	
(59,226)	Business Rates Receivable 60	(32,234)	0	
(0.40)	Distribution of Collection Fund Deficit:	(0.45)		
(246)	Central Government	(645)	0	
(241)	North Tyneside Council	(678)	0	
(5)	Police and Crime Commissioner for Northumbria	(40)	0	
(5)	·	(13)	(445.040)	
(170,219)	Total Income	(33,570)	(115,313)	
	Expenditure			
	Precepts, Demands & Shares: 61			
14,467		29,217	0	
137,187		28,633	100,886	
8,084	·	0	8,476	
5,534	Tyne & Wear Fire & Rescue Authority	584	5,195	
165,272		58,434	114,557	
,	<u>Distribution of Collection Fund Surplus:</u> 62		,	
1,365	North Tyneside Council	0	636	
99	Police and Crime Commissioner for Northumbria	0	54	
72	Tyne & Wear Fire & Rescue Authority	0	33	
1,536		0	723	

2019/20 £000s		Note
	Charges to the Collection Fund:	63
558	Increase/(decrease) in Provision for Appeals	
3,385	Increase/(decrease) in Impairment Allowance	
233	Cost of Collection	
119	Disregarded Amounts	
299	Transitional Protection Payment	
4,594		
171,402	Total Expenditure	
1,183	Deficit for the year	
(531)	Deficit/(Surplus) as at 1 April	
652	Deficit/(Surplus) as at 31 March	64

2020/21				
£000s	£000s	£000s		
2,282	0	2,282		
864	1,980	2,844		
231	0	231		
93	0	93		
297	0	297		
3,767	1,980	5,747		
62,201	117,260	179,461		
28,631	1,947	30,578		
2,010	(1,358)	652		
30,641	589	31,230		

5.5 Explanatory Notes to the Collection Fund

General

This statement represents the transactions of the Collection Fund, which is a statutory fund separate from the General Fund of the Authority. The Collection Fund accounts independently for income relating to Council Tax and Business Rates on behalf of those bodies (including the Authority's own General Fund) for whom the income has been raised. The costs of administering collection are accounted for in the General Fund. Collection Fund balances are consolidated into the Authority's Consolidated Balance Sheet.

59 Council Tax

Under the Local Government Finance Act 1992, Council Tax replaced Community Charge as the local tax directly supporting local authority expenditure and was introduced on 1 April 1993.

Council Tax income derives from charges raised according to the value of residential properties, which have been classified into eight valuation bands estimating 1 April 1991 values for this specific purpose. Individual charges are calculated by estimating the amount of income required to be taken from the Collection Fund by the Authority, the Police and Crime Commissioner for Northumbria and the Tyne & Wear Fire & Rescue Authority for the forthcoming year, and dividing this by the Council Tax base, (the total number of properties in each band adjusted by a proportion to convert the number to a Band D equivalent and adjusted for discounts: (61,870 2020/21) (60,179 2019/20).

This basic amount of Council Tax for Band D property (£1,851.59 2020/21) (£1,784.71 2019/20) is multiplied by the proportion specified for the particular band to give an individual amount due.

The table below shows the Band D equivalent and Council Tax base for 2020/21.

Tax Base Calculation Add Payments in Lieu 2020/21 Council Tax Base

Band D Equivalents	Collection Rate	Council Tax Base
62,761	98.50%	61,820
		50
		61,870

Council Tax Base Calculation

	BAND A Entitled to Disabled Relief Reduction	BAND A Value Range up to £40,000 (see Note 1)	BAND B Value Range £40,001 to £52,000	BAND C Value Range £52,001 to £68,000	BAND D Value Range £68,001 to £88,000	BAND E Value Range £88,001 to £120,000	BAND F Value Range £120,001 to £160,000	BAND G Value Range £160,001 to £320,000	BAND H Value range over £320,000	TOTAL
Properties as per List 30/11/19 Demolished	0	50,328	15,768	19,446	8,004	4,096	1,365	362	38	99,407
Dwellings Assumed Growth on	0	(1)	0	0	0	0	0	0	0	(1)
New Build Properties Disabled Relief Exempt Dwellings or	0 165	38 (84)	97 30	120 (61)	141 (22)	128 (14)	56 (4)	6 11	0 (21)	586 0
100% discount. Impact of Council	0	(922)	(221)	(319)	(72)	(32)	(14)	(6)	(4)	(1,590)
Tax Support Scheme	(52)	(10,097)	(1,152)	(656)	(119)	(33)	(5)	(1)	0	(12,115)
	113	39,262	14,522	18,530	7,932	4,145	1,398	372	13	86,287
Less: Discounts at 25% Add: Council Tax Premium Charge (100%) Add: Council Tax	(15) 0	(6,290) 136	(1,510) 25	(1,317)	(410) 20	(155) 10	(50)	(23)	(2)	(9,772) 229
Premium Charge (200%)	0	148	40	22	10	8	2	2	0	232
,	98	33,256	13,077	17,267	7,552	4,008	1,352	354	12	76,976
Proportion of Band D Equivalent	5/9	6/9	7/9	8/9	9/9	11/9	13/9	15/9	18/9	
Band D Equivalents	54	22,171	10,171	15,348	7,552	4,898	1,953	590	24	62,761
Total Number of 25% Discounts Total Number of 50%	56	25,129	6,029	5,246	1,634	613	188	51	3	38,949
Discounts	2	16	6	11	4	4	5	21	3	72

60 Business Rates

The NDR multipliers (the rate in the £) are set annually by Central Government. For 2020/21, the standard rates multiplier was set at 51.2 pence in the £ and the small business multiplier was set at 49.9 pence in the £.

From 1 April 2013 there has been a fundamental change to the system of Local Government Finance with the introduction of the Business Rates Retention Scheme. This system allows Authorities to retain a proportion of business rates revenues, as well as growth generated in their area. In the case of North Tyneside Council, the retained share (local share) of business rates income is 49%. Of the remainder, 50% is distributed to Central Government and 1% to the Tyne and Wear Fire and Rescue Authority.

At the outset of the Business Rates Retention Scheme the government undertook calculations to ensure that Councils with greater needs than their business rates income would receive a 'top up' payment and Councils with more business rates than their current spending will make a 'tariff' payment to Central Government. In the case of North Tyneside Council, the 'top up' payment for 2020/21 is £20.505m (2019/20 £17.419m). In addition, the Business Rates Retention system offers an element of protection through 'Safety Net' payments. North Tyneside Council would be entitled to a safety net payment if its business rates income in any year fell below 92.5% of its baseline amount.

The Authority's non-domestic rateable value at 31 March 2021 was £150,261,219 (£149,687,000 at 31 March 2020).

61 Precepts, Demands and Shares

In relation to the changes introduced as part of the Business Rates Retention Scheme and described previously, the amount estimated before the start of the 2020/21 financial year for business rates are set out here. Of these totals, the North Tyneside Council share was 74%, the Government share was 25% and the amount in respect of the Tyne & Wear Fire and Rescue Authority was 1%.

In relation to Council Tax, the following authorities made significant demands and precepts on the Collection Fund:

2019/20 £000s		2020/21 £000s
94,364	North Tyneside Council Demand	100,886
8,084	Police and Crime Commissioner for Northumbria Precept	8,476
4,955	Tyne & Wear Fire & Rescue Authority Precept	5,195
107,403		114,557

62 Distribution of Collection Fund Surplus

Under Collection Fund legislation, North Tyneside Council has a statutory requirement to produce an estimated surplus or deficit for the following financial year. For 2020/21, the estimated surpluses were as follows:

2019/20		2020/21
£000s		£000s
	North Tyneside Council	636
99	Police and Crime Commissioner for Northumbria Precept	54
	for Northumbria Precept	
72	Tyne & Wear Fire & Rescue	33
	Authority Precept	
1,536	-	723

63 Charges to the Collection Fund

As part of the charges to the Collection Fund, North Tyneside Council is required to show amounts written off as uncollectable, which for 2020/21 are £0.275m (£0.558m 2019/20) for Council Tax and (£0.010m) for NDR (£0.494m 2019/20).

In addition, bad debt provisions are re-calculated on an annual basis, and for 2020/21 the Council Tax bad debt provision has been increased by £1.705m (£1.889m 2019/20) and the NDR bad debt provision increased by £0.874m (increase of £0.417m 2019/20).

As shown in the statements, the total charge to the Collection Fund relating to Council Tax is £1.980m and the total charge relating to Business Rates is £0.864m.

The other significant item here is the provision for the NDR appeals as part of the Business Rates System £2.282m in 2020/21 (£3.357m 2019/20).

64 Collection Fund Surplus

The allocation of the Business Rates Collection Fund Surplus and the Council Tax Collection Fund Surplus are as follows:

North Tyneside Council
Central Government
Police and Crime Commissioner for
Northumbria Precept
Tyne & Wear Fire & Rescue
Authority Precept

	Rates (Surplus)/ Deficit £000s	Tax (Surplus)/ Deficit £000s
•	15,182 15,152 0	519 0 44
	307	26
	30,641	589

Duciness Council

6.0 Glossary of Terms

Α

Accounting period: the period of time covered by the accounts, normally twelve months commencing on 1 April. The end of the accounting period i.e. 31 March is the balance sheet date.

Accounting policies: are the specific principles, bases, conventions, rules and practices applied in preparing and presenting these accounts.

Accruals basis: the method of including amounts in accounts to cover income or expenditure attributable to an accounting period but for which payment has not been received or made by the end of the accounting period. This is based on the concept that income and expenditure are recognised as they are earned or incurred, not as money is received or paid.

Actuarial Gains and Losses: for a defined benefit pension scheme, the changes in actuarial deficits or surpluses that arise because:

- events have not coincided with the actuarial assumptions made for the last valuation or:
- the actuarial assumptions have changed.

Amortised: reducing the value of a balance in an accounting period. The reduction in value is transferred from the balance sheet to the Comprehensive Income and Expenditure Statement.

Amortised Cost: is the amount at which an asset or liability is measured (usually at cost) plus or minus accumulated interest.

Appropriations: transferring of an amount between specific reserves in the Comprehensive Income and Expenditure Statement.

Asset: something of value which is measurable in monetary terms.

Assets Held for Sale: these are assets previously used in the provision of services by the Council which are now available for immediate sale. The assets are being actively marketed and a sale is probable.

Authorised Limit: this is the limit beyond which borrowing is prohibited.

Authority: this is the corporate body of North Tyneside Council.

Available for Sale financial assets: financial instruments that either do not have fixed or determinable payments or whose prices are quoted on an active market.

В

Bad (and doubtful) debts: debts which may be uneconomic to collect or unenforceable in law.

Balances: the reserves of the Authority, both revenue and capital, which represent the accumulated surplus of income over expenditure on any of the funds.

Balance Sheet: a statement of the recorded assets, liabilities and other balances at the end of an accounting period.

Billing authority: a local authority empowered to collect Business Rates and Council Tax i.e. metropolitan authorities,

unitary authorities, London Boroughs, district authorities and the City of London. North Tyneside Council is a billing authority.

Business Rates (also known as Non-Domestic Rates (NDR)): a tax levied on business properties and is a means by which local businesses or organisations contribute to the cost of local authority services. The levy on businesses being based on a notional rate in the pound set by the government multiplied by the rateable value of the premises occupied. This multiplier is set annually by central government and comprises of a standard rates multiplier and a small business multiplier. The Authority can now keep half of this revenue to invest in local services.

Budget: a statement of the Authority's expected level of service expressed as an amount of spending over a set period, usually one year.

C

Capital Adjustment Account: provides a balancing mechanism between the different rates at which assets are depreciated under The Code and are financed through the capital controls systems.

Capital Charges: charges to services for the use of assets. They comprise depreciation, based on the current value of the assets used in the provision of services.

Capital expenditure: expenditure on the acquisition or enhancement of non-current assets. Capital expenditure can be incurred in some instances (where no asset is created) if Secretary of State permission is granted (e.g. equal pay, redundancy costs or where grants are made to other organisations for capital projects).

Capital Financing Requirement: the capital financing requirement is one of the indicators that must be produced as part of the CIPFA Prudential Code. This measures the Authority's underlying need to borrow for a capital purpose. In order to ensure that over the medium term net borrowing will only be for a capital purpose, the Authority should ensure that net external borrowing does not, except in the short term, exceed the total of capital financing requirement in the preceding year plus the estimates of any additional capital financing requirement for the current and the next two financial years.

Capital receipts: the proceeds from the sale of a fixed asset, or the repayment of some grants or loans made by the Authority.

Capitalised: transferred from revenue to capital.

Carrying Amount: the Balance Sheet value recorded of either an asset or a liability.

Cash and cash equivalents: this comprises cash in hand, cash overdrawn and short-term investments which are readily convertible into known amounts of cash.

Cashflow: movement in cash and cash equivalents by the Authority in the accounting period.

CIPFA: The Chartered Institute of Public Finance and Accountancy.

CIPFA/LASAAC Code of Practice on Local Authority Accounting (The Code): the code of practice applicable to preparing the accounts.

Collection Fund: this account reflects the statutory requirement contained in section 89 of the Local Government

Finance Act 1988 (as amended by the Local Government Finance Act 1992) for billing authorities to establish and maintain a separate fund for the collection and distribution of amounts due in respect of council tax and non-domestic rates (NDR).

Community assets: assets that the Authority intends to hold in perpetuity have no determinable finite useful life and in addition may have restrictions on their disposal. Examples of community assets are playing fields and parks.

Component: is a significant part of an asset (such as a roof or major item of plant or equipment), which has to be separately identified for the purposes of accounting and asset management.

Comprehensive Income & Expenditure Statement: the account, that sets out the Authority's income and expenditure for the year for non-capital spending. It is sometimes referred to as the Revenue Account.

Consistency: the concept that the accounting treatment of like items within an accounting period and from one period to the next should be the same.

Consolidated: added together with adjustments to avoid double counting of income, expenditure, or to avoid exaggeration, e.g. debtors, creditors as a result of trading between services within the Authority which are reported on as a whole in the section on consolidated financial accounts.

Consumer Price Index (CPI): the index has been designed as a macro-economic measure of consumer price inflation. The official measure is calculated each month by taking a sample of goods and services that a typical household might buy including food, heating, household goods and travel costs.

Contingent asset: a contingent asset is a possible asset arising from past events whose existence will be confirmed only by the occurrence of one or more uncertain future events not wholly within the Authority's control.

Contingent liabilities: arises where an event has taken place that gives the Authority a possible obligation whose existence will only be confirmed by the occurrence or otherwise of uncertain future events not wholly within the control of the Authority.

Contingencies: sums set aside as a provision for liabilities which may arise in the future, but which cannot be determined in advance.

Council (or Full Council): the formal meeting of all Members of North Tyneside Council.

Council Tax: the main source of local taxation for local authorities. It is a banded property tax (using 1 April 1991 property values) which is levied on households within its area by the billing authority and is set annually for the properties in its area. Council Tax income is paid into the billing authority's Collection Fund for distribution to precepting authorities and for use by the billing authority's own General Fund.

Creditors: amounts owed by the Authority for work done, goods received, or services rendered to the Authority during the accounting period, but for which payment has not been made by the Balance Sheet date.

Current assets: which will be consumed or cease to have value within the next accounting period, e.g. inventories and debtors.

Current liabilities: amounts that the Authority owes to other bodies and due for payment within 12 months.

Current Service Cost (Pensions): the increase in the present value of a defined benefit scheme's liabilities expected to rise from employee service in the current period.

Curtailment: for a defined benefit pension scheme this is an event that reduces the expected years of future service of present employees or reduces for a number of employees the accrual of defined benefits for some or all of their future service, examples being termination of employees service through redundancy or amendment of the terms affecting future benefits.

D

Debtors: amounts due to the Authority which relate to the accounting period and have not been received by the Balance Sheet date.

Deferred Credits including deferred capital receipts: amounts derived from the asset sales which will be received in instalments over a period of a year (e.g. mortgages on the sale of Council houses).

Deferred Liabilities: these are liabilities which are payable beyond the next year at some point in the future or paid off by an annual sum over a period of time, e.g. deferred purchase arrangements.

Defined Benefit Scheme: a defined contribution scheme is a pension or other retirement benefit scheme into which an employer pays regular contributions fixed as an amount or a percentage of pay and will have no legal or constructive obligation to pay further contributions if the scheme does not have sufficient assets to pay all the employees benefits relating to employee service in the current or prior periods. A defined benefit scheme is a pension or

retirement benefit scheme other than a defined contribution scheme.

Depreciation: the reduction in value of an asset due to age, wear and tear, deterioration or obsolescence.

Derecognition: financial assets and liabilities will need to be removed from the Balance Sheet once performance under the contract is complete or the contract is terminated.

Ε

Earmarked reserves: these reserves represent the monies set aside that can only be used for a specific usage or purpose (see Reserves definition for more information).

Emoluments: all sums paid to or receivable by an employee and sums due by way of expenses or allowances (as far as those sums are chargeable to UK income tax) and the monetary value of any other benefits received other than in cash. Pension contributions payable by either employer or employee are excluded.

Enterprise Zones: specific areas where a combination of financial incentives and reduced planning restrictions apply.

Equity instrument: a contract that evidences a residual interest in the assets of an entity after deducting all of its liabilities.

Estimation Techniques: methods adopted by the Authority to arrive at estimated monetary amounts, corresponding to the measurement bases selected, for assets, liabilities, gains, losses and changes to reserves.

Events after the Balance Sheet Date: events after the Balance Sheet date are those events, favourable and unfavourable, that occur between the Balance Sheet date and the date when the Statement of Accounts are authorised for issue.

Exceptional items: are ones that are material in terms of the Authority's overall expenditure for example impairments and changes in accounting regulations.

Expenditure: costs incurred by the Authority for goods received, services rendered or other value consumables during the accounting period, irrespective of whether any movement of cash has taken place.

External Audit: the independent examination of the activities and accounts of Local Authorities to ensure the accounts have been prepared in accordance with legislative requirements and proper practices and to ensure the Authority has made proper arrangements to secure value for money in its use of resources.

Extraordinary items: these are very rare. They are material items with a high degree of abnormality that arise outside the normal activities of the Authority and are not expected to recur.

F

Fair Value: fair value is the price that would be received to sell an asset or paid to transfer a liability in an orderly transaction between market participants at the measurement date. The fair value measurement assumes that the transaction to sell the asset or transfer the liability takes place either:

- in the principal market for the asset or liability; or
- in the absence of a principal market, in the most advantageous market for the asset or liability.

Finance Lease: a lease that transfers substantially all the risk and rewards of ownership of a fixed asset to the body leasing the asset (see Leasing definition for more information).

Financial Asset: a right to future economic benefits controlled by the Authority that is represented by: cash, an equity instrument of another entity, a contractual right to receive cash or another financial asset from another entity.

Financial Instruments: contracts that give rise to a financial asset of one entity and a financial liability of another entity.

Financial Liability: an obligation to transfer economic benefits controlled by the Authority that is represented by: a contractual obligation to deliver cash (or another financial asset) to another entity, or a contractual obligation to exchange financial assets/liabilities with another entity.

G

General Fund: the main revenue account of the Authority, which brings together all income and expenditure other than recorded in the Housing Revenue Account and the Collection Fund.

General Reserves and Balances: monies held by the Council to deal with unforeseen events that might arise. The Council must maintain a prudent level of such balances.

Government grants: grants made by the Government towards either revenue or capital expenditure to support the cost of the provision of local authority services. These grants may be specifically towards the cost of particular schemes or to support the general revenue spending of the Authority.

Н

Heritage Assets these are assets, previously classified as community assets, which are intended to be preserved in trust for future generations because of their cultural, environmental of historical associations.

Historical cost: the actual cost of assets, goods or services, at the time of their acquisition.

Housing Benefits: a system of financial assistance to individuals towards certain housing costs administered by local authorities and subsidised by central government.

Housing Revenue Account: a separate account that includes all income and expenditure arising from the provision of Council housing by the Authority.

ı

Impairment: a reduction in the value of a fixed asset, measured by specific means, below its stated carrying amount in the Balance Sheet.

Income: amounts which the Authority receives or expects to receive from any source, including rents, fees, charges, sales and grants.

Infrastructure Assets: assets such as highways, bridges, street lights and footpaths.

Intangible Asset: identifiable non-monetary asset without physical substance e.g. computer licences.

Interest Cost (pensions): for a defined benefit scheme, the expected increase during the period in the present value of the

scheme liabilities because the benefits are one period closer to settlement.

International Accounting Standards (IAS): international accounting standards issued by the International Accounting Standards Board. They are authoritative statements of how particular types of transactions and other events should be reflected in financial statements.

Inventories: raw materials and consumable items which the Authority has procured to use on a continuing basis and have not been used by the end of the accounting period.

Investment Property: interests in land and/or buildings in respect of which construction work and development have been completed and which are held for their investment potential rather than for operational purposes, any rental income being negotiated at arm's length.

Investments: items such as company shares, other securities and money deposited with financial institutions (other than bank current accounts).

Item 8 Debit and Credit Calculation: this refers to Item 8 of Part I and Item 8 of Part II of Schedule 4 to, the Local Government and Housing Act 1989 in respect of provisions for the treatment of impairment and depreciation in housing revenue accounts of local authorities in England from 1 April 2017.

L

Leasing: a method of acquiring the use of an asset by paying a rental for a specified period of time, rather than purchasing it outright. The two methods are:

- Operating Leases may generally be described as those which do not provide for the property in the asset to transfer to the Authority, only the rental will be taken into account by the lessee; or
- Finance Leases are leases that transfer substantially all of the risks and rewards of ownership of the asset to the lessee. The asset is recorded on the lessee's balance sheet.

Lender Option Borrower Option Loans (LOBO):

borrowing whereby the lender can opt to increase the interest rate payable at the end of the initial period. If the lender opts to increase the interest rate payable, then the borrower can either agree to this increase and continue to repay the loan up to the maturity date or can reject the new terms and repay the loan in full (without penalty).

Levies: similar to precepts, these sums are paid to other bodies. However, these amounts are not collected through Council Tax as with precepting bodies; they are items of expenditure on the face of the Comprehensive Income and Expenditure Statement. The bodies that charge a levy on the Authority are the North East Combined Authority (transport levy), the Environment Agency and the Tyne Port Health Authority and Northumberland Inshore Fisheries and Conservation Authority.

Liabilities: amounts due to individuals or organisations, which will have to be paid at some time in the future.

Long Term Assets: assets which have value to the Authority for more than one year, e.g. land, buildings, equipment (also known as non-current assets).

М

Material: the concept that any omission from or inaccuracy in the statements of account should not be large enough to affect the understanding of those statements by a reader.

Minimum Revenue Provision (MRP): is the minimum amount which must be charged to an authority's revenue account each year and set aside as a provision for credit liabilities (repayment of debt), as required by the Local Government Act 1989.

Ν

National Multiplier: the figure used to calculate a non-domestic rates bill from the rateable value.

Non-Domestic Rates (NDR) (also known as Business

Rates): a tax levied on business properties and is a means by which local businesses or organisations contribute to the cost of local authority services. The levy on businesses being based on a notional rate in the pound set by the government multiplied by the rateable value of the premises occupied. This multiplier is set annually by central government and comprises of a standard rates multiplier and a small business multiplier. The Authority can now keep half of this revenue to invest in local services.

Net Book Value: the amount at which fixed assets are included in the balance sheet, i.e. their historical cost or current value less the cumulative amounts provided by depreciation.

Net Realisable Value: the open market value of the asset in its existing use (or open market value in the case of investment Property), less the expenses to be incurred in realising the asset.

Non-Current Asset: assets which have value to the Authority for more than one year e.g. land, buildings, equipment (also known as Long Term Assets).

0

Operational Boundary: this reflects the maximum anticipated level of external debt consistent with budgets and forecast cash flows.

Operating Lease: a type of lease where the ownership of the asset remains with the lessor, and rental payments are recorded against services in the Comprehensive Income & Expenditure Statement (see Leasing definition for more information).

Ρ

Pooled Funds: established to support partnership working. A pooled fund will receive funds from a variety of sources and will be administrated by the host partner.

Precept: the charge determined by precepting authorities on billing authorities. It requires the billing authority to collect income from Council taxpayers on their behalf. In the case of North Tyneside Council, the precepting authorities are the Police and Crime Commissioner for Northumbria and the Tyne and Wear Fire and Rescue Authority.

Prior Year Adjustments: material adjustments to the accounts of earlier years arising from changes in accounting policies or from the correction of prior year errors. A prior year error may include the effect of mathematical mistakes, mistakes in

applying accounting policies, oversights or misinterpretations of fact, and fraud. They do not include normal recurring corrections or adjustments of accounting estimates made in prior years.

Provisions: amounts set aside in the accounts for liabilities or losses which are certain or very likely to occur but where there is uncertainty as to the amounts involved or the dates on which they will arise.

Private Finance Initiative (PFI): public authority/private sector partnerships designed to procure new major capital investment resources for local authorities.

Property, Plant and Equipment (PPE): Property, Plant and Equipment covers all assets with physical substance (tangible assets) that are held for use in the production or supply of goods and services, for rental to others, or for administrative purposes, and expected to be used during more than one period.

Prudential Code: The current system on financial controls for capital financing introduced on 1 April 2004 that local authorities are required to operate by.

Prudence: this accounting concept requires that revenue is not anticipated until realisation can be assessed with reasonable certainty. Provision is made for all known liabilities whether the amount is certain or can only be estimated in the light of the information available.

Public Works Loan Board (PWLB): a central Government agency which lends money to local authorities at lower rates than those generally available from the private sector. Local authorities are able to borrow for their requirements to finance capital expenditure from this source.

R

Related Parties: individuals, or bodies, who have the potential to influence or control the Council or to be influenced or controlled by the Council

Remeasurement of the net defined benefit liability: comprises of

- a) actuarial gains and losses,
- the return on plan assets, excluding amounts included in net interest on the net defined benefit liability (asset), and
- any change in the effect of the asset ceiling, excluding amounts included in net interest on the net defined benefit liability (asset).

Remuneration: defined as sums paid to or receivable by an employee and sums due by way of expenses allowances (as far as those sums are chargeable to UK income tax) and the money value of any other benefits received other than in cash. Pension contributions payable by the employer are excluded.

Replacement Cost: cost of replacement of the asset at the balance sheet date.

Reserves: amounts set aside in the accounts to meet expenditure which the Authority may decide to incur in future period, but not allocated to specific liabilities which are certain or very likely to occur. Earmarked reserves are allocated to a specific purpose or area of spending. Unallocated reserves are often described as balances, and usually arise as unplanned surpluses of income over expenditure.

Retail Price Index (RPI): measurement of the monthly change in the average level of prices at the retail level weighted by the average expenditure pattern of the average person.

Revaluation Reserve: records unrealised revaluation gains arising (since 1 April 2007) from holding property, plant & equipment. This reserve is matched by fixed assets within the Balance sheet; therefore, they are not resources available to the Authority.

Revenue Contributions: method of financing capital expenditure directly from revenue.

Revenue Expenditure Funded from Capital under Statute: expenditure classified as capital for funding purposes but does not result in the creation of an asset (previously called deferred charges).

Revenue Support Grant: a central Government grant paid to each local authority to help to finance its general expenditure, as opposed to specific grants.

Ring-fenced: this refers to the statutory requirement that certain accounts such as the Collection Fund and Housing Revenue Account must be maintained separately from the General Fund.

S

Section 151 Officer: the Council officer designated under Section 151 of the Local Government Act 1972 to take overall responsibility for the financial administration of the Council.

Service Concession: an arrangement whereby the Authority contracts with a private operator to develop (or upgrade), operate

and maintain infrastructure assets (in this case Schools and Street Lighting). The Authority controls or regulates what services the operator must provide using the assets, to whom, and at what price, and also controls any significant residual interest in the assets at the end of the contract.

Strain on the Fund: An early payment of retirement benefits for members aged 55 or over and under 65 generates a 'Strain on the Fund' cost. This results in the Authority reimbursing the Tyne & Wear Pension Fund for the loss of employer and employee contributions and investment income which results from the employee retiring early.

T

Treasury Management: this is the process by which the Authority controls its cash flow and its borrowing and lending activities.

Treasury Management Strategy (TMS): a strategy prepared with regard to legislative and CIPFA requirements setting out the framework for treasury management activity for the Council.

U

Unuseable Reserves: reserves earmarked for specific accounting treatments which are not available to fund general expenditure (see Reserves definition for more information).

Useable Reserves: reserves that can be applied to fund expenditure or reduce local taxation (see Reserves definition for more information).